

New York City Campaign Finance Board

40 Rector Street, 7th Floor, New York, NY 10006 tel. 212.306.7100 fax 212.306.7143 www.cfb.nyc.ny.us info@cfb.nyc.ny.us

An Election Transformed The New York City Campaign Finance Board 2001 Post Election Report

Welcome to the New York City Campaign Finance Board (CFB) 2001 Post Election Report Appendices on Compact Disc. The Portable Document Format (.PDF) files on this CD are readable by any computer with Adobe's free Acrobat Reader software installed. *

The .PDF files linked below contain disclosure information in a tabular format that may be viewed, searched, and/or printed at your convenience. Click on the link below for detailed explanations of the data contained in each appendix.

NYC CFB PER 2001 Appendices – Notes

Click on any of the following links to open the corresponding appendix file in an *Acrobat Reader* window. When you are finished viewing, searching, or printing the file, click on the "Return to Main Menu" link at the top of each page to return to this list.

Appendix A – Campaign Finance Program Participants in the 2001 Elections
 Appendix B – Totals for Candidates Appearing on the Primary Election Ballot
 Appendix D – Contributions and Other Receipts (participants only)

Appendix D – Contributions and Other Receipts (participants only)

Appendix E – Contributions by Type of Contributor (participants only)

Appendix F – Loans (participants only)

Appendix G – Candidate Payments Summary (participants only)


Appendix H – Candidates' Financial Summary (participants only)

If you are on an IBM-compatible PC (i.e., running Windows 95, 98, ME, 2000, or XP), an option to install a copy of Acrobat Reader was included in the setup program that ran when you first inserted this CD.

If you do not already have *Acrobat Reader* or did not install it during the set-up of this CD, you must download a copy from the Adobe Website (http://www.adobe.com) or exit this file, eject the CD, reinsert the CD, and follow the instructions to install *Acrobat Reader*.

If you are working from a Macintosh or other unsupported platform and the installation program on this CD does not work, you must visit the Adobe Website (http://www.adobe.com) and follow instructions to download a copy of Acrobat Reader compatible with your system.

^{*} These files cannot be read without *Acrobat Reader* – a free software compatible with almost every platform and operating system available. Hard copies can be ordered at the above address.



APPENDIX A CAMPAIGN FINANCE PROGRAM PARTICIPANTS IN THE 2001 ELECTIONS

Mayor	Borough President	City Council
Badillo, Herman *	Gadson, Jeanette *	Bentley, Marvin
Cohen, Mitchel	Gresser, Carol *	Bernace, Victor *
Ferrer, Fernando *	Law, Ronald *	Bilal, Aziz *
Fulani, Lenora	Leffler, Sheldon *	Blake, James *
Golding, Kenneth *	Maio, Danniel *	Bloodsaw, Daryl *
Green, Mark *	Markowitz, Marty *	Bouchard, Michelle *
Gronowicz, Anthony	Marshall, Helen *	Brewer, Gale *
Hevesi, Alan *	Molinaro, James *	Brook Krasny, Alec *
Hewes, Henry	Nunes-Ueno, Paulo *	Brooks, Curtis *
Iwachiw, Walter	O'Donovan, Jerome *	Brown, Everly *
Kramer, Kenny *	Stabile, Alfonso *	Brown, Michael *
Leighton, Thomas *	Straniere, Robert *	Cammarata, Joseph *
McMillan, Jimmy	Walker, John *	Carroll, John *
Ruano Melendez, Eric	Warden, Lawrence	Castellanos, Francesca
Spitz, George *	Williams-Pereira, Dorothy *	Castro, Frank
Vallone, Peter *	Zambrana, Haydee	Cermeli, Robert *
Willebrand, Julia *	City Council	Chan, Louisa *
Public Advocate	Aboulafia, Sandy *	Cheliotes, Arthur *
Colon, Willie *	Adams, Jackie *	Chen, Ethel *
DiBrienza, Stephen *	Addabbo, Joseph *	Chin, Margaret *
Flaxman, Sheila *	Alamo, Agustin *	Chin, Rockwell *
Freed, Kathryn *	Alexis, Anthony	Chou, Evergreen *
Gotbaum, Betsy *	Alfattah, Ina	Ciafone, John *
Murawski, Bill	Allen, William *	Clarke, Amanda *
Siegel, Norman *	Alleyne, Alithia *	Clarke, Yvette *
Srdanovic, Anton	Alonso, Miguel *	Cohn, Steven *
Stringer, Scott *	Andrews, Jr., Anthony *	Comrie, Leroy *
Zumbluskas, Michael	Arache, Ramon	Conley, Jr., Joseph *
Comptroller	Ariola, JoAnn *	Cook, Kenneth *
Berman, Herbert *	Atwood King, Elizabeth *	Cooper-Gregory, Helen *
Thompson, Jr., William *	Avella, Tony *	Crowley, Elizabeth *
Borough President	Bader, Paul *	Curran, Robert *
Carrion, Jr., Adolfo *		
Eisland, June *	Baez, Maria *	Curry, Anthony *
Espada, Jr., Pedro *	Baez, Maria * Baldwin-Ferguson, Imogene	Curry, Anthony * Daly, Elizabeth
Fields, C Virginia * +	Baldwin-Ferguson, Imogene	Daly, Elizabeth
Fields, C Virginia * + Fields, Jessie *	Baldwin-Ferguson, Imogene Banks, Steven *	Daly, Elizabeth Davis, Alfreida

⁺ Incumbent

^{*} Indicates participant was on ballot




APPENDIX A CAMPAIGN FINANCE PROGRAM PARTICIPANTS IN THE 2001 ELECTIONS

City Council	City Council	City Council
Del Villar, Angel *	Gioia, Eric *	Jones, Barbara
DeMarco Jr., Alexander *	Golden, Martin * +	Jorge, Chris *
Detiege-Cormier, Roy-Pierre	Golub, Jay *	Joyce, Adrian
Diamondstone, Kenneth *	Gonzalez-Jarrin, Aida *	Kann, Gerald *
Diaz, Luis	Gotlieb, Brian	Katz, Melinda *
Dilan, Erik *	Gottlieb, Jeff	Kaufman, Jordan *
Dominguez, Urpiano Rafael	Graziano, Paul *	Kearney, Michael *
Dotson, Heyward *	Greco, Jr., Rudolph *	Kinard, Stanley *
Doukas, Peter *	Greenwood, Doreen *	Kirkland, Dwayne
Doyle, Joseph	Grodenchik, Barry *	Koppell, G Oliver *
Duggal, Harjinder	Gutnik, Oleg *	Lanza, Andrew *
Eagan, Ann *	Haber, Jason *	Larson, Carl
Espada, Pedro * +	Hammerman, Craig *	Lasher, Susan *
Evans, Jeanette *	Heaphy, Joe	Lepore, Louis
Fabozzi, Albert	Hernandez, Louis *	Lesczynski, James *
Fadairo, Sikiru	Herz, David *	Levine, Mark *
Faison, Barbara *	Hikind, Libby *	Levy, Abraham *
Falcon-Lopez, Miriam *	Hochhauser, Joseph *	Lewis, Anna *
Farrakhan, Abdur Rahman	Hodge, Allen	Lewis, Edward *
Farrell, Matthew *	Howell, Carol *	Lewis, Prince *
Fasolino, Neil	Hoylman, Brad *	Lewis, S. Terry
Felder, Simcha *	Hughes, Michael *	Liu, John *
Ferraro, Arnaldo	Hui, Kwong *	Lizardo, Roberto *
Fiala, Stephen	Hunter, Robert *	Lobo, Rene *
Fidler, Lewis *	Hylton, Christian *	Lopez, Margarita * +
Fintz, Alan	lannece, Jerry *	Love, Sandra
Flores-Vazquez, Martha *	Imprescia, Richard *	Luciano, Felipe *
Foley, Ronald *	Jackson, Gregory *	Lutz, Alex
Foster, Helen *	Jackson, Robert *	Macron, John
France Daniels, Mary	James, Letitia *	Mandell, Linda
Franek, Robert	Jannaccio, Richard *	Marchant, Garth *
Frank, John *	Jefferson, Charlotte *	Marcial, Edwin
Fratta, John *	Jeffries-El, Joseph *	Martin, Yolanda *
Fullard, Henrietta *	Jenkins, Cynthia *	Martinez, George *
Gallagher, Dennis *	Jenkins, Patrick *	Martinez, Israel
Gangemi, Ursula *	Jennings, Jr., Allan *	Martinez, Juan *
Gennaro, James *	Jimenez, Daniel	Martinez, Miguel *
Gerson, Alan *	Jodha, Rameshwar *	Mascitti, Michael *

⁺ Incumbent

^{*} Indicates participant was on ballot



APPENDIX A CAMPAIGN FINANCE PROGRAM PARTICIPANTS IN THE 2001 ELECTIONS

City Council	City Council	City Council
Mateo, Heriberto *	Recchia, Domenic *	Sica, Philip *
Mattera, Gloria *	Reed, Philip * +	Simon, Lew *
May, Jr., Abraham	Reich, David *	Simons, Earl
McCleary, Michelle *	Reiss, David *	Singer, Pat *
McKay, Ed *	Reyna, Diana *	Singh, Inderjit *
McMahon, Michael *	Rivera, Jesse	Smith, Larry *
Mendolia, Victor	Rivera, Joel * +	Smith-Boyd, Barbara
Michaels, Joel	Roberts, Edward *	Snyder, Gary *
Miller, David	Rodriguez, Angel * +	Spalter, Laura *
Miller, Robert *	Rodriguez, Elizabeth *	Spencer, Tony *
Miranda, Anthony *	Rodriguez, Ydanis *	Spirgel, Samuel *
Monserrate, Hiram *	Romero, Michelle *	Stavitsky, Inna *
Montano, Armando *	Rose, Deborah *	Stewart, Kendall *
Moran, Janey *	Rosero, Luis *	Sulker, Myrna
Morgan, Ishmael *	Rufen-Blanchette, Raymond	Taitt, Samuel *
Morillo, Pedro *	Ruiz, Jr., Israel *	Taliaferro, Phyllis *
Morisete-Romero, Victor *	Rupnarain, Trevor *	Taveras, Germania *
Moskowitz, Eva * +	Saffran, Dennis *	Thakral, Jairam *
Nelson, Michael * +	Sanchez, Cynthia *	Thomas, Carl
Norman, Edward *	Sanders, Jr., James *	Tiraco, Joseph *
Norman, Michael	Sansivieri, Linda *	Titus, Michele
O'Malley, Patrick *	Sauer, Larry *	Toney, Vaughan *
Oddo, James * +	Saunders, Shirley *	Toppin, Roger *
Ortiz, Jr., Edwin *	Saunders, William *	Torres, Mario *
Padernacht, Daniel	Scanlon, Frances	Vallone, Jr., Peter *
Palmer, Samuel *	Schulman, Lynn *	Van Bramer, James *
Park, Terence *	Schultheis, Magdalena *	Vann, Albert *
Parker, Kevin *	Scissura, Carlo *	Vargas, Ruben *
Perez, Richard *	Scott, Georgette	Vassos, Sandra *
Perkins, Bill * +	Seabrook, Larry *	Vernet, Jean *
Pina, Tirso *	Sears, Helen *	Viest, Nicholas *
Poisson, Lola *	Seeman, Craig *	Villaverde, Sergio *
Pratts, Ruben	Sementilli, Egidio *	Vogel, Mark *
Puello, Giovanni *	Seminara, Joanne *	Wai, Sidique *
Pugliese, Anthony *	Seminerio, John *	Walker, Willie *
Purcell, Frances *	Serrano, Jose *	Walsh, Ryan *
Quinn, Christine * +	Sharpe, Wellington *	Wasserman, Abraham *
Raffaele, Ellen	Shepard, Joyce *	Wein, Joseph Funicell *

⁺ Incumbent

^{*} Indicates participant was on ballot



APPENDIX A CAMPAIGN FINANCE PROGRAM PARTICIPANTS IN THE 2001 ELECTIONS

City Council

Weir, Elias *

Weiss, Steven

Weprin, David *

Whitney, W Ruth

Williams, Charles *

Williams, Peter *

Wilson, Jay *

Wilson, John *

Wooten, Donald *

Wright, Edward

Yassky, David *

Younger, Carolyn

Zapiti, Mike *

Zett, Lori *

Undeclared

Cruz, Lucy

378

437

3



APPENDIX B TOTALS FOR CANDIDATES APPEARING ON THE PRIMARY ELECTION BALLOT

Mayor	Party: Democratic					
		Net	Net	CFB		
Candidate	Status	Contributions	Expenditures	Payments	Vote Count	Notes
Ferrer, Fernando	Participant	\$4,672,836	\$6,441,587	\$2,297,546	279,451	
Green, Mark	Participant	\$6,797,222	\$7,223,026	\$2,846,148	243,182	
Hevesi, Alan	Participant	\$7,256,412	\$6,070,886	-	94,768	
Spitz, George	Participant	\$5,950	\$4,485	-	8,517	1
Vallone, Peter	Participant	\$4,755,310	\$6,069,964	\$1,550,209	155,192	
Total		\$23,487,730	\$25,809,948	\$6,693,903	781,110	_
Mayor	Party: Green					
		Net	Net	CFB		
Candidate	Status	Contributions	Expenditures	Payments	Vote Count	Notes
Brodeur, Christopher	Non-Participant	N/A	N/A	N/A	59	2

Party: Republican Mayor

Candidate	Status	Net Contributions	Net Expenditures	CFB Payments	Vote Count	Notes
Badillo, Herman	Participant	\$549,171	\$516,523	\$356,723	18,476	
Bloomberg, Michael	Non-Participant	\$30,497,834	\$30,011,542	N/A	48,055	
Total		\$31,047,005	\$30.528.065	\$356.723	66 531	

\$0

\$0

Public Advocate Party: Democratic

		Net	Net	CFB		
Candidate	Status	Contributions	Expenditures	Payments	Vote Count	Notes
Colon, Willie	Participant	+	+	-	101,424	1,3
DiBrienza, Stephen	Participant	\$729,814	\$1,900,904	\$1,069,324	102,338	

^{*} Incumbent

Willebrand, Julia

Total

Participant

[#] Indicates a high spending non-participant triggered bonus matching

⁺ Indicates a small campaign



Public Advocate	Party: Democratic					
		Net	Net	CFB		
Candidate	Status	Contributions	Expenditures	Payments	Vote Count	Notes
Flaxman, Sheila	Participant	\$1,781	\$1,441	-	21,550	1
Freed, Kathryn	Participant	\$524,089	\$1,117,656	\$626,484	54,669	
Gotbaum, Betsy	Participant	\$1,597,482	\$2,552,401	\$1,213,080	156,832	
Siegel, Norman	Participant	\$485,048	\$920,850	\$508,893	105,985	
Stringer, Scott	Participant	\$1,153,659	\$2,141,647	\$950,692	99,914	
Total		\$4,491,873	\$8,634,899	\$4,368,473	642,712	
Comptroller	Party: Democratic					
		Net	Net	CFB		
Candidate	Status	Contributions	Expenditures	Payments	Vote Count	Notes
Berman, Herbert	Participant	\$1,797,602	\$3,289,180	\$1,487,732	261,637	
Thompson, Jr., William	Participant	\$1,413,724	\$2,293,952	\$895,228	309,032	
Total		\$3,211,326	\$5,583,132	\$2,382,960	570,669	
Borough President	Party: Democratic	I	Borough: Brooklyn	1		
		Net	Net	CFB		
Candidate	Status	Contributions	Expenditures	Payments	Vote Count	Notes
Fisher, Kenneth	Participant	\$981,342	\$1,262,354	\$645,600	53,703	
Gadson, Jeanette	Participant	\$288,101	\$774,378	\$491,966	67,329	
Markowitz, Marty	Participant	\$579,347	\$1,157,495	\$647,350	79,443	
Total		\$1,848,790	\$3,194,227	\$1,784,916	200,475	
Borough President	Party: Democratic	ı	Borough: Queens			
		Net	Net	CFB		
Candidate	Status	Contributions	Expenditures	Payments	Vote Count	Notes
Gresser, Carol	Participant	\$446,135	\$1,053,286	\$535,504	46,155	

^{*} Incumbent

[#] Indicates a high spending non-participant triggered bonus matching

⁺ Indicates a small campaign



Borough President	Party: Democratic	E	Borough: Queens			
		Net	Net	CFB		
Candidate	Status	Contributions	Expenditures	Payments	Vote Count	Notes
Leffler, Sheldon	Participant	\$188,079	\$525,641	\$296,084	24,416	
Marshall, Helen	Participant	\$385,443	\$921,297	\$581,444	78,653	
Total		\$1,019,657	\$2,500,224	\$1,413,032	149,224	
Borough President	Party: Democratic	I	Borough: Bronx			
		Net	Net	CFB		
Candidate	Status	Contributions	Expenditures	Payments	Vote Count	Notes
Carrion, Jr., Adolfo	Participant	\$512,045	\$951,509	\$346,954	48,913	
Eisland, June	Participant	\$266,183	\$641,024	\$316,548	26,815	
Espada, Jr., Pedro	Participant	\$122,752	\$169,597	-	44,124	
Total		\$900,980	\$1,762,130	\$663,502	119,852	
Borough President	Party: Republican	i i	Borough: Staten Is	land		
		Net	Net	CFB		
Candidate	Status	Contributions	Expenditures	Payments	Vote Count	Notes
Molinaro, James	Participant	\$542,437	\$692,069	\$605,615	8,512	
Straniere, Robert	Participant	\$120,470	\$329,961	\$233,756	4,414	
Total		\$662,907	\$1,022,030	\$839,371	12,926	
City Council	Party: Democratic	ι	District: 01			
		Net	Net	CFB		
Candidate	Status	Contributions	Expenditures	Payments	Vote Count	Notes
	Participant	\$100,124	\$187,387	\$90,053	2,554	
Chin, Margaret #				\$91,333	2,618	
Chin, Margaret # Chin, Rockwell #	Participant	\$140,516	\$205,999	φ91,333	2,010	
Chin, Margaret # Chin, Rockwell # Fratta, John #	Participant Participant	\$140,516 \$68,375	\$205,999 \$143,722	\$91,333	2,055	1

[#] Indicates a high spending non-participant triggered bonus matching

⁺ Indicates a small campaign



City Council	Party: Democratic	1	District: 01			
		Net	Net	CFB		
Candidate	Status	Contributions	Expenditures	Payments	Vote Count	Notes
Hoylman, Brad #	Participant	\$240,385	\$322,621	\$91,333	2,640	
Hui, Kwong #	Participant	\$51,889	\$130,596	\$91,333	926	
Posner, Elana	Non-Participant	\$586,371	\$582,529	N/A	1,311	
Total		\$1,348,977	\$1,810,137	\$546,718	15,414	
City Council	Party: Democratic	I	District: 02			
		Net	Net	CFB		
Candidate	Status	Contributions	Expenditures	Payments	Vote Count	Notes
Lopez, Margarita *	Participant	\$63,119	\$108,508	\$75,350	13,508	
Wilson, Jay	Participant	\$5,665	-	-	3,081	1
Total		\$68,784	\$108,508	\$75,350	16,589	
City Council	Party: Democratic	ι	District: 04			
		Net	Net	CFB		
Candidate	Status	Contributions	Expenditures	Payments	Vote Count	Notes
Doukas, Peter	Participant	\$35,550	\$99,352	\$65,048	3,045	
Moskowitz, Eva *	Participant	\$147,507	\$211,921	\$75,350	12,025	
Total		\$183,057	\$311,273	\$140,398	15,070	
City Council	Party: Democratic	ι	District: 06			
		Net	Net	CFB		
Candidate	Status	Contributions	Expenditures	Payments	Vote Count	Notes
Brewer, Gale	Participant	\$132,852	\$119,284	\$60,700	13,512	
Brown, Michael	Participant	\$7,690	\$8,941	-	1,648	
Foley, Ronald	Participant	+	+	-	488	1,3
Haber, Jason	Participant	\$48,404	\$48,217	-	1,334	
* Incumbent						

[#] Indicates a high spending non-participant triggered bonus matching

⁺ Indicates a small campaign

		•	District: 06			
		Net	Net	CFB		
Candidate	Status	Contributions	Expenditures	Payments	Vote Count	Notes
Lewis, Anna	Participant	\$38,688	\$127,594	\$73,928	4,473	
Sauer, Larry	Participant	\$22,106	\$86,755	\$62,436	1,641	
Total		\$249,740	\$390,791	\$197,064	23,096	
City Council	Party: Democratic	ı	District: 07			
		Net	Net	CFB		
Candidate	Status	Contributions	Expenditures	Payments	Vote Count	Notes
Adams, Jackie	Participant	\$23,465	\$24,808	-	1,296	
Bernace, Victor	Participant	\$16,963	\$34,483	\$17,520	596	
Bloodsaw, Daryl	Participant	\$16,264	\$56,114	\$37,312	1,541	
Dotson, Heyward	Participant	+	+	-	211	1,3
Hughes, Michael	Participant	\$5,430	\$4,797	-	549	1
Jackson, Robert	Participant	\$60,257	\$125,733	\$75,350	5,633	
Levine, Mark	Participant	\$112,409	\$189,551	\$73,320	3,916	
Morillo, Pedro	Participant	\$8,709	\$8,306	-	1,511	
Spencer, Tony	Participant	\$22,014	\$20,872	\$50,782	1,267	1
Torres, Mario	Participant	\$117,276	\$95,886	-	1,974	
Total		\$382,787	\$560,550	\$254,284	18,494	
City Council	Party: Democratic	ı	District: 08			
		Net	Net	CFB		
Candidate	Status	Contributions	Expenditures	Payments	Vote Count	Notes
Luciano, Felipe	Participant	\$51,664	\$84,898	\$41,648	8,421	
Reed, Philip *	Participant	\$98,852	\$154,407	\$75,350	9,038	
Total		\$150,516	\$239,305	\$116,998	17,459	

^{*} Incumbent

[#] Indicates a high spending non-participant triggered bonus matching

⁺ Indicates a small campaign

City Council Party: Democratic District: 09

Candidate	Status	Net Contributions	Net Expenditures	CFB Payments	Vote Count	Notes
Allen, William	Participant	\$21,051	\$80,444	\$62,990	3,116	
Johnson, Geoffrey	Non-Participant	N/A	N/A	N/A	1,392	2
Perkins, Bill *	Participant	\$75,920	\$114,124	\$75,350	12,931	
Walker, Willie	Participant	\$4,687	\$3,741	-	1,717	
Total		\$101,658	\$198,309	\$138,340	19,156	

City Council Party: Democratic District: 10

Candidate	Status	Net Contributions	Net Expenditures	CFB Payments	Vote Count	Notes
Castellanos, Francesca	Participant	\$5,635	\$26,718	\$21,292	547	
Lizardo, Roberto	Participant	\$57,270	\$136,634	\$75,350	3,773	
Martinez, Miguel	Participant	\$91,140	\$154,980	\$74,850	4,116	
Morisete-Romero, Victor	Participant	\$84,723	\$165,438	\$75,350	2,267	
Pina, Tirso	Participant	\$8,625	\$10,683	-	393	
Puello, Giovanni	Participant	\$20,607	\$46,016	\$37,084	390	
Rodriguez, Ydanis	Participant	\$71,433	\$140,394	\$69,780	3,110	
Vargas, Ruben	Participant	\$11,705	\$16,520	-	273	
Total		\$351,138	\$697,383	\$353,706	14,869	

City Council Party: Democratic District: 11

Candidate	Status	Net Contributions	Net Expenditures	CFB Payments	Vote Count	Notes
Bastone, Terry	Participant	\$14,986	\$39,808	\$47,292	1,987	
Koppell, G Oliver	Participant	\$65,633	\$125,892	\$75,350	10,191	
Spalter, Laura	Participant	\$45,735	\$107,440	\$75,350	3,716	

^{*} Incumbent

[#] Indicates a high spending non-participant triggered bonus matching

⁺ Indicates a small campaign

City Council	Party: Democratic	ı	District: 11			
		Net	Net	CFB		
Candidate	Status	Contributions	Expenditures	Payments	Vote Count	Notes
Vogel, Mark	Participant	\$20,123	\$69,127	\$48,939	1,055	
Total		\$146,477	\$342,267	\$246,931	16,949	
City Council	Party: Democratic	ı	District: 12			
		Net	Net	CFB		
Candidate	Status	Contributions	Expenditures	Payments	Vote Count	Notes
Saunders, Shirley	Participant	\$31,827	\$108,104	\$75,350	8,634	
Seabrook, Larry	Participant	\$27,606	\$97,100	\$75,350	8,736	
Toppin, Roger	Participant	+	+	-	731	3
Total		\$59,433	\$205,204	\$150,700	18,101	
City Council	Party: Democratic	ı	District: 13			
		Net	Net	CFB		
Candidate	Status	Contributions	Expenditures	Payments	Vote Count	Notes
Provenzano, Madeline *	Non-Participant	\$166,930	\$71,834	N/A	6,234	
Sementilli, Egidio #	Participant	\$30,457	\$113,737	\$83,805	2,495	
Total		\$197,387	\$185,571	\$83,805	8,729	
City Council	Party: Democratic	ı	District: 14			
		Net	Net	CFB		
Candidate	Status	Contributions	Expenditures	Payments	Vote Count	Notes
Alamo, Agustin	Participant	\$7,175	\$16,224	\$25,000	660	
Baez, Maria	Participant	\$50,175	\$86,981	\$75,350	4,460	
Ruiz, Jr., Israel	Participant	\$32,763	\$31,219	-	3,138	
Villaverde, Sergio	Participant	\$11,965	\$7,888	-	1,220	

^{*} Incumbent

[#] Indicates a high spending non-participant triggered bonus matching

⁺ Indicates a small campaign

City Council	Party: Democratic		District: 14			
		Net	Net	CFB		
Candidate	Status	Contributions	Expenditures	Payments	Vote Count	Notes
Williams, Charles	Participant	\$11,705	\$36,248	\$35,808	1,954	
Total		\$113,783	\$178,560	\$136,158	11,432	
City Council	Party: Democratic	ı	District: 15			
		Net	Net	CFB		
Candidate	Status	Contributions	Expenditures	Payments	Vote Count	Notes
Ortiz, Jr., Edwin	Participant	\$13,419	\$5,888	\$31,308	3,770	
Rivera, Joel *	Participant	\$45,353	\$89,933	\$50,340	7,991	
Total		\$58,772	\$95,821	\$81,648	11,761	
City Council	Party: Democratic	ı	District: 16			
		Net	Net	CFB		
Candidate	Status	Contributions	Expenditures	Payments	Vote Count	Notes
Benjamin, Michael	Participant	\$62,278	\$135,636	\$75,280	4,226	
Curry, Anthony	Participant	\$13,502	\$9,265	-	2,423	
Foster, Helen	Participant	\$91,343	\$143,760	\$75,350	6,916	
Total		\$167,123	\$288,661	\$150,630	13,565	
City Council	Party: Democratic	ı	District: 17			
		Net	Net	CFB		
Candidate	Status	Contributions	Expenditures	Payments	Vote Count	Notes
Espada, Pedro *	Participant	\$19,546	\$71,606	\$55,403	5,977	
Serrano, Jose	Participant	\$65,515	\$120,285	\$58,348	9,267	
Total		\$85,061	\$191,891	\$113,751	15,244	

^{*} Incumbent

[#] Indicates a high spending non-participant triggered bonus matching

⁺ Indicates a small campaign

City Council	Party: Democratic	1	District: 18			
		Net	Net	CFB		
Candidate	Status	Contributions	Expenditures	Payments	Vote Count	Notes
Diaz, Ruben	Non-Participant	\$95,743	\$116,770	N/A	9,608	
Montano, Armando #	Participant	\$73,350	\$161,138	\$90,883	2,893	
Rodriguez, Elizabeth #	Participant	\$10,495	\$34,591	\$24,617	2,859	
Total		\$179,588	\$312,499	\$115,500	15,360	
City Council	Party: Democratic	ι	District: 19			
		Net	Net	CFB		
Candidate	Status	Contributions	Expenditures	Payments	Vote Count	Notes
Avella, Tony	Participant	\$90,050	\$158,311	\$75,350	3,536	
Cheliotes, Arthur	Participant	\$132,310	\$193,495	\$75,350	2,444	
Frank, John	Participant	\$38,996	\$72,472	\$52,968	2,897	
lannece, Jerry	Participant	\$35,500	\$107,036	\$75,350	2,109	
Shepard, Joyce	Participant	\$39,064	\$90,663	\$51,902	933	
Total		\$335,920	\$621,977	\$330,920	11,919	
City Council	Party: Democratic	ι	District: 20			
		Net	Net	CFB		
Candidate	Status	Contributions	Expenditures	Payments	Vote Count	Notes
Chen, Ethel	Participant	\$80,170	\$172,815	\$75,350	2,557	1
Jannaccio, Richard	Participant	\$12,275	\$17,157	\$15,049	1,758	1
Liu, John	Participant	\$144,020	\$220,628	\$75,350	2,759	
Park, Terence	Participant	\$61,548	\$130,421	\$64,860	1,854	

\$298,013

\$541,021

\$230,609

Total

8,928

^{*} Incumbent

[#] Indicates a high spending non-participant triggered bonus matching

⁺ Indicates a small campaign



City Council	Party: Green	1	District: 20			
		Net	Net	CFB		
Candidate	Status	Contributions	Expenditures	Payments	Vote Count	Notes
Chou, Evergreen	Participant	\$3,409	\$3,151	-	18	
Graziano, Paul	Participant	\$6,701	\$8,513	\$26,384	18	
Total		\$10,110	\$11,664	\$26,384	36	
City Council	Party: Democratic	ı	District: 21			
		Net	Net	CFB		
Candidate	Status	Contributions	Expenditures	Payments	Vote Count	Notes
Del Villar, Angel	Participant	\$28,058	\$21,507	-	1,550	
Gonzalez-Jarrin, Aida	Participant	\$33,471	\$106,659	\$71,940	1,315	
Monserrate, Hiram	Participant	\$76,906	\$144,371	\$74,430	3,718	
Rosero, Luis	Participant	\$32,576	\$75,372	\$45,288	2,459	
Total		\$171,011	\$347,909	\$191,658	9,042	
City Council	Party: Democratic	ı	District: 22			
		Net	Net	CFB		
Candidate	Status	Contributions	Expenditures	Payments	Vote Count	Notes
Ciafone, John	Participant	\$14,665	\$17,486	-	3,310	
Vallone, Jr., Peter	Participant	\$98,680	\$80,428	\$75,150	5,446	
Zapiti, Mike	Participant	\$44,960	\$66,724	-	1,031	
Total		\$158,305	\$164,638	\$75,150	9,787	
City Council	Party: Democratic	ı	District: 23			
		Net	Net	CFB		
Candidate	Status	Contributions	Expenditures	Payments	Vote Count	Notes
Thakral, Jairam	Participant	\$46,128	\$122,739	\$75,064	2,830	

^{*} Incumbent

[#] Indicates a high spending non-participant triggered bonus matching

⁺ Indicates a small campaign



City Council	Party: Democratic	!	District: 23			
		Net	Net	CFB		
Candidate	Status	Contributions	Expenditures	Payments	Vote Count	Notes
Weprin, David	Participant	\$119,005	\$180,407	\$75,350	10,102	
Total		\$165,133	\$303,146	\$150,414	12,932	
City Council	Party: Democratic	1	District: 24			
		Net	Net	CFB		
Candidate	Status	Contributions	Expenditures	Payments	Vote Count	Notes
Gennaro, James	Participant	\$98,841	\$167,367	\$75,350	5,080	
Grodenchik, Barry	Participant	\$96,460	\$164,953	\$75,350	4,487	
Reich, David	Participant	\$34,072	\$91,143	\$72,216	2,905	
Total		\$229,373	\$423,463	\$222,916	12,472	
City Council	Party: Democratic	1	District: 25			
		Net	Net	CFB		
Candidate	Status	Contributions	Expenditures	Payments	Vote Count	Notes
Chan, Louisa	Participant	\$13,930	\$48,419	\$29,444	914	
Greco, Jr., Rudolph	Participant	\$44,224	\$54,610	\$61,303	1,865	
Schultheis, Magdalena	Participant	\$13,690	\$47,909	\$37,584	1,157	
Sears, Helen	Participant	\$58,055	\$129,726	\$74,850	2,705	
Van Bramer, James	Participant	\$68,323	\$140,523	\$75,350	1,930	
Total		\$198,222	\$421,187	\$278,531	8,571	
City Council	Party: Democratic	1	District: 26			
		Net	Net	CFB		
Candidate	Status	Contributions	Expenditures	Payments	Vote Count	Notes
Conley, Jr., Joseph	Participant	\$87,041	\$152,959	\$66,901	2,013	
Farrell, Matthew	Participant	\$80,940	\$155,690	\$75,350	2,083	
* Incumbent						

Incumbent

[#] Indicates a high spending non-participant triggered bonus matching

⁺ Indicates a small campaign

City Council	Party: Democratic	District: 26
--------------	-------------------	--------------

Candidate	Status	Net Contributions	Net Expenditures	CFB Payments	Vote Count	Notes
Gioia, Eric	Participant	\$99,581	\$174,722	\$75,350	4,928	
Kearney, Michael	Participant	\$59,895	\$134,639	\$74,818	840	
O'Malley, Patrick	Participant	\$43,063	\$108,143	\$68,724	1,541	
Total		\$370,520	\$726,153	\$361,143	11,405	

City Council Party: Democratic District: 27

		Net	Net	CFB		
Candidate	Status	Contributions	Expenditures	Payments	Vote Count	Notes
Comrie, Leroy	Participant	\$83,540	\$139,161	\$71,388	4,655	
Cooper-Gregory, Helen	Participant	\$33,369	\$105,319	\$73,644	4,478	
Ford, Erica	Non-Participant	N/A	N/A	N/A	2,537	2
Jackson, Stephen	Non-Participant	N/A	N/A	N/A	1,452	2
Pope, Saundra	Non-Participant	\$1,205	\$2,534	N/A	912	
Smith, Larry	Participant	\$17,160	\$27,722	-	2,004	
Total		\$135,274	\$274,736	\$145,032	16,038	

City Council Party: Democratic District: 28

Candidate	Status	Net Contributions	Net Expenditures	CFB Payments	Vote Count	Notes
Andrews, Jr., Anthony	Participant	\$59,630	\$92,988	\$68,580	3,991	
Bilal, Aziz	Participant	\$13,833	\$15,553	-	1,330	
Jennings, Jr., Allan	Participant	\$11,168	\$11,865	\$40,280	4,437	
Marchant, Garth	Participant	\$21,133	\$55,631	\$34,736	593	
Rupnarain, Trevor	Participant	\$67,602	\$137,505	\$75,350	2,396	
Total		\$173,366	\$313,542	\$218,946	12.747	

^{*} Incumbent

[#] Indicates a high spending non-participant triggered bonus matching

⁺ Indicates a small campaign



City Council	Party: Democratic	I	District: 29			
		Net	Net	CFB		
Candidate	Status	Contributions	Expenditures	Payments	Vote Count	Notes
Katz, Melinda	Participant	\$156,278	\$115,345	\$56,344	7,958	
Schulman, Lynn	Participant	\$34,993	\$86,029	\$68,070	3,055	
Total		\$191,271	\$201,374	\$124,414	11,013	
City Council	Party: Democratic	ı	District: 30			
		Net	Net	CFB		
Candidate	Status	Contributions	Expenditures	Payments	Vote Count	Notes
Cermeli, Robert	Participant	\$20,844	\$67,137	\$46,144	1,589	
Crowley, Elizabeth	Participant	\$77,280	\$152,167	\$74,825	3,362	
Sansivieri, Linda	Participant	\$29,430	\$96,290	\$67,336	2,367	
Total		\$127,554	\$315,594	\$188,305	7,318	
City Council	Party: Democratic	ı	District: 31			
		Net	Net	CFB		
Candidate	Status	Contributions	Expenditures	Payments	Vote Count	Notes
Blake, James	Participant	\$29,427	\$77,810	\$51,676	2,309	
Clarke, Amanda	Participant	\$29,815	\$31,659	-	2,040	
Fullard, Henrietta	Participant	\$8,894	\$5,007	-	1,644	1
Hooks, Jr., David	Non-Participant	N/A	N/A	N/A	669	2
Howell, Carol	Participant	\$3,377	\$3,154	-	779	
Jefferson, Charlotte	Participant	\$29,905	\$94,097	\$43,024	1,916	
Lewis, Edward	Participant	\$9,143	\$33,907	\$30,135	1,310	
Sanders, Jr., James	Participant	\$43,255	\$95,739	\$60,152	4,172	
Total		\$153,816	\$341,373	\$184,987	14,839	

^{*} Incumbent

[#] Indicates a high spending non-participant triggered bonus matching

⁺ Indicates a small campaign



City Council	Party: Democratic	ı	District: 32			
Candidate	Status	Net Contributions	Net Expenditures	CFB Payments	Vote Count	Notes
Addabbo, Joseph	Participant	\$68,251	\$143,473	\$75,350	4,899	
Jorge, Chris	Participant	\$23,253	\$20,169	-	1,383	
Seminerio, John	Participant	\$72,540	\$146,762	\$74,350	2,400	
Simon, Lew	Participant	\$30,780	\$64,152	\$74,750	2,545	
Total		\$194,824	\$374,556	\$224,450	11,227	
City Council	Party: Democratic	ı	District: 33			
		Net	Net	CFB		
Candidate	Status	Contributions	Expenditures	Payments	Vote Count	Notes
Cohn, Steven	Participant	\$317,609	\$149,867	-	4,810	
Diamondstone, Kenneth	Participant	\$47,854	\$120,803	\$75,350	2,371	
Reiss, David	Participant	\$32,632	\$51,662	\$42,360	1,652	
Yassky, David	Participant	\$84,563	\$153,181	\$75,350	6,816	
Total		\$482,658	\$475,513	\$193,060	15,649	
City Council	Party: Democratic	ı	District: 34			
		Net	Net	CFB		
Candidate	Status	Contributions	Expenditures	Payments	Vote Count	Notes
Martinez, Juan	Participant	\$84,330	\$171,293	\$75,350	5,780	
Norman, Edward	Participant	\$107,417	\$64,414	\$65,496	1,767	
Reyna, Diana	Participant	\$64,195	\$134,160	\$75,350	6,351	

\$255,942

\$369,867

Total

13,898

\$216,196

^{*} Incumbent

[#] Indicates a high spending non-participant triggered bonus matching

⁺ Indicates a small campaign

City Council Party: Democratic District: 35 **CFB** Net Net Candidate **Contributions Status Expenditures Payments Vote Count Notes** Davis, James Participant \$25,942 \$98,171 \$75,350 6,691 Hunter, Robert **Participant** \$11,525 \$1,193 462 James, Letitia **Participant** \$62,550 \$141,679 \$75,350 5,746 Saunders, William Participant \$19,753 \$60,057 \$41,599 875 Wai, Sidique **Participant** \$24,822 \$27,370 556 Wasserman, Abraham **Participant** \$12,060 \$50,693 \$41,656 1,754 Williams, Peter **Participant** \$63,470 \$100.749 \$75.350 1.823 Total \$220.122 \$479.912 \$309.305 17,907 **City Council Party: Democratic** District: 36 **CFB** Net Net Candidate **Status** Contributions **Expenditures Payments Vote Count Notes** Taylor, Richard Non-Participant N/A N/A 3,745 2 N/A Vann, Albert **Participant** \$79,518 \$79,684 9,102 Total \$79,518 \$79,684 12.847 **City Council** Party: Democratic District: 37 **CFB** Net Net Candidate **Status** Contributions **Expenditures Vote Count Notes Payments** \$9,475 Alonso, Miguel Participant \$11,159 \$36.121 535 Booth, Luis Non-Participant N/A 557 4 Dilan, Erik **Participant** \$44,217 \$114,629 \$73.180 3,220 Hernandez, Louis **Participant** \$22,792 \$48,575 1.377 Mateo. Heriberto **Participant** \$28,502 \$87.972 \$62.116 2.066 Perez, Richard **Participant** \$31.084 \$24.788 \$63.756 1.369

^{*} Incumbent

[#] Indicates a high spending non-participant triggered bonus matching

⁺ Indicates a small campaign

City Council	Party: Democratic	I	District: 37			
		Net	Net	CFB		
Candidate	Status	Contributions	Expenditures	Payments	Vote Count	Notes
Romero, Michelle	Participant	\$21,190	\$50,464	\$22,172	753	
Total		\$157,260	\$337,587	\$257,345	9,877	
City Council	Party: Democratic	ı	District: 39			
		Net	Net	CFB		
Candidate	Status	Contributions	Expenditures	Payments	Vote Count	Notes
Bader, Paul	Participant	\$67,885	\$131,062	\$75,350	1,439	
Banks, Steven	Participant	\$108,068	\$164,854	\$64,832	3,529	
Carroll, John	Participant	\$64,669	\$142,733	\$75,350	2,955	
DeBlasio, Bill	Participant	\$121,400	\$193,570	\$75,350	5,161	
Hammerman, Craig	Participant	\$32,291	\$83,416	\$56,152	803	
Pugliese, Anthony	Participant	\$71,980	\$111,312	\$53,931	2,182	
Total		\$466,293	\$826,947	\$400,965	16,069	
City Council	Party: Democratic	ı	District: 40			
		Net	Net	CFB		
Candidate	Status	Contributions	Expenditures	Payments	Vote Count	Notes
Alleyne, Alithia	Participant	\$14,520	\$20,259	-	1,455	1
Clarke, Yvette	Participant	\$65,188	\$63,368	-	4,076	
Purcell, Frances	Participant	\$50,921	\$116,307	\$67,932	1,958	
Roberts, Edward	Participant	\$21,249	\$75,368	\$37,780	1,123	
Sharpe, Wellington	Participant	\$19,046	\$30,739	-	1,230	
Vernet, Jean	Participant	\$57,926	\$125,634	\$64,932	1,420	
Total		\$228,850	\$431,675	\$170,644	11,262	

^{*} Incumbent

[#] Indicates a high spending non-participant triggered bonus matching

⁺ Indicates a small campaign

City Council	Party: Democratic	I	District: 42			
		Net	Net	CFB		
Candidate	Status	Contributions	Expenditures	Payments	Vote Count	Notes
Barron, Charles	Participant	\$42,793	\$108,172	\$75,350	4,902	
Faison, Barbara	Participant	\$6,949	-	-	1,418	1
Jackson, Gregory	Participant	\$41,130	\$34,981	-	4,633	
Jeffries-El, Joseph	Participant	\$18,295	\$56,011	-	1,053	
Lewis, Prince	Participant	+	+	-	437	3
Wooten, Donald	Participant	\$10,848	\$15,898	-	1,456	
Young, Jr., Joseph	Non-Participant	N/A	N/A	N/A	856	2
Total		\$120,015	\$215,062	\$75,350	14,755	
City Council	Party: Democratic	ı	District: 43			
		Net	Net	CFB		
Candidate	Status	Contributions	Expenditures	Payments	Vote Count	Notes
Gangemi, Ursula	Participant	\$14,285	\$44,521	\$48,480	929	
Scissura, Carlo	Participant	\$57,924	\$131,914	\$75,350	2,634	
Seminara, Joanne	Participant	\$89,418	\$164,005	\$75,350	4,348	
Total		\$161,627	\$340,440	\$199,180	7,911	
City Council	Party: Green	ı	District: 43			
		Net	Net	CFB		
Candidate	Status	Contributions	Expenditures	Payments	Vote Count	Notes
Emperor, Michael	Non-Participant	N/A	N/A	N/A	7	2
Seminara, Joanne	Participant	\$89,418	\$164,005	\$75,350	8	
Total		\$89,418	\$164,005	\$75,350	15	

^{*} Incumbent

[#] Indicates a high spending non-participant triggered bonus matching

⁺ Indicates a small campaign

City Council Party: Democratic District: 44 **CFB** Net Net Candidate **Contributions Status Expenditures Payments Vote Count Notes** Aboulafia, Sandy Participant \$18,010 \$58,967 \$41,080 1,082 Felder, Simcha **Participant** \$88,010 \$149,672 \$75,350 5,172 Miller, Robert **Participant** \$82,559 \$155,783 \$75,350 3,906 Spirgel, Samuel **Participant** \$36,256 \$112,501 \$75,350 1,747 Total \$224,835 \$476,923 \$267,130 11,907 District: 45 **City Council Party: Democratic** Net Net **CFB** Candidate **Status** Contributions **Expenditures Payments Vote Count Notes** N/A N/A 2 Emmanuel. Ernest Non-Participant N/A 1,293 Hylton, Christian \$52.325 \$90.619 \$42.193 1,084 **Participant** Palmer, Samuel **Participant** \$130.956 \$74.207 2,587 \$60,085 Parker, Kevin \$137,262 \$75,350 2,283 **Participant** \$64,100 Stewart, Kendall **Participant** \$40,735 \$57,361 3,184 Taitt, Samuel **Participant** \$30,013 \$84,394 \$57,694 2,346 Toney, Vaughan **Participant** \$36,265 \$108,596 \$75,350 2,498 Total \$283,523 \$609,188 \$324,794 15,275 **City Council** Party: Democratic District: 46 **CFB** Net Net Candidate **Status** Contributions **Expenditures Vote Count Notes Payments** Atwood King, Elizabeth **Participant** \$9,332 \$7,048 2.317 1 Fidler, Lewis **Participant** \$73,256 \$123.643 \$75,350 6,030 Greenwood, Doreen **Participant** \$33,620 \$111,425 \$62,340 3,086

^{*} Incumbent

[#] Indicates a high spending non-participant triggered bonus matching

⁺ Indicates a small campaign




City Council	Party: Democratic	I	District: 46			
		Net	Net	CFB		
Candidate	Status	Contributions	Expenditures	Payments	Vote Count	Notes
Levy, Abraham	Participant	\$34,154	\$109,871	\$55,412	3,349	
Total		\$150,362	\$351,987	\$193,102	14,782	
City Council	Party: Democratic	1	District: 47			
		Net	Net	CFB		
Candidate	Status	Contributions	Expenditures	Payments	Vote Count	Notes
Brook Krasny, Alec	Participant	\$24,885	\$77,111	\$54,328	2,100	
Hochhauser, Joseph	Participant	\$12,267	\$32,880	\$21,956	678	
Lasher, Susan	Participant	\$39,744	\$95,097	\$48,956	2,999	
Recchia, Domenic	Participant	\$50,985	\$122,037	\$75,350	4,509	
Singer, Pat	Participant	\$22,508	\$72,261	\$59,380	1,620	
Stavitsky, Inna	Participant	\$24,048	\$69,740	\$53,384	1,048	
Total		\$174,437	\$469,126	\$313,354	12,954	
City Council	Party: Republican	ı	District: 47			
		Net	Net	CFB		
Candidate	Status	Contributions	Expenditures	Payments	Vote Count	Notes
Amato, Joseph	Non-Participant	+	+	N/A	689	4
Gutnik, Oleg	Participant	\$36,712	\$58,491	\$70,648	706	
Total		\$36,712	\$58,491	\$70,648	1,395	
City Council	Party: Democratic	ı	District: 49			
		Net	Net	CFB		
Candidate	Status	Contributions	Expenditures	Payments	Vote Count	Notes
Del Giorno, Jon	Participant	\$139,049	\$153,233	\$13,475	2,987	
McMahon, Michael	Participant	\$157,630	\$186,513	\$75,350	4,937	
* Incumbent						

Incumbent

[#] Indicates a high spending non-participant triggered bonus matching

⁺ Indicates a small campaign



City Council	Party: Democratic	I	District: 49			
Candidate	Status	Net Contributions	Net Expenditures	CFB Payments	Vote Count	Notes
Rose, Deborah	Participant	\$55,320	\$82,045	\$75,350	4,767	
Total		\$351,999	\$421,791	\$164,175	12,691	
City Council	Party: Democratic	1	District: 50			
		Net	Net	CFB		
Candidate	Status	Contributions	Expenditures	Payments	Vote Count	Notes
Hikind, Libby	Participant	\$36,748	\$98,532	\$75,350	2,978	
Wein, Joseph Funicell	Participant	\$20,518	\$35,253	\$59,508	2,653	
Total		\$57,266	\$133,785	\$134,858	5,631	
City Council	Party: Republican	ı	District: 51			
		Net	Net	CFB		
Candidate	Status	Contributions	Expenditures	Payments	Vote Count	Notes
DeMarco Jr., Alexander	Participant	\$8,990	\$8,006	-	1,324	1
Lanza, Andrew	Participant	\$30,780	\$61,873	\$68,184	4,363	
Total		\$39,770	\$69,879	\$68,184	5,687	
Total		\$77,007,868	\$96,845,580	\$27,792,360		

^{*} Incumbent

[#] Indicates a high spending non-participant triggered bonus matching

⁺ Indicates a small campaign



Notes for Appendix B

The notes below correspond to numbers under the column heading "Notes" (far right) in Appendix B of the NYC Campaign Finance Board's 2001 PER.

- 1. Candidate did not file all required disclosure statements with the NYC Campaign Finance Board.
- 2. All required NYC Board of Elections filings were unavailable when the data were compiled.
- 3. Candidate certified minimal activity with the NYC Campaign Finance Board.
- 4. Candidate certified minimal activity with the NYC Board of Elections.



Mayor			Net	Net	CFB		
Candidate	Party	Status	Contributions			Vote Count	Notes
Bloomberg, Michael	I,R	Non-Participant	\$73,149,689	\$73,109,266	N/A	744,757	5
Goetz, Bernard	FUSP	Non-Participant	+	+	N/A	1,049	4
Golding, Kenneth #	AD	Participant	-	\$13,536	-	474	6
Gray, Terrance	С	Non-Participant	N/A	N/A	N/A	3,577	2
Green, Mark #	D,WF	Participant	\$11,232,542	\$16,240,742	\$4,534,230	709,268	5
Hevesi, Alan #	BS,L	Participant	\$7,181,254	\$6,269,713	\$2,641,247	10,331	5
Kramer, Kenny #	LIB	Participant	\$16,590	\$12,025	-	1,408	6
Leighton, Thomas #	MRP	Participant	\$500	\$836	-	2,563	6
Willebrand, Julia #	GP	Participant	\$8,658	\$7,396	-	7,155	1,5
Total			\$91,589,233	\$95,653,514	\$7,175,477	1,480,582	
Public Advocate							
			Net	Net	CFB		
Candidate	Party	Status	Contributions	Expenditures	Payments	Vote Count	Notes
Dubowski, Joseph	С	Non-Participant	N/A	N/A	N/A	56,647	2
Flaxman, Sheila	FU	Participant	\$1,812	\$1,812	-	6,006	5
Gotbaum, Betsy	D	Participant	\$1,763,942	\$3,400,974	\$1,606,278	845,924	5
Launois, Chris	MRP	Non-Participant	+	+	N/A	21,721	4
Pahl, Travis	LIB	Non-Participant	N/A	N/A	N/A	6,620	2
Stringer, Scott	L	Participant	\$1,155,209	\$2,189,463	\$1,223,721	44,125	5
Total			\$2,920,963	\$5,592,249	\$2,829,999	981,043	
			AD American Dro	eam GP	Green	OCFP O	ur Children First
			BS Better School	s HAR	Harmony		arty of Ethics and Traditio
			C Conservative	1	Independence		epublican
* Incumbent			D Democratic	L	Liberal		right To Life
# Indicates a high spending no	n-narticinant trigger	ed honus matching	F Freedom	LIB	Libertarian		ocialist
+ Indicates a small campaign	m-participant inggere	ou bonus matering	FRUN Friends Unit		Marijuana Green		tepublicratic /orking Family
N/A Indicates no filing from th	e candidate or amoun	t not applicable	FU Fusion Indep FUSP Fusion	endent MA MRP	Manhattan Alliance Marijuana Reform	VV IT VV	TOTKING FAILING
		F.F	1 031 1 031011	IVIKP	marijuana Keluini	<u></u>	Data as of April 30, 20



Comparence			Net	Net	CFB		
Candidate	Party	Status	Contributions	Expenditures	Payments	Vote Count	Notes
Berman, Herbert	L	Participant	\$1,800,352	\$3,392,913	\$1,563,164	63,343	5
Blevins, Tracy	MRP	Non-Participant	+	+	N/A	17,340	4
D'Emic, John	С	Non-Participant	N/A	N/A	N/A	58,383	2
Eisert, James	LIB	Non-Participant	N/A	N/A	N/A	6,638	2
Fusco, Joseph	FUSP	Non-Participant	N/A	N/A	N/A	6,938	2
Thompson, Jr., William	D,WF	Participant	\$1,870,172	\$2,873,409	\$1,010,948	796,166	5
Total			\$3.670.524	\$6.266.322	\$2.574.112	948,808	

Borough President Borough: Brooklyn

_		-	Net	Net	CFB		
Candidate	Party	Status	Contributions	Expenditures	Payments	Vote Count	Notes
Fisher, Kenneth	L	Participant	\$981,342	\$1,310,970	\$647,350	11,544	5
Maresca, Robert	С	Non-Participant	+	+	N/A	5,749	4
Markowitz, Marty	D	Participant	\$590,476	\$1,591,968	\$1,166,294	225,093	5
Maslow, Lori Sue	R	Non-Participant	+	+	N/A	47,187	4
Nunes-Ueno, Paulo	GP	Participant	\$3,185	\$1,172	-	4,856	6
Total			\$1.575.003	\$2.904.110	\$1.813.644	294,429	

N/A Indicates no filing from the candidate or amount not applicable

AD	American Dream
BS	Better Schools
С	Conservative
D	Democratic
F	Freedom
FRUN	Friends United
FU	Fusion Independent
FUSP	Fusion

GP Green HAR Harmony Independence Liberal LIB Libertarian Marijuana Green MA Manhattan Alliance MRP Marijuana Reform

OCFP Our Children First PET Party of Ethics and Tradition R Republican Right To Life RL S Socialist TRP Republicratic Working Family

Data as of April 30, 2002

^{*} Incumbent

[#] Indicates a high spending non-participant triggered bonus matching


⁺ Indicates a small campaign



Borough President	Borough: Man	hattan	Net	Nier	CFB		
Candidate	Party	Status	Contributions	Net Expenditures	Payments	Vote Count	Notes
Fields, C Virginia *	D,L	Participant	\$555,418	\$962,209	\$444,452	227,929	
Fields, Jessie	D,L	Participant	\$66,166	\$203,051	\$135,904	6,654	
Goodrow, Garry	MRP	Non-Participant	φου, 100 N/A	Ψ203,031 N/A	₩135,904 N/A	7,322	2
Jeffrey, Scott	LIB	Non-Participant	N/A	N/A	N/A	3.052	2
Kasenter, Mike	GP	Non-Participant	N/A	N/A	N/A	3,767	2
Maio, Danniel	R	Participant	\$10,382	\$9,270	-	64,156	2
Total		· · · · · · · · · · · · · · · · · · ·	\$631,966	\$1,174,530	\$580,356	312,880	
Borough President	Borough: Que	ens	Net	Net	CFB		
Candidate	Party	Status	Contributions	Expenditures	Payments	Vote Count	Notes
Marshall, Helen	D,L,WF	Participant	\$470,997	\$1,099,422	\$629,984	193,970	5
Stabile, Alfonso	C,R	Participant	\$97,709	\$93,429	-	88,012	6
Williams-Pereira, Dorothy	GP	Participant	\$596	\$465	-	3,317	6
Total			\$569,302	\$1,193,316	\$629,984	285,299	
Borough President	Borough: Stat	en Island	Net	Nat	CFB		
Candidate	Party	Status	Contributions	Net Expenditures	Payments	Vote Count	Notes
Molinaro, James	C,R,RL	Participant	\$545,087	\$1,437,355	\$870,033	51,517	5
O'Donovan, Jerome	D,WF	Participant	\$351,242	\$999,778	\$647,350	45,763	6
			AD American Dre		Green Harmony		r Children First ty of Ethics and Traditior
			C Conservative	s nak	Independence		publican
			D Democratic	L	Liberal		jht To Life
* Incumbent			F Freedom	LIB	Libertarian	S Soc	cialist
# Indicates a high spending r		ed bonus matching	FRUN Friends Unite	ed M	Marijuana Green	TRP Re	publicratic
+ Indicates a small campaign			FU Fusion Indep	endent MA	Manhattan Alliance	WF Wo	rking Family
N/A Indicates no filing from the		t mat amplicable	FUSP Fusion			***	rking ruining



Borough President	Borough: Staten	Island		Net	Net	CFB			
Candidate	Party	Status	Con		Expenditure		Vote Cou	nt	Notes
Straniere, Robert	I	Participant		\$138,395	\$427,701	\$288,388	5,57	1	5
Walker, John	L	Participant		\$11,577	\$56,293	\$44,748	1,18	8	6
Total			\$	1,046,301	\$2,921,127	\$1,850,519	104,03	9	
Borough President	Borough: Bronx			N 1 4		0==			
	_			Net	Net	CFB			
Candidate	Party	Status	Con	tributions	Expenditure	s Payments	Vote Cou	nt	Notes
Brawley, Kevin	С	Non-Participant		+	+	N/A	3,13	1	4
Carrion, Jr., Adolfo	D,WF	Participant		\$521,880	\$1,008,437	\$408,736	108,68	0	5
Justice, Aaron	R	Non-Participant		N/A	N/A	N/A	23,00	7	2
Law, Ronald	L	Participant		\$11,464	\$9,940	-	2,18	3	6
Total				\$533,344	\$1,018,377	\$408,736	137,00	1	
City Council	District: 01			Net	Net	CFB			
Candidate	Party	Status			Expenditure		Vote Cou	nt	Notes
Chin, Margaret	L	Participant		\$98,886	\$262,255	\$164,123	4,17	8	5
Chin, Rockwell	WF	Participant		\$142,476	\$365,061	\$166,683	3,21	6	5
Gerson, Alan	D	Participant		\$173,042	\$324,861	\$165,783	12,20	9	5
Hui, Kwong	GP,I	Participant		\$53,767	\$193,131	\$142,973	2,93	4	5
			AD	American Drea	am GP	Green	OCFP	Our Children	First
				Better Schools	НА	R Harmony	PET	,	s and Tradition
				Conservative	1	Independence	R	Republican	
			D F	Democratic	L	Liberal Libertarian	RL S	Right To Life Socialist	
* Incumbent			•	Freedom	LIE				
	non-participant triggered b	onus matching	FRIIN	Friends United	4 M	Mariinana Green	IKA	Republicration	•
* Incumbent # Indicates a high spending r + Indicates a small campaign		onus matching	FRUN FU	Friends United Fusion Indepe		Marijuana Green Manhattan Alliance	TRP WF	Republicration Working Fam	



City Council	District: 01		Net	Net	CFB		
Candidate	Party	Status	Contributions	Expenditures	Payments	Vote Count	Notes
Kaufman, Jordan	R	Participant	+	+	-	3,349	3,6
Total			\$468,171	\$1,145,308	\$639,562	25,886	
City Council	District: 02						
			Net	Net	CFB		
Candidate	Party	Status	Contributions	Expenditures	Payments	Vote Count	Notes
Golub, Jay	I,R	Participant	\$14,046	\$29,040	\$19,900	9,046	6
Lopez, Margarita *	D,WF	Participant	\$62,619	\$201,395	\$143,682	24,702	5
Total			\$76,665	\$230,435	\$163,582	33,748	
City Council	District: 03						
			Net	Net	CFB		
Candidate	Party	Status	Contributions	Expenditures	Payments	Vote Count	Notes
Bouchard, Michelle	I,R	Participant	\$40,814	\$107,584	\$65,704	10,037	
Quinn, Christine *	D,WF	Participant	\$33,160	\$30,465	-	29,694	
Total			\$73,974	\$138,049	\$65,704	39,731	
City Council	District: 04						
•			Net	Net	CFB		
Candidate	Party	Status	Contributions	Expenditures	Payments	Vote Count	Notes
Jereski, Robert	GP	Non-Participant	\$5,585	\$1,919	N/A	422	
			AD American Dro	eam GP	Green	OCFP Our Child	ren First
			BS Better School	s HAR	Harmony	PET Party of E	thics and Tradition
			C Conservative	1	Independence	R Republica	n
			D Democratic	L	Liberal	RL Right To	Life
* Incumbent			F Freedom	LIB	Libertarian	S Socialist	
	ng non-participant triggered	d bonus matching	FRUN Friends Unite	ed M	Marijuana Green	TRP Republic	
+ Indicates a small campa	-	not applicable	FU Fusion Indep		Manhattan Alliance	WF Working I	amily
IN/A indicates no filing fro	m the candidate or amount	пот аррисавіе	FUSP Fusion	MRP	Marijuana Reform	<u>Data as</u>	of April 30, 200



City Council	District: 04		Net	Net	CFB		
Candidate	Party	Status	Contributions		_	Vote Cou	nt Notes
	-			•			
Karako, Jak	LIB	Non-Participant	\$34,960	\$14,483	N/A	363	3
Moskowitz, Eva *	D,I,L	Participant	\$207,850	\$352,213	\$150,500	28,450	5
Viest, Nicholas	R	Participant	\$28,911	\$79,160	\$58,488	15,028	6
Total			\$277,306	\$447,775	\$208,988	44,269	•
City Council	District: 05		Net	Not	CFB		
O P 1.4.		01-1		Net		V . (. O .	N
Candidate	Party	Status	Contributions	Expenditure	s Payments	Vote Cou	nt Notes
Lesczynski, James	LIB	Participant	\$1,951	\$1,951	-	428	3
Miller, Alan Gifford *	D,L,WF	Non-Participant	\$68,750	\$61,429	N/A	28,402	2
Strougo, Robert	I,R	Non-Participant	\$10,195	\$20,864	N/A	13,23	3
Total			\$80,896	\$84,244	-	42,068	3
City Council	District: 06		Net	Mari	CFB		
0 !! !		01-1		Net		V . (. O .	N
Candidate	Party	Status	Contributions	Expenditure	s Payments	Vote Cou	nt Notes
Brewer, Gale	D,GP,L,WF	Participant	\$139,352	\$189,078	\$150,700	33,62	7 5
Herz, David	R	Participant	\$2,700	\$2,351	-	9,364	4 6
Lewis, Anna	1	Participant	\$42,853	\$136,880	\$77,112	1,490	5 5
Snyder, Gary	LIB	Participant	\$5,095	\$1,322	\$19,124	478	3 1,6
Total			\$190,000	\$329,631	\$246,936	44,96	5
			AD American D	ream GP	Green	OCFP	Our Children First
			BS Better School		R Harmony	PET	Party of Ethics and Traditio
			C Conservative		Independence	R	Republican
* Incumbent		D Democratic F Freedom	L Lie	Liberal B Libertarian	RL S	Right To Life Socialist	
# Indicates a high spending non-participant triggered bonus matching			FRUN Friends Uni		Marijuana Green	TRP	Republicratic
+ Indicates a small campaign			FU Fusion Inde		•	• •	
	m the candidate or amount	not applicable	FUSP Fusion	MR			Working Family
					•		Data as of April 30, 20




City Council	District: 07		Net	Nat		CFB			
Candidate	Party	Status	Contributions	Net Expendite	ıres	Payments	Vote Cou	nt	Notes
	larty			•					
Cox, Allen	l LID	Non-Participant	N/A		N/A	N/A	36		2
Draves, Greg	LIB	Non-Participant	+		+	N/A	26		4
Jackson, Robert	D,WF	Participant	\$73,149	\$159,		\$93,750	19,55		5
Sipra, Faisal	R	Non-Participant	N/A		N/A	N/A	1,97	3	2
Torres, Mario	L	Participant	\$118,726	\$194,	860	\$75,350	1,47	9	5
Total			\$191,875	\$353,8	393	\$169,100	23,64	1	
City Council	District: 08		Not			050			
			Net	Net		CFB			
Candidate	Party	Status	Contributions	Expendit	ures	Payments	Vote Cou	nt	Notes
De Martino, George	R	Non-Participant	N/A		N/A	N/A	2,48	7	2
Falcon-Lopez, Miriam	I,L	Participant	\$5,575	\$2,	650	-	1,26	8	1,6
Reed, Philip *	D,WF	Participant	\$99,852	\$201,	737	\$150,700	18,59	6	5
Total			\$105,427	\$204,3	387	\$150,700	22,35	1	
City Council	District: 09								
			Net	Net		CFB			
Candidate	Party	Status	Contributions	Expendit	ures	Payments	Vote Cou	nt	Notes
McCleary, Michelle	I	Participant	-		-	-	87	4	6
Olave, Michelle	LIB	Non-Participant	N/A		N/A	N/A	65	7	2
Perkins, Bill *	D,WF	Participant	\$75,920	\$172,	652	\$121,650	25,37	5	5
			AD American Dr	eam	GP	Green	OCFP	Our Children	First
			BS Better Schoo	ls	HAR	Harmony	PET	Party of Ethic	cs and Tradition
			C Conservative		1	Independence	R	Republican	
* Incumbent			D Democratic		L	Liberal	RL	Right To Life)
* Incumbent # Indicates a high spending non-participant triggered bonus matching			F Freedom		LIB	Libertarian	S Socialist TRP Republicratic		_
+ Indicates a migh spending non-participant triggered bonds matching + Indicates a small campaign			FRUN Friends Unit		M	Marijuana Green Manhattan Alliance	•		
I/A Indicates a small campaign I/A Indicates no filing from the candidate or amount not applicable			FU Fusion Indep FUSP Fusion	endent	MA MRP	Marijuana Reform	VVF	Working Fan	iiiy
J			. Ooi Tusion		IVIIXI	marijaana Kololili		Data as of	April 30, 20

Data as of April 30, 2002



APPENDIX C TOTALS FOR CANDIDATES APPEARING ON THE GENERAL ELECTION BALLOT

City Council	District: 09		Net	Net	CFB		
Candidate	Party	Status		s Expenditures		Vote Cou	nt Notes
Walker, Willie	R	Participant	\$7,307	\$8,510	-	2,286	5 5
Total			\$83,227	\$181,162	\$121,650	29,192	2
City Council	District: 10		Net	Net	CFB		
Candidate	Party	Status	Contribution	s Expenditures	s Payments	Vote Cou	nt Notes
Martinez, Miguel	D,L	Participant	\$104,605	\$231,295	\$231,295 \$128,786		4 5
Puello, Giovanni	1	Participant	\$25,109	\$80,575	\$50,852	457	7 5
Rexach, Nilda Luz	R	Non-Participant	-	\$485	N/A	2,055	5
Rodriguez, Ydanis	WF	Participant	\$71,973	\$189,390	\$115,618	1,294	4 5
Total			\$201,687	\$501,745	\$295,256	16,180)
City Council	District: 11		Net	Net	CFB		
Candidate	Party	Status	Contribution			Vote Cou	nt Notes
Imprescia, Richard	C,R	Participant	\$3,125	\$1,448	-	5,320) 6
Koppell, G Oliver	D	Participant	\$74,275	\$206,891	\$148,090	20,519	9 5
Total			\$77,400	\$208,339	\$148,090	25,839)
* Incumbent			AD American BS Better Schi C Conservati D Democration	ools HAF ve I C L	Green R Harmony Independence Liberal	PET R RL	Our Children First Party of Ethics and Tradition Republican Right To Life
r incumbent # Indicates a high spending non-participant triggered bonus matching			F Freedom	LIB M	Libertarian	S TRP	Socialist Republicratic
+ Indicates a small campa		a solias matering	FRUN Friends U FU Fusion Ind		Marijuana Green Manhattan Alliance	WF	Working Family
	N/A Indicates no filing from the candidate or amount not applicable			•	P Marijuana Reform		Data as of Assail 20, 20



City Council	District: 12		Net	Net	CFB		
Candidate	Party	Status	Contributions	Expenditures		Vote Cour	nt Notes
Brooks, Curtis	C,I	Participant	\$530	\$216	-	1,089	1,6
Seabrook, Larry	D	Participant	\$40,381	\$124,003	\$83,186	19,017	5
Taylor, Tina	R	Non-Participant	N/A	N/A	N/A	2,771	2
Total			\$40,911	\$124,219	\$83,186	22,877	,
City Council	District: 13		Net	Net	CFB		
Candidate	Party	Status	Contributions	Expenditures	Payments	Vote Cour	nt Notes
Provenzano, Madeline *	D	Non-Participant	\$194,305	\$83,014	N/A	16,192	. 5
Wilson, John	C,I,R	Participant	\$10,795	\$11,406	-	8,317	6
Total			\$205,100	\$94,420	-	24,509)
City Council	District: 14		Net	Net	CFB		
Candidate	Party	Status	Contributions	Expenditures		Vote Cour	nt Notes
Alamo, Agustin	C,FUSP	Participant	\$7,175	\$32,195	\$27,440	439	5
Baez, Maria	D	Participant	\$54,245	\$128,128	\$90,262	8,465	
Draper, Brian	R	Non-Participant	N/A	N/A	N/A	1,131	2
Villaverde, Sergio	I	Participant	\$11,965	\$7,888	-	372	. 5
Total			\$73,385	\$168,211	\$117,702	10,407	,
			AD American Dre	am GP	Green	OCEP	Our Children First
			BS Better Schools		Harmony		Party of Ethics and Tradition
			C Conservative	1	Independence	R	Republican
* Incumbent			D Democratic	L	Liberal	RL	Right To Life
			F Freedom	LIB	Libertarian	S	Socialist
# Indicates a high spending		FRUN Friends Unite	d M	Marijuana Green		Republicratic	
+ Indicates a small campaign N/A Indicates no filing from the candidate or amount not applicable			FU Fusion Indepe		Manhattan Alliance	WF	Working Family
WA muicates no ming from	the candidate of amount	пот аррисавіе	FUSP Fusion	MRP	Marijuana Reform		Data as of April 30, 20



City Council	District: 15		Net		Net	CFB			
Candidate	Party	Status	Contributi	ons Exr	ุ Net enditures		Vote Cou	ınt	Notes
Malavolta, Luana	R	Non-Participant		/A	N/A	N/A	1.12	22	2
Ortiz, Jr., Edwin	C,I	Participant	\$14,4		\$5,888	\$46,752	86		5
Rivera, Joel *	D	Participant	\$47,2		\$112,666	\$70,444	9,22	-	5
Total			\$61,7	07	\$118,554	\$117,196	11,20	8	
City Council	District: 16		Net		Net	CFB			
Candidate	Party	Status	Contributi	ons Exp	enditures	Payments	Vote Cou	ınt	Notes
Agosto, Jonathan	R	Non-Participant	\$1,7	20	-	N/A	93	37	
Benjamin, Michael	GP,WF	Participant	\$61,8	78	\$157,407	\$108,226	73	37	5
Curry, Anthony	C,I	Participant	\$13,5	02	\$9,265	-	52	20	5
Foster, Helen	D	Participant	\$97,6	18	\$196,604	\$131,798	11,50	8	5
Total			\$174,7	18	\$363,276	\$240,024	13,70	2	
City Council	District: 17		Nat		N	CFB			
Candidate	Party	Status	Net Contributi	one Evr	Net enditures		Vote Cou	ınt	Notes
				•		•			
McManus, Patrick	С	Non-Participant		/A	N/A	N/A	15		2
Perez, Aida	R D	Non-Participant		/A	N/A	N/A	1,39		2
Serrano, Jose	<u> </u>	Participant	\$75,4		\$138,477	\$75,160	12,82		5
Total			\$75,4	15	\$138,477	\$75,160	14,37	2	
			AD Americ	an Dream	GP	Green	OCFF	Our Children	n First
			BS Better S	chools	HAR	Harmony	PET	•	cs and Traditio
		C Conserv	ative	1	Independence	R	Republican		
* Incumbent # Indicates a high spending non-participant triggered bonus matching			D Democr		L	Liberal	RL	Right To Life	e
			F Freedo		LIB	Libertarian	S	Socialist	
# Indicates a riigh spending non-participant triggered bonds matching + Indicates a small campaign			FRUN Friends		M	Marijuana Green	TRP	Republicrati	
WA Indicates a small campaign WA Indicates no filing from the candidate or amount not applicable				ndependen		Manhattan Alliance	WF	Working Fan	niiy
MA HIGHES HO HILLY HO	on the candidate of aniouni	i not applicable	FUSP Fusion		MRP	Marijuana Reform		Data as of	f April 30, 20



City Council	District: 18						
			Net	Net	CFB		
Candidate	Party	Status	Contributions	Expenditures	Payments	Vote Count	Notes
Diaz, Ruben	D	Non-Participant	\$98,818	\$122,909	N/A	13,505	5
Flores, Dalia	LIB	Non-Participant	+	+	N/A	256	4
Murphy, Lorraine	R	Non-Participant	+	+	N/A	2,254	4
Newmark, William	С	Non-Participant	+	+	N/A	215	4
Rodriguez, Elizabeth	GP	Participant	\$10,495	\$35,112	\$31,685	456	5
Total			\$109,313	\$158,021	\$31,685	16,686	
City Council	District: 19		Net	Net	CFB		
0		0 1 = 1			_	V. 1. 0 1	Nister
Candidate	Party	Status	Contributions	Expenditures	Payments	Vote Count	Notes
Avella, Tony	D	Participant	\$139,250	\$288,485	\$150,520	16,644	5
Cheliotes, Arthur	WF	Participant	\$146,955	\$279,937	\$75,350	539	5
lannece, Jerry	L	Participant	\$35,500	\$129,503	\$104,602	672	5
Saffran, Dennis	C,I,R	Participant	\$56,890	\$133,182	\$75,350	16,229	6
Total			\$378,595	\$831,107	\$405,822	34,084	_
City Council	District: 20				0==		
			Net	Net	CFB		
Candidate	Party	Status	Contributions	Expenditures	Payments	Vote Count	Notes
Flores-Vazquez, Martha	I	Participant	\$14,700	\$55,670	\$39,476	1,068	6
Graziano, Paul	GP	Participant	\$7,576	\$34,869	\$27,320	1,294	5
			AD American Dre	eam GP	Green	OCFP Our C	hildren First
			BS Better School	s HAR	Harmony	•	of Ethics and Tradition
			C Conservative	1	Independence		blican
* Incumbent			D Democratic	L	Liberal	•	To Life
# Indicates a high spending	non-participant triggere	d bonus matching	F Freedom FRUN Friends Unite	LIB ed M	Libertarian Marijuana Green		blicratic
+ Indicates a small campaign		.	FU Fusion Indep		Manhattan Alliance		ing Family
N/A Indicates no filing from	the candidate or amount	t not applicable	FUSP Fusion				
					•	<u>Data</u>	as of April 30, 20



City Council	District: 20		Net	Net	CFB		
Candidate	Party	Status		Expenditures		Vote Count	Notes
Liu, John	D,L,WF	Participant	\$210,650	\$359,064	\$150,520	10,971	5
Walsh, Ryan	C,R	Participant	\$7,925	\$7,666	-	6,538	6
Total			\$240,851	\$457,269	\$217,316	19,871	
City Council	District: 21		Net	Net	CFB		
Candidate	Party	Status		Expenditures		Vote Count	Notes
Monserrate, Hiram	D,GP,L,WF	Participant	\$87,656	\$154,871	\$74,430	8,847	5
Total			\$87,656	\$154,871	\$74,430	8,847	
City Council	District: 22		Net	Net	CFB		
Candidate	Party	Status	Contributions	Expenditures	Payments	Vote Count	Notes
Ciafone, John	L	Participant	\$14,665	\$17,936	-	1,946	5
Kann, Gerald	GP	Participant	\$2,388	\$2,148	-	604	6
Mascitti, Michael	1	Participant	\$2,960	\$2,978	-	286	6
Vallone, Jr., Peter	C,D	Participant	\$135,135	\$256,280	\$114,910	11,975	5
Vassos, Sandra	R	Participant	\$101,305	\$99,275	\$68,234	6,137	6
Total			\$256,453	\$378,617	\$183,144	20,948	
			AD American Dr		Green		ur Children First
			BS Better Schoo		Harmony		arty of Ethics and Tradition epublican
			C Conservative D Democratic	ı L	Independence Liberal		ight To Life
* Incumbent			F Freedom	LIB	Libertarian		ocialist
# Indicates a high spendi	ng non-participant triggered	bonus matching	FRUN Friends Unit		Marijuana Green		epublicratic
+ Indicates a small campa	-		FU Fusion Indep		Manhattan Alliance		orking Family
N/A Indicates no filing fro	om the candidate or amount	not applicable	FUSP Fusion	MRP	Marijuana Reform	<u></u>	Data as of April 30, 200



City Council	District: 23		Net	Net	CFB		
Candidate	Party	Status	Contributions	Expenditures		Vote Count	Notes
Sica, Philip	C,I,R,RL	Participant	\$6,078	\$20,996	\$14,632	9,414	6
Weprin, David	D,L,WF	Participant	\$123,955	\$271,858	\$145,850	21,101	5
Total			\$130,033	\$292,854	\$160,482	30,515	
City Council	District: 24		Net	Net	СГВ		
Candidate	Party	Status	Contributions	Expenditures	Payments	Vote Count	Notes
Gennaro, James	D	Participant	\$115,341	\$250,711	\$133,614	15,675	5
Grodenchik, Barry	WF	Participant	\$97,960	\$180,463	\$147,626	1,785	5
Zett, Lori	GP	Participant	\$35	-	-	348	6
Total			\$213,336	\$431,174	\$281,240	17,808	
City Council	District: 25		Net	Net	CFB		
Candidate	Party	Status	Contributions			Vote Count	Notes
Goft, Barton	GP	Non-Participant	+	+	N/A	342	4
Schultheis, Magdalena	1	Participant	\$17,140	\$53,582	\$38,088	934	5
Sears, Helen	D	Participant	\$72,300	\$187,516	\$117,394	10,346	5
Van Bramer, James	WF	Participant	\$66,879	\$167,137	\$133,146	891	5
Total			\$156,319	\$408,235	\$288,628	12,513	
			AD American Dre	eam GP	Green	OCFP Our	Children First
			BS Better Schools	s HAR	! Harmony		y of Ethics and Traditio
			C Conservative	l	Independence	•	ublican
* Incumbent			D Democratic F Freedom	L	Liberal	•	nt To Life ialist
# Indicates a high spending	non-participant triggered	d bonus matching	F Freedom FRUN Friends Unite	LIB ed M	Libertarian Marijuana Green		ublicratic
+ Indicates a small campaig		· · · · · · · · · · · · · · · · · · ·	FU Fusion Indepe		Manhattan Alliance	•	king Family
N/A Indicates no filing from	the candidate or amount	not applicable	FUSP Fusion		Marijuana Reform		ta as of April 30, 20



City Council	District: 26			Net	Net	CFB			
Candidate	Party	Status	Con		Expenditures		Vote Cou	ınt	Notes
Eagan, Ann	GP	Participant		\$3,113	\$3,007	-	93	37	6
Gioia, Eric	D,WF	Participant		\$122,411	\$238,965	\$116,946	12,96	57	5
Total				\$125,524	\$241,972	\$116,946	13,90)4	
City Council	District: 27			Net	Net	CFB			
Candidate	Party	Status	Con	tributions	Expenditures	s Payments	Vote Cou	ınt	Notes
Comrie, Leroy	D	Participant		\$87,570	\$145,286	\$71,388	18,08	1 1	5
Jenkins, Cynthia	1	Participant		\$1,825	\$575	-	1,80	8	6
McKay, Ed	HAR	Participant		\$1,592	\$2,326	-	48	6	6
Morgan, Ishmael	R	Participant		\$7,757	\$29,417	\$21,800	1,60	0	6
Total				\$98,744	\$177,604	\$93,188	21,97	'5	
City Council	District: 28			Net	Net	CFB			
Candidate	Party	Status	Con		Expenditures		Vote Cou	ınt	Notes
Andrews, Jr., Anthony	L	Participant		\$64,850	\$150,439	\$88,736	2,75	9	5
Jenkins, Patrick	WF	Participant		\$21,848	\$5,762	-	25	52	1,6
Jennings, Jr., Allan	D	Participant		\$19,113	\$31,155	\$41,344	12,40	3	5
Jodha, Rameshwar	R	Participant		\$23,604	\$36,374	-	1,63	5	6
Marchant, Garth	FUSP	Participant		\$39,596	\$150,009	\$110,086	34	3	5
			AD	American Drea	am GP	Green	OCFP	Our Children Firs	t
			BS	Better Schools	НАГ	R Harmony	PET	Party of Ethics ar	d Tradition
				Conservative	1	Independence	R	Republican	
* Incumbent			D	Democratic	L	Liberal	RL	Right To Life	
# Indicates a high spending	non-participant triggere	d honus matching	F	Freedom	LIB	Libertarian	S TRP	Socialist Republicratic	
+ Indicates a small campaig		a somas matering	FRUN FU	Friends United Fusion Independent		Marijuana Green Manhattan Alliance	WF	Working Family	
N/A Indicates no filing from		not applicable		Fusion		Marijuana Reform	VVI	orking rainity	
· ·		• •	. 551	. 251011	WIKI	a. ijaana Roioiiii		Data as of Ap	<u>ril 30, 20</u>



City Council	District: 28		Net	Net	CFB		
Candidate	Party	Status	Contributions	Expenditures	Payments	Vote Coun	t Notes
Singh, Inderjit	I	Participant	\$18,875	\$29,159	-	319	6
Total			\$187,886	\$402,898	\$240,166	17,711	
City Council	District: 29		Net	Net	CFB		
Candidate	Party	Status	Contributions	Expenditures	Payments	Vote Coun	t Notes
Chwat, Norbert	С	Non-Participant	\$7,547	\$7,649	N/A	618	,
Evans, Jeanette	GP	Participant	\$1,745	\$1,732	-	363	6
Katz, Melinda	D,L,WF	Participant	\$156,378	\$212,040	\$150,700	17,605	5
Lobo, Rene	R	Participant	\$28,789	\$78,500	\$52,672	7,825	6
Tiraco, Joseph	1	Participant	\$1,573	\$1,760	-	267	1,6
Total			\$196,032	\$301,681	\$203,372	26,678	
City Council	District: 30		Net	Net	CFB		
Candidate	Party	Status	Contributions			Vote Coun	t Notes
Crowley, Elizabeth	D,WF	Participant	\$115,125	\$163,518	\$145,096	9,298	1,5
Gallagher, Dennis	C,R,RL	Participant	\$77,588	\$153,652	\$75,350	13,620	6
Pereira, Sharian	GP	Non-Participant	N/A	N/A	N/A	211	2
Total			\$192,713	\$317,170	\$220,446	23,129	
			AD American Dr	eam GP	Green	OCFP (Our Children First
			BS Better School	ls HAR	. Harmony		Party of Ethics and Traditio
			C Conservative	<u>l</u>	Independence		Republican
* Incumbent			D Democratic F Freedom	L	Liberal		Right To Life Socialist
	ng non-participant triggere	d bonus matching	F Freedom FRUN Friends Unit	LIB ed M	Libertarian Marijuana Green		Socialist Republicratic
+ Indicates a small campa		.	FU Fusion Indep		Manhattan Alliance		Working Family
N/A Indicates no filing fro	m the candidate or amount	not applicable	FUSP Fusion	MRP			Data as of April 30, 20



City Council	District: 31				055		
Condidata	D. A	Ctatus	Net	Net	CFB	Vata Carra	4 Notes
Candidate	Party	Status	Contributions	Expenditures	Payments	Vote Coun	t Notes
Brown, Everly	FUSP,R	Participant	\$21,500	\$20,454	-	2,104	6
Lewis, Edward	L	Participant	\$8,881	\$38,840	\$30,720	241	5
O'Neal, Rosalind	I	Non-Participant	-	-	N/A	470	
Pena, Francisco	GP	Non-Participant	N/A	N/A	N/A	158	2
Sanders, Jr., James	D,WF	Participant	\$49,685	\$109,242	\$60,152	17,444	5
Total			\$80,066	\$168,536	\$90,872	20,417	_
City Council	District: 32		Net	Nier	CFB		
0 111.		•		Net	_		
Candidate	Party	Status	Contributions	Expenditures	Payments	Vote Coun	t Notes
Addabbo, Joseph	D	Participant	\$119,156	\$264,940	\$146,409	15,126	5
Ariola, JoAnn	C,R,WF	Participant	\$36,749	\$151,174	\$69,816	11,492	6
Baxter, John	1	Non-Participant	N/A	N/A	N/A	425	2
Curran, Robert	GP	Participant	+	+	-	405	1,3,6
Total			\$155,905	\$416,114	\$216,225	27,448	
City Council	District: 33						
			Net	Net	CFB		
Candidate	Party	Status	Contributions	Expenditures	Payments	Vote Coun	t Notes
Burkiewicz, Alfred	С	Non-Participant	N/A	N/A	N/A	693	2
Cohn, Steven	L	Participant	\$317,459	\$159,838	\$147,160	1,330	5
			AD American Dro	eam GP	Green	OCFP (Our Children First
			BS Better School	s HAR	Harmony	PET I	Party of Ethics and Tradition
			C Conservative	1	Independence		Republican
* Incumbent			D Democratic	L	Liberal		Right To Life
	ng non-participant triggere	d honus matching	F Freedom FRUN Friends Unite	LIB M	Libertarian		Socialist Republicratic
+ Indicates a small campa		a zoao matoming	FRUN Friends Unite FU Fusion Indep		Marijuana Green Manhattan Alliance		Norking Family
N/A Indicates no filing from	-	t not applicable	FUSP Fusion				
					•	<u>. 1</u>	<u>Data as of April 30, 20</u>



City Council	District: 33		Not		N. 4	CFB			
Condidate	D. A	Ctatus	Net		Net		Vota Car	4	Notes
Candidate	Party	Status	Contributio	ons Exp	enditures	Payments	Vote Cou	Int	Notes
Diamondstone, Kenneth	WF	Participant	\$50,25	59	\$141,544	\$94,946	1,08	7	5
Seeman, Craig	GP,I	Participant	\$10,21	2	\$43,332	\$31,632	2,38	4	6
Yassky, David	D	Participant	\$86,28	39	\$224,857	\$150,700	16,67	2	5
Total			\$464,21	9	\$569,571	\$424,438	22,16	6	_
City Council	District: 34		Net		Net	CFB			
Candidate	Party	Status	Contribution	ns Exn	net enditures	Payments	Vote Cou	ınt	Notes
	C,RL					N/A			110103
Mercado, Julio	FUSP	Non-Participant	\$4,83		\$4,927		58		•
Miranda, Anthony	D,I	Participant	\$30,50		\$29,620	- #450,202	1,21		6
Reyna, Diana	D,i L	Participant	\$71,39		\$216,887	\$150,302	12,07		5
Vazquez, Jorge		Non-Participant	N/	A	N/A	N/A	19		2
Total			\$106,73	32	\$251,434	\$150,302	14,06	8	
City Council	District: 35		Net		NI-4	CFB			
Condidata	D. A	Ctatus			Net		Vote Cou	4	Notes
Candidate	Party	Status	Contributio		enditures	Payments	vote Cot	ınt	Notes
Davis, James	D	Participant	\$45,38	30	\$129,543	\$84,882	13,12	9	5
James, Letitia	WF	Participant	\$97,98	30	\$177,261	\$75,350	9,76	2	5
Wai, Sidique	I,L	Participant	\$24,01	5	\$86,795	\$62,184	70	7	1,5
Total			\$167,37	' 5	\$393,599	\$222,416	23,59	8	
			AD America	n Dream	GP	Green	OCFP	Our Children	First
			BS Better So	hools	HAR	Harmony	PET	,	s and Tradition
			C Conserva		Į	Independence	R	Republican	
* Incumbent			D Democra		L	Liberal	RL	Right To Life	
* Incumbent # Indicates a high spending	non-narticinant triggere	d honus matching	F Freedon		LIB	Libertarian	S	Socialist	
+ Indicates a small campaign		u bonus matering	FRUN Friends FU Fusion I		M : MA	Marijuana Green Manhattan Alliance	TRP WF	Republicration Working Fam	
N/A Indicates no filing from		not applicable	FUSP Fusion	ndependent	. IVIA MRP		VVI	_	-
-								Data as of	April 30, 20



City Council	District: 36		Net	Net	CFB		
Candidate	Party	Status		Expenditures	_	Vote Count	Notes
Kinard, Stanley	ı	Participant	\$1,010	\$555	-	676	1,6
Taylor, Richard	L	Non-Participant	N/A	N/A	N/A	467	2,5
Vann, Albert	D	Participant	\$85,504	\$153,495	\$75,200	14,840	5
Total			\$86,514	\$154,050	\$75,200	15,983	
City Council	District: 37		Net	Net	CFB		
Candidate	Party	Status	Contributions	Expenditures	Payments	Vote Count	Notes
Alonso, Miguel	I	Participant	\$9,539	\$46,323	\$36,801	712	5
Dilan, Erik	D	Participant	\$50,629	\$131,470	\$80,904	8,229	5
Martin, Yolanda	FRUN	Participant	\$4,167	\$1,260	-	373	6
Taveras, Germania	С	Participant	\$63,176	\$87,553	-	177	6
Total			\$127,511	\$266,606	\$117,705	9,491	
City Council	District: 38		Net	Net	CFB		
Candidate	Party	Status	Contributions			Vote Count	Notes
Davis, Harris	L	Non-Participant	N/A	N/A	N/A	250	2
Martinez, George	I	Participant	\$25,775	\$31,415	-	1,984	
Rodriguez, Angel *	D	Participant	\$42,760	\$116,640	\$75,350	11,764	
			AD American Dr	eam GP	Green	OCFP Ou	ır Children First
			BS Better School	s HAR	Harmony		rty of Ethics and Tradition
			C Conservative	1	Independence		epublican
* Incumbent			D Democratic F Freedom	L	Liberal		ght To Life ocialist
mounibont	non-participant triggere	d bonus matching	FRUN Friends Unit	LIB ed M	Libertarian Marijuana Green		epublicratic
# Indicates a high spending				cu IVI	walijualia Ulttii	11/1 1/7	
# Indicates a high spending + Indicates a small campaig		-	FU Fusion Indep	endent MA	Manhattan Alliance		orking Family



City Council	District: 38		Net	Net	CFB		
Candidate	Party	Status	Contributions	Expenditures	Payments	Vote Count	Notes
Silver, Leonard	C,R	Non-Participant	N/A	N/A	N/A	2,697	2
Total			\$68,535	\$148,055	\$75,350	16,695	
City Council	District: 39						
			Net	Net	CFB		
Candidate	Party	Status	Contributions	Expenditures	Payments	Vote Count	Notes
Bell, Robert	R	Non-Participant	N/A	N/A	N/A	4,299	2
Clancy, Jr., Edward	С	Non-Participant	N/A	N/A	N/A	528	2
DeBlasio, Bill	D	Participant	\$174,313	\$295,310	\$126,330	18,131	5
Mattera, Gloria	GP	Participant	\$9,729	\$40,357	\$31,704	2,563	6
Total			\$184,042	\$335,667	\$158,034	25,521	
City Council	District: 40						
			Net	Net	CFB		
Candidate	Party	Status	Contributions	Expenditures	Payments	Vote Count	Notes
Clarke, Yvette	D,L	Participant	\$68,933	\$145,159	\$74,460	12,240	5
Cook, Kenneth	С	Participant	N/A	N/A	-	175	1,6
Poisson, Lola	I	Participant	\$31,905	\$49,812	-	1,152	6
Vernet, Jean	WF	Participant	\$57,926	\$125,634	\$70,664	474	1,5
Total			\$158,764	\$320,605	\$145,124	14,041	
			AD American Dro	eam GP	Green	OCFP Our C	hildren First
			BS Better School		Harmony		of Ethics and Traditio
			C Conservative	I	Independence	R Repu	blican
			D Democratic	L	Liberal	•	To Life
* Incumbent			F Freedom	LIB	Libertarian	S Socia	
# Indicates a high spending		d bonus matching	FRUN Friends Unite		Marijuana Green	•	blicratic
+ Indicates a small campaid N/A Indicates no filing from	•	not applicable	FU Fusion Indep		Manhattan Alliance	WF Worki	ng Family
ivia muicaies no ming non	i the candidate of amound	not applicable	FUSP Fusion	MRP	Marijuana Reform		as of April 30, 20



City Council	District: 41		Net	Net	CFB		
Candidate	Party	Status	Contributions	Expenditures	Payments	Vote Coun	t Notes
Boyland, Tracy *	D,I	Non-Participant	\$43,640	\$49,540	N/A	14,787	
Total			\$43,640	\$49,540	-	14,787	
City Council	District: 42		Net	Net	CFB		
Candidate	Party	Status	Contributions	Expenditures	Payments	Vote Coun	t Notes
Barron, Charles	D,WF	Participant	\$47,284	\$135,511	\$88,010	14,548	5
Moseley, Walter	R	Non-Participant	N/A	N/A	N/A	1,030	2
Smith-Parker, Amelia	С	Non-Participant	N/A	N/A	N/A	114	2
Wooten, Donald	1	Participant	\$10,848	\$15,898	-	397	5
Total			\$58,132	\$151,409	\$88,010	16,089	
City Council	District: 43						
			Net	Net	CFB		
Candidate	Party	Status	Contributions	Expenditures	Payments	Vote Coun	t Notes
Golden, Martin *	C,I,R	Participant	\$222,055	\$295,119	\$75,350	17,211	6
Seminara, Joanne	D,GP,L,WF	Participant	\$143,439	\$296,434	\$150,700	12,240	5
Total			\$365,494	\$591,553	\$226,050	29,451	
			AD American Dro BS Better School		Green Harmony	PET I	Our Children First Party of Ethics and Tradition
			C Conservative	1	Independence		Republican
* In a			D Democratic	L	Liberal	RL I	Right To Life

^{*} Incumbent

[#] Indicates a high spending non-participant triggered bonus matching

⁺ Indicates a small campaign

N/A Indicates no filing from the candidate or amount not applicable

HAR Harmony
I Independence
L Liberal
LIB Libertarian
M Marijuana Green
MA Manhattan Alliance
MRP Marijuana Reform

PET Party of Ethics and Tradition
R Republican
RL Right To Life
S Socialist
TRP Republicratic
WF Working Family




City Council	District: 44		Mari	N	OFP		
On the Park		2 (3)	Net	Net	CFB	V. 1. 0.	N. A.
Candidate	Party	Status	Contributions	Expenditures	Payments	Vote Cou	nt Notes
Felder, Simcha	D	Participant	\$88,010	\$234,769	\$150,700	13,592	2 5
Miller, Robert	L	Participant	\$82,559	\$217,876	\$135,118	2,542	2 5
Spirgel, Samuel	С	Participant	\$36,546	\$133,101	\$97,454	1,097	7 5
Total			\$207,115	\$585,746	\$383,272	17,231	<u> </u>
City Council	District: 45		Net	Net	CFB		
Candidate	Dortu	Status	Contributions	Expenditures		Vote Cou	nt Notes
	Party			•	Payments	vote Coul	
Emmanuel, Emest	L	Non-Participant	N/A	N/A	N/A	263	3 2,5
Grupico, Sal	C,R	Non-Participant	\$4,041	\$3,793	N/A	1,396	5
Stewart, Kendall	D,I	Participant	\$56,075	\$132,036	\$75,350	16,330	5
Total			\$60,116	\$135,829	\$75,350	17,989	9
City Council	District: 46		Net	Net	CFB		
Candidate	Party	Status	Contributions	Expenditures	Payments	Vote Cou	nt Notes
				•			
Evangelista, Carmine	R	Non-Participant	N/A	N/A	N/A	6,364	
Fidler, Lewis	D	Participant	\$76,106	\$215,375	\$139,930	17,734	
Greenwood, Doreen	C	Participant	\$37,625	\$123,286	\$78,932	2,049	
Taliaferro, Phyllis	I	Participant	+	+	-	555	5 1,3,6
			AD American Dro	eam GP	Green	OCFP	Our Children First
			BS Better School		Harmony	PET	Party of Ethics and Tradition
			C Conservative	I	Independence	R	Republican
*1 1			D Democratic	L	Liberal	RL	Right To Life
* Incumbent	non narticipant triaggers	d honus matchina	F Freedom	LIB	Libertarian	S	Socialist
# Indicates a high spending+ Indicates a small campaig		u bonus matening	FRUN Friends Unit		Marijuana Green	TRP	Republicratic
N/A Indicates no filing from		not applicable	FU Fusion Indep FUSP Fusion		Manhattan Alliance Marijuana Reform	WF	Working Family
		rr	i dar i daloli	WIKE	manjuana Kelonii		Data as of April 30, 20



City Council	District: 46		Net	Net	CFB		
Candidate	Party	Status	Contributions			Vote Cou	nt Notes
Weir, Elias	L	Participant	\$1,885	\$1,755	-	340) 6
Total			\$115,616	\$340,416	\$218,862	27,042	2
City Council	District: 47						
•			Net	Net	CFB		
Candidate	Party	Status	Contributions	Expenditures	Payments	Vote Cou	nt Notes
Gutnik, Oleg	C,R	Participant	\$58,332	\$185,406	\$90,908	10,067	7 5
Hochhauser, Joseph	I,WF	Participant	\$12,767	\$37,686	\$25,020	440	5
Recchia, Domenic	D	Participant	\$60,864	\$176,387	\$119,378	12,458	5
Sanchez, Cynthia	GP	Participant	+	+	-	289	1,3,6
Singer, Pat	L	Participant	\$22,768	\$78,115	\$61,324	392	2 5
Total			\$154,731	\$477,594	\$296,630	23,646	<u> </u>
City Council	District: 48		Net	Net	CFB		
Candidate	Party	Status	Contributions			Vote Cou	nt Notes
Herschaft, Allen	PET	Non-Participant	\$5,182	\$3,611	N/A	439)
Nelson, Michael *	D,L	Participant	\$27,187	\$90,481	\$63,168	18,065	5
Thompson, Herman	R	Non-Participant	N/A	N/A	N/A	4,947	7 2
Walters, Stephen	С	Non-Participant	N/A	N/A	N/A	432	2 2
Total			\$32,369	\$94,092	\$63,168	23,883	3
			AD American Dr	eam GP	Green	OCFP	Our Children First
			BS Better Schoo	Is HAR	? Harmony	PET	Party of Ethics and Tradition
			C Conservative	I	Independence	R	Republican
*			D Democratic	L	Liberal	RL	Right To Life
* Incumbent # Indicates a high spendin	ig non-participant triggere	d honus matching	F Freedom	LIB	Libertarian	S	Socialist
+ Indicates a mall campai		u bolius iliatelliliy	FRUN Friends Unit FU Fusion Indep		Marijuana Green Manhattan Alliance	TRP WF	Republicratic Working Family
N/A Indicates no filing from		not applicable	FU Fusion Indep	pendent MA MRP		VVF	WOINING FAIRING
		rr · · · ·	i USI i usivii	WIKE	wai yuana Kelonii		Data as of April 30, 20



City Council	District: 49		Net	Net	CFB		
Candidate	Party	Status		Net Expenditures	Payments	Vote Count	Notes
Cammarata, Joseph	C,R,RL	Participant	\$24,711	\$93,856	\$73,868	10,890	6
McMahon, Michael	D,WF	Participant	\$179,450	\$329,527	\$150,700	15,882	5
Roecker, Susan	GP	Non-Participant	N/A	N/A	N/A	123	2
Rose, Deborah	L	Participant	\$58,210	\$156,385	\$132,466	4,798	5
Total			\$262,371	\$579,768	\$357,034	31,693	
City Council	District: 50		Net	Net	CFB		
Candidate	Party	Status		Expenditures	Payments	Vote Count	Notes
Hikind, Libby	D,I,L,WF	Participant	\$65,241	\$167,502	\$112,238	9,137	5
Mahler, Carl	GP	Non-Participant	Ψ00,241 N/A	WA	N/A	9,137	2
Oddo, James *	C,R,RL	Participant	\$88,235	\$163,077	\$75,350	19,157	6
 Total		•	\$153,476	\$330,579	\$187,588	28,425	_
City Council	District: 51						
•			Net	Net	CFB		
Candidate	Party	Status	Contributions	Expenditures	Payments	Vote Count	Notes
Bardel, Henry	GP,I,L	Non-Participant	N/A	N/A	N/A	499	2
Lanza, Andrew	C,R,RL	Participant	\$43,185	\$139,725	\$97,352	26,044	5
			AD American Drea		Green	OCFP Our C	
			BS Better Schools	HAR	Harmony	•	of Ethics and Tradition
			C Conservative D Democratic	I L	Independence Liberal	•	blican To Life
* Incumbent			F Freedom	LIB	Libertarian	S Socia	
# Indicates a high spendir	ng non-participant triggere	d bonus matching	FRUN Friends United		Marijuana Green		blicratic
+ Indicates a small campa		and and Bank	FU Fusion Indeper		Manhattan Alliance	WF Worki	ng Family
N/A indicates no filing fro	m the candidate or amount	пот аррисавіе	FUSP Fusion	MRP	Marijuana Reform	5.4	as of April 30, 20



City Council	District: 51		Net	Net	CFB		
Candidate	Party	Status	Contributions	Expenditures	Payments	Vote Count	Notes
Moran, Janey	D,WF	Participant	\$29,660	\$79,030	\$56,284	9,824	6
Total			\$72,845	\$218,755	\$153,636	36,367	
Total			\$110,493,523	\$132,688,661	\$26,947,794	5,709,726	

AD	American Dream	GP	Green	OCFP	Our Children First
BS	Better Schools	HAR	Harmony	PET	Party of Ethics and Tradition
С	Conservative	1	Independence	R	Republican
D	Democratic	L	Liberal	RL	Right To Life
F	Freedom	LIB	Libertarian	S	Socialist
FRUN	Friends United	M	Marijuana Green	TRP	Republicratic
FU	Fusion Independent	MA	Manhattan Alliance	WF	Working Family
FUSP	Fusion	MRP	Marijuana Reform		

^{*} Incumbent
Indicates a high spending non-participant triggered bonus matching
+ Indicates a small campaign
N/A Indicates no filing from the candidate or amount not applicable



Click here to return to main menu

Notes for Appendix C

The notes below correspond to numbers under the column heading "Notes" (far right) in Appendix C of the NYC Campaign Finance Board's 2001 PER.

- 1. Candidate did not file all required statements with the NYC Campaign Finance Board.
- 2. All required NYC Board of Elections filings were unavailable when the data were compiled.
- 3. Candidate certified minimal activity with the NYC Campaign Finance Board.
- 4. Candidate certified minimal activity with the NYC Board of Elections.
- 5. Candidate was in a primary.
- 6. Candidate was eligible for the primary spending limit.

APPENDIX D CONTRIBUTIONS AND OTHER RECEIPTS

Candidate	Itemized Contributions	Unitemized Contributions	Refunds	Net Contributions	Misc. Receipts	Funds From Prior Elections	Total
Mayor							
Badillo, Herman	\$565,026	-	\$21,355	\$543,671	-	\$875	\$544,546
Ferrer, Fernando	\$5,661,730	-	\$250,349	\$5,411,381	\$689,517	-	\$6,100,898
Golding, Kenneth	-	-	-	-	-	-	-
Green, Mark	\$11,466,967	-	\$234,425	\$11,232,542	\$675,148	-	\$11,907,690
Hevesi, Alan	\$7,732,861	\$331	\$551,938	\$7,181,254	\$445,870	=	\$7,627,124
Kramer, Kenny	\$16,590	-	-	\$16,590	-	=	\$16,590
Leighton, Thomas	\$500	-	-	\$500	\$2	-	\$502
Spitz, George	\$6,029	-	-	\$6,029	-	-	\$6,029
Vallone, Peter	\$4,935,561	-	\$191,256	\$4,744,305	\$213,613	-	\$4,957,918
Willebrand, Julia	\$8,678	-	\$20	\$8,658	-	-	\$8,658
Total	\$30,393,942	\$331	\$1,249,343	\$29,144,930	\$2,024,150	\$875	\$31,169,955
Public Advocate							
Colon, Willie	-	-	-	-	-	-	-
DiBrienza, Stephen	\$737,554	-	\$7,740	\$729,814	\$50,000	-	\$779,814
Flaxman, Sheila	\$1,812	-	-	\$1,812	\$152	-	\$1,964
Freed, Kathryn	\$549,239	-	\$25,275	\$523,964	\$3,557	-	\$527,521
Gotbaum, Betsy	\$1,771,192	-	\$7,250	\$1,763,942	\$1,099,233	=	\$2,863,175
Siegel, Norman	\$574,065	-	\$1,550	\$572,515	\$578,842	=	\$1,151,357
Stringer, Scott	\$1,189,434	-	\$34,225	\$1,155,209	\$11,620	-	\$1,166,829
Total	\$4,823,296	-	\$76,040	\$4,747,256	\$1,743,404	-	\$6,490,660
Comptroller							
Berman, Herbert	\$1,854,202	-	\$53,850	\$1,800,352	\$29,063	-	\$1,829,415
Thompson, Jr., William	\$1,922,725	\$2,987	\$55,540	\$1,870,172	\$401,601	-	\$2,271,773
Total	\$3,776,927	\$2,987	\$109,390	\$3,670,524	\$430,664	-	\$4,101,188
Borough President							
Carrion, Jr., Adolfo	\$530,945	\$1,300	\$10,365	\$521,880	\$4,397	-	\$526,277
Eisland, June	\$268,408	- -	\$2,225	\$266,183	\$185,923	\$217,863	\$669,969
Espada, Jr., Pedro	\$124,552	-	\$1,000	\$123,552	-	· -	\$123,552
Fields, C Virginia	\$575,623	-	\$20,205	\$555,418	\$283	-	\$555,701



APPENDIX D CONTRIBUTIONS AND OTHER RECEIPTS

Candidate	Itemized Contributions	Unitemized Contributions	Refunds	Net Contributions	Misc. Receipts	Funds From Prior Elections	Total
Borough President					•		
Fields, Jessie	\$66,166	-	-	\$66,166	_	_	\$66,166
Fisher, Kenneth	\$1,009,682	-	\$28,340	\$981,342	\$868	-	\$982,210
Gadson, Jeanette	\$294,706	-	\$5,860	\$288,846	-	-	\$288,846
Gresser, Carol	\$448,386	-	\$3,100	\$445,286	_	-	\$445,286
Law, Ronald	\$11,464	-	-	\$11,464	_	-	\$11,464
Leffler, Sheldon	\$190,113	\$316	\$2,350	\$188,079	\$133	-	\$188,212
Maio, Danniel	\$10,392	· -	\$10	\$10,382	-	-	\$10,382
Markowitz, Marty	\$594,701	-	\$4,225	\$590,476	\$5,000	-	\$595,476
Marshall, Helen	\$476,054	\$368	\$5,425	\$470,997	-	-	\$470,997
Molinaro, James	\$551,423	· -	\$6,336	\$545,087	\$500	-	\$545,587
Nunes-Ueno, Paulo	\$1,200	\$1,985	-	\$3,185	-	-	\$3,185
O'Donovan, Jerome	\$348,696	\$3,891	\$1,345	\$351,242	\$1,639	-	\$352,881
Stabile, Alfonso	\$103,809	-	\$6,100	\$97,709	\$20	-	\$97,729
Straniere, Robert	\$140,095	-	\$1,700	\$138,395	\$162,556	-	\$300,951
Walker, John	\$11,577	-	-	\$11,577	-	-	\$11,577
Williams-Pereira, Dorothy	\$596	-	-	\$596	-	\$65	\$661
Total	\$5,758,588	\$7,860	\$98,586	\$5,667,862	\$361,319	\$217,928	\$6,247,109
City Council							
Aboulafia, Sandy	\$19,295	-	-	\$19,295	-	-	\$19,295
Adams, Jackie	\$24,140	-	\$125	\$24,015	\$25	-	\$24,040
Addabbo, Joseph	\$120,131	-	\$975	\$119,156	-	\$2,040	\$121,196
Alamo, Agustin	\$7,175	-	-	\$7,175	\$13	-	\$7,188
Allen, William	\$26,960	-	\$20	\$26,940	-	-	\$26,940
Alleyne, Alithia	\$14,595	-	\$75	\$14,520	-	-	\$14,520
Alonso, Miguel	\$9,539	-	-	\$9,539	\$54	-	\$9,593
Andrews, Jr., Anthony	\$64,700	\$1,072	\$922	\$64,850	-	-	\$64,850
Ariola, JoAnn	\$36,849	-	\$100	\$36,749	-	-	\$36,749
Atwood King, Elizabeth	\$9,332	-	-	\$9,332	-	\$4,000	\$13,332
Avella, Tony	\$140,925	-	\$1,675	\$139,250	\$2,780	-	\$142,030
Bader, Paul	\$68,385	-	\$500	\$67,885	-	-	\$67,885
Baez, Maria	\$56,370	-	\$2,125	\$54,245	-	-	\$54,245



APPENDIX D CONTRIBUTIONS AND OTHER RECEIPTS

Candidate	Itemized Contributions	Unitemized Contributions	Refunds	Net Contributions	Misc. Receipts	Funds From Prior Elections	Total
City Council							
Banks, Steven	\$108,368	-	\$300	\$108,068	-	-	\$108,068
Barron, Charles	\$49,275	-	\$1,991	\$47,284	\$447	-	\$47,731
Bastone, Terry	\$15,011	-	\$25	\$14,986	-	-	\$14,986
Benjamin, Michael	\$63,783	\$45	\$1,950	\$61,878	\$500	-	\$62,378
Bernace, Victor	\$16,963	-	-	\$16,963	-	-	\$16,963
Bilal, Aziz	\$13,868	-	\$35	\$13,833	-	-	\$13,833
Blake, James	\$31,947	-	\$20	\$31,927	-	-	\$31,927
Bloodsaw, Daryl	\$16,789	-	\$425	\$16,364	\$103	-	\$16,467
Bouchard, Michelle	\$40,814	-	-	\$40,814	\$53	-	\$40,867
Brewer, Gale	\$139,452	-	\$100	\$139,352	-	-	\$139,352
Brook Krasny, Alec	\$25,139	-	\$350	\$24,789	-	-	\$24,789
Brooks, Curtis	\$530	-	-	\$530	-	-	\$530
Brown, Everly	\$21,750	-	\$250	\$21,500	-	-	\$21,500
Brown, Michael	\$7,715	-	\$25	\$7,690	-	-	\$7,690
Cammarata, Joseph	\$24,746	-	\$35	\$24,711	\$628	-	\$25,339
Carroll, John	\$65,554	-	\$110	\$65,444	-	-	\$65,444
Castellanos, Francesca	\$5,635	-	-	\$5,635	-	-	\$5,635
Cermeli, Robert	\$20,844	-	-	\$20,844	-	-	\$20,844
Chan, Louisa	\$14,468	-	\$538	\$13,930	-	-	\$13,930
Cheliotes, Arthur	\$146,955	-	-	\$146,955	-	-	\$146,955
Chen, Ethel	\$80,290	-	\$120	\$80,170	-	-	\$80,170
Chin, Margaret	\$99,436	-	\$550	\$98,886	\$10	-	\$98,896
Chin, Rockwell	\$145,201	-	\$2,725	\$142,476	-	-	\$142,476
Chou, Evergreen	\$3,414	-	\$5	\$3,409	-	-	\$3,409
Ciafone, John	\$14,665	-	-	\$14,665	-	-	\$14,665
Clarke, Amanda	\$30,626	-	\$700	\$29,926	-	-	\$29,926
Clarke, Yvette	\$70,841	-	\$1,908	\$68,933	\$403	-	\$69,336
Cohn, Steven	\$319,298	-	\$1,839	\$317,459	-	-	\$317,459
Comrie, Leroy	\$88,260	-	\$690	\$87,570	-	-	\$87,570
Conley, Jr., Joseph	\$87,891	-	\$850	\$87,041	-	-	\$87,041
Cooper-Gregory, Helen	\$34,204	-	\$835	\$33,369	\$173	-	\$33,542
Crowley, Elizabeth	\$116,830	-	\$1,705	\$115,125	-	-	\$115,125
Curran, Robert	-	-	-	-	-	-	-



APPENDIX D CONTRIBUTIONS AND OTHER RECEIPTS

(DATA FOR PARTICIPANTS ONLY)

Candidate	Itemized Contributions	Unitemized Contributions	Refunds	Net Contributions	Misc. Receipts	Funds From Prior Elections	Total
City Council							
Curry, Anthony	\$7,613	\$5,939	\$50	\$13,502	-	(50)	\$13,452
Davis, James	\$46,530	-	\$1,150	\$45,380	\$18	-	\$45,398
DeBlasio, Bill	\$179,913	-	\$5,600	\$174,313	\$466	-	\$174,779
Del Giorno, Jon	\$144,319	-	\$5,420	\$138,899	-	-	\$138,899
Del Villar, Angel	\$29,528	-	\$1,470	\$28,058	-	-	\$28,058
DeMarco Jr., Alexander	\$8,990	-	-	\$8,990	-	-	\$8,990
Diamondstone, Kenneth	\$50,259	-	-	\$50,259	-	-	\$50,259
Dilan, Erik	\$51,049	-	\$420	\$50,629	-	-	\$50,629
Dotson, Heyward	-	-	-	-	-	-	-
Doukas, Peter	\$37,300	-	\$1,750	\$35,550	\$2,500	-	\$38,050
Eagan, Ann	\$3,113	-	-	\$3,113	-	-	\$3,113
Espada, Pedro	\$19,546	-	-	\$19,546	-	-	\$19,546
Evans, Jeanette	\$1,745	-	-	\$1,745	-	-	\$1,745
Faison, Barbara	\$6,949	-	-	\$6,949	-	-	\$6,949
Falcon-Lopez, Miriam	\$5,575	-	-	\$5,575	-	-	\$5,575
Farrell, Matthew	\$83,215	\$275	\$50	\$83,440	-	-	\$83,440
Felder, Simcha	\$89,030	-	\$1,020	\$88,010	\$76,007	-	\$164,017
Fidler, Lewis	\$76,106	-	-	\$76,106	\$3	-	\$76,109
Flores-Vazquez, Martha	\$14,740	-	\$40	\$14,700	-	-	\$14,700
Foley, Ronald	-	-	-	-	-	-	-
Foster, Helen	\$105,658	-	\$8,040	\$97,618	-	-	\$97,618
Frank, John	\$39,196	-	\$200	\$38,996	-	-	\$38,996
Fratta, John	\$70,205	\$20	\$1,000	\$69,225	-	-	\$69,225
Fullard, Henrietta	\$8,894	-	-	\$8,894	-	-	\$8,894
Gallagher, Dennis	\$79,478	-	\$1,890	\$77,588	-	-	\$77,588
Gangemi, Ursula	\$15,335	-	\$300	\$15,035	-	-	\$15,035
Gennaro, James	\$119,873	-	\$4,532	\$115,341	\$50	-	\$115,391
Gerson, Alan	\$178,092	-	\$5,050	\$173,042	-	-	\$173,042
Gioia, Eric	\$122,411	-	-	\$122,411	-	-	\$122,411
Golden, Martin	\$227,176	-	\$5,121	\$222,055	\$192	-	\$222,247
Golub, Jay	\$14,146	-	\$100	\$14,046	-	-	\$14,046
Gonzalez-Jarrin, Aida	\$39,521	-	\$310	\$39,211	\$2,949	-	\$42,160
Graziano, Paul	\$7,576	-	-	\$7,576	-	-	\$7,576



APPENDIX D **CONTRIBUTIONS AND OTHER RECEIPTS**

(DATA FOR PARTICIPANTS ONLY)

	Itemized	Unitemized		Net	Misc.	Funds From	
Candidate	Contributions	Contributions	Refunds	Contributions	Receipts	Prior Elections	Total
City Council							
Greco, Jr., Rudolph	\$44,849	-	\$625	\$44,224	-	-	\$44,224
Greenwood, Doreen	\$38,245	-	\$620	\$37,625	-	-	\$37,625
Grodenchik, Barry	\$99,060	-	\$1,100	\$97,960	-	-	\$97,960
Gutnik, Oleg	\$58,332	-	-	\$58,332	\$2,500	-	\$60,832
Haber, Jason	\$48,249	\$165	\$10	\$48,404	-	-	\$48,404
Hammerman, Craig	\$32,390	\$1	\$100	\$32,291	-	-	\$32,291
Hernandez, Louis	\$23,492	-	\$700	\$22,792	-	-	\$22,792
Herz, David	\$2,700	-	-	\$2,700	-	\$425	\$3,125
Hikind, Libby	\$66,641	-	\$1,400	\$65,241	\$256	-	\$65,497
Hochhauser, Joseph	\$12,807	\$10	\$50	\$12,767	-	-	\$12,767
Howell, Carol	\$3,427	-	\$50	\$3,377	-	-	\$3,377
Hoylman, Brad	\$244,994	-	\$259	\$244,735	-	-	\$244,735
Hughes, Michael	\$5,430	-	-	\$5,430	-	-	\$5,430
Hui, Kwong	\$56,087	\$100	\$2,420	\$53,767	\$498	-	\$54,265
Hunter, Robert	\$11,525	-	-	\$11,525	-	-	\$11,525
Hylton, Christian	\$54,825	-	\$2,500	\$52,325	-	-	\$52,325
lannece, Jerry	\$35,500	-	-	\$35,500	-	-	\$35,500
Imprescia, Richard	\$3,125	-	-	\$3,125	-	-	\$3,125
Jackson, Gregory	\$43,330	-	\$2,300	\$41,030	-	-	\$41,030
Jackson, Robert	\$74,599	-	\$1,450	\$73,149	-	-	\$73,149
James, Letitia	\$99,430	-	\$1,450	\$97,980	\$1,190	-	\$99,170
Jannaccio, Richard	\$12,295	-	-	\$12,295	\$24	-	\$12,319
Jefferson, Charlotte	\$31,405	-	\$1,500	\$29,905	-	\$4,155	\$34,060
Jeffries-El, Joseph	\$18,295	-	-	\$18,295	-	-	\$18,295
Jenkins, Cynthia	\$1,825	-	-	\$1,825	-	-	\$1,825
Jenkins, Patrick	\$21,848	-	-	\$21,848	-	-	\$21,848
Jennings, Jr., Allan	\$19,263	-	\$150	\$19,113	-	\$10	\$19,123
Jodha, Rameshwar	\$23,604	-	-	\$23,604	\$653	-	\$24,257
Jorge, Chris	\$23,368	-	\$115	\$23,253	\$31	-	\$23,284
Kann, Gerald	\$2,388	-	-	\$2,388	-	-	\$2,388
Katz, Melinda	\$160,078	-	\$3,700	\$156,378	-	-	\$156,378
Kaufman, Jordan	-	-	-	-	-	-	-
Kearney, Michael	\$59,895	-	-	\$59,895	-	-	\$59,895



APPENDIX D CONTRIBUTIONS AND OTHER RECEIPTS

Candidate	Itemized Contributions	Unitemized Contributions	Refunds	Net Contributions	Misc. Receipts	Funds From Prior Elections	Total
City Council							
Kinard, Stanley	\$1,010	-	-	\$1,010	-	-	\$1,010
Koppell, G Oliver	\$74,575	-	\$300	\$74,275	\$400	-	\$74,675
Lanza, Andrew	\$43,585	-	\$400	\$43,185	-	-	\$43,185
Lasher, Susan	\$40,244	-	\$500	\$39,744	-	-	\$39,744
Lesczynski, James	\$1,971	-	\$20	\$1,951	-	-	\$1,951
Levine, Mark	\$112,459	-	\$50	\$112,409	-	-	\$112,409
Levy, Abraham	\$34,913	\$921	\$1,680	\$34,154	\$743	-	\$34,897
Lewis, Anna	\$42,903	-	\$50	\$42,853	\$180	-	\$43,033
Lewis, Edward	\$8,981	-	\$100	\$8,881	-	-	\$8,881
Lewis, Prince	-	-	-	<u>-</u>	-	-	-
Liu, John	\$217,350	-	\$6,700	\$210,650	-	-	\$210,650
Lizardo, Roberto	\$58,420	-	\$1,150	\$57,270	\$320	-	\$57,590
Lobo, Rene	\$28,789	-	-	\$28,789	-	-	\$28,789
Lopez, Margarita	\$64,019	-	\$1,400	\$62,619	-	-	\$62,619
Luciano, Felipe	\$54,254	-	\$2,590	\$51,664	-	-	\$51,664
Marchant, Garth	\$39,596	-	-	\$39,596	-	-	\$39,596
Martin, Yolanda	\$4,167	-	-	\$4,167	-	-	\$4,167
Martinez, George	\$25,775	-	-	\$25,775	-	-	\$25,775
Martinez, Juan	\$87,930	-	\$600	\$87,330	-	=	\$87,330
Martinez, Miguel	\$106,755	-	\$2,150	\$104,605	-	-	\$104,605
Mascitti, Michael	\$2,960	-	-	\$2,960	-	-	\$2,960
Mateo, Heriberto	\$28,662	-	\$160	\$28,502	-	-	\$28,502
Mattera, Gloria	\$9,729	-	-	\$9,729	\$311	-	\$10,040
McCleary, Michelle	-	-	-	-	-	-	-
McKay, Ed	\$1,592	-	-	\$1,592	\$245	-	\$1,837
McMahon, Michael	\$180,640	-	\$1,190	\$179,450	-	-	\$179,450
Miller, Robert	\$83,459	-	\$900	\$82,559	-	-	\$82,559
Miranda, Anthony	\$31,216	-	\$710	\$30,506	\$4,000	-	\$34,506
Monserrate, Hiram	\$79,276	\$8,755	\$375	\$87,656	-	-	\$87,656
Montano, Armando	\$79,200	\$250	\$3,550	\$75,900	-	-	\$75,900
Moran, Janey	\$29,680	-	\$20	\$29,660	-	-	\$29,660
Morgan, Ishmael	\$7,937	-	\$180	\$7,757	-	-	\$7,757
Morillo, Pedro	\$8,709	-	-	\$8,709	-	-	\$8,709



APPENDIX D CONTRIBUTIONS AND OTHER RECEIPTS

(DATA FOR PARTICIPANTS ONLY)

Candidate	Itemized Contributions	Unitemized Contributions	Refunds	Net Contributions	Misc. Receipts	Funds From Prior Elections	Total
City Council							
Morisete-Romero, Victor	\$84,973	-	\$250	\$84,723	\$6,156	-	\$90,879
Moskowitz, Eva	\$210,350	-	\$2,500	\$207,850	\$245	-	\$208,095
Nelson, Michael	\$27,187	-	-	\$27,187	\$150	-	\$27,337
Norman, Edward	\$107,217	\$810	\$610	\$107,417	-	\$2,244	\$109,661
O'Malley, Patrick	\$43,918	-	\$275	\$43,643	-	-	\$43,643
Oddo, James	\$88,635	-	\$400	\$88,235	-	-	\$88,235
Ortiz, Jr., Edwin	\$14,479	-	\$60	\$14,419	-	-	\$14,419
Palmer, Samuel	\$61,737	-	\$342	\$61,395	-	-	\$61,395
Park, Terence	\$66,123	-	\$4,050	\$62,073	-	-	\$62,073
Parker, Kevin	\$67,235	-	\$650	\$66,585	-	-	\$66,585
Perez, Richard	\$31,909	-	\$825	\$31,084	-	-	\$31,084
Perkins, Bill	\$77,670	-	\$1,750	\$75,920	-	-	\$75,920
Pina, Tirso	\$8,625	-	-	\$8,625	-	-	\$8,625
Poisson, Lola	\$24,858	\$7,047	-	\$31,905	-	\$3,523	\$35,428
Puello, Giovanni	\$26,144	-	\$1,035	\$25,109	-	-	\$25,109
Pugliese, Anthony	\$75,623	-	\$3,350	\$72,273	\$148	-	\$72,421
Purcell, Frances	\$47,789	\$3,582	\$450	\$50,921	\$1,795	-	\$52,716
Quinn, Christine	\$34,410	-	\$1,250	\$33,160	-	-	\$33,160
Recchia, Domenic	\$60,864	-	-	\$60,864	-	-	\$60,864
Reed, Philip	\$100,677	\$85	\$910	\$99,852	\$21	-	\$99,873
Reich, David	\$34,152	\$1	\$250	\$33,903	\$68,336	-	\$102,239
Reiss, David	\$28,036	-	\$100	\$27,936	\$1,000	-	\$28,936
Reyna, Diana	\$71,935	-	\$540	\$71,395	-	-	\$71,395
Rivera, Joel	\$48,713	\$350	\$1,775	\$47,288	\$3,097	-	\$50,385
Roberts, Edward	\$21,399	-	\$150	\$21,249	-	-	\$21,249
Rodriguez, Angel	\$42,820	-	\$60	\$42,760	-	-	\$42,760
Rodriguez, Elizabeth	\$10,595	-	\$100	\$10,495	-	-	\$10,495
Rodriguez, Ydanis	\$72,973	-	\$1,000	\$71,973	\$2,085	-	\$74,058
Romero, Michelle	\$21,490	-	\$150	\$21,340	\$2,424	-	\$23,764
Rose, Deborah	\$60,080	-	\$1,870	\$58,210	-	-	\$58,210
Rosero, Luis	\$37,076	-	\$650	\$36,426	\$1,742	-	\$38,168
Ruiz, Jr., Israel	\$34,763	-	\$500	\$34,263	-	\$4,960	\$39,223
Rupnarain, Trevor	\$72,352	-	\$4,750	\$67,602	-	-	\$67,602



APPENDIX D CONTRIBUTIONS AND OTHER RECEIPTS

(DATA FOR PARTICIPANTS ONLY)

Candidate	Itemized Contributions	Unitemized Contributions	Refunds	Net Contributions	Misc. Receipts	Funds From Prior Elections	Total
City Council							
Saffran, Dennis	\$56,890	-	-	\$56,890	\$111	-	\$57,001
Sanchez, Cynthia	-	-	-	-	-	-	-
Sanders, Jr., James	\$50,975	-	\$1,290	\$49,685	-	-	\$49,685
Sansivieri, Linda	\$29,480	-	-	\$29,480	-	-	\$29,480
Sauer, Larry	\$22,616	-	\$250	\$22,366	-	-	\$22,366
Saunders, Shirley	\$33,397	\$350	\$1,220	\$32,527	-	-	\$32,527
Saunders, William	\$20,283	-	\$530	\$19,753	-	-	\$19,753
Schulman, Lynn	\$35,893	-	\$900	\$34,993	-	-	\$34,993
Schultheis, Magdalena	\$17,431	-	\$291	\$17,140	-	-	\$17,140
Scissura, Carlo	\$58,509	-	\$335	\$58,174	-	-	\$58,174
Seabrook, Larry	\$42,071	-	\$1,690	\$40,381	-	-	\$40,381
Sears, Helen	\$75,350	-	\$3,050	\$72,300	\$447	-	\$72,747
Seeman, Craig	\$10,212	-	-	\$10,212	\$86	-	\$10,298
Sementilli, Egidio	\$31,742	-	-	\$31,742	-	-	\$31,742
Seminara, Joanne	\$147,049	-	\$3,610	\$143,439	\$1,958	-	\$145,397
Seminerio, John	\$75,865	-	\$3,325	\$72,540	\$1,599	-	\$74,139
Serrano, Jose	\$79,670	\$20	\$4,275	\$75,415	-	-	\$75,415
Sharpe, Wellington	\$23,605	-	\$1,975	\$21,630	\$1,105	-	\$22,735
Shepard, Joyce	\$40,029	-	\$965	\$39,064	\$288	-	\$39,352
Sica, Philip	\$6,078	-	-	\$6,078	\$289	-	\$6,367
Simon, Lew	\$31,280	-	\$500	\$30,780	\$2,000	-	\$32,780
Singer, Pat	\$23,408	-	\$640	\$22,768	-	-	\$22,768
Singh, Inderjit	\$18,875	-	-	\$18,875	-	-	\$18,875
Smith, Larry	\$17,210	-	\$50	\$17,160	-	-	\$17,160
Snyder, Gary	\$5,095	-	-	\$5,095	-	-	\$5,095
Spalter, Laura	\$46,095	-	\$350	\$45,745	-	-	\$45,745
Spencer, Tony	\$21,914	\$150	\$50	\$22,014	-	-	\$22,014
Spirgel, Samuel	\$37,296	-	\$750	\$36,546	-	-	\$36,546
Stavitsky, Inna	\$25,058	-	\$250	\$24,808	\$60	-	\$24,868
Stewart, Kendall	\$56,075	-	-	\$56,075	-	-	\$56,075
Taitt, Samuel	\$30,729	-	-	\$30,729	-	-	\$30,729
Taliaferro, Phyllis	-	-	-	-	-	-	-
Taveras, Germania	\$63,176	-	-	\$63,176	-	-	\$63,176



www.cfb.nyc.ny.us info@cfb.nyc.ny.us

APPENDIX D

CONTRIBUTIONS AND OTHER RECEIPTS (DATA FOR PARTICIPANTS ONLY)

Candidate	Itemized Contributions	Unitemized Contributions	Refunds	Net Contributions	Misc. Receipts	Funds From Prior Elections	Total
City Council							
Thakral, Jairam	\$46,578	-	\$450	\$46,128	\$1,749	-	\$47,877
Tiraco, Joseph	\$1,573	-	-	\$1,573	-	-	\$1,573
Toney, Vaughan	\$37,020	-	\$655	\$36,365	-	-	\$36,365
Toppin, Roger	\$200	-	-	\$200	\$20	-	\$220
Torres, Mario	\$130,811	-	\$12,085	\$118,726	\$3,563	-	\$122,289
Vallone, Jr., Peter	\$137,085	-	\$1,950	\$135,135	\$699	-	\$135,834
Van Bramer, James	\$66,879	-	-	\$66,879	-	-	\$66,879
Vann, Albert	\$105,941	\$3	\$20,440	\$85,504	\$3,372	-	\$88,876
Vargas, Ruben	\$11,705	-	-	\$11,705	-	-	\$11,705
Vassos, Sandra	\$101,905	-	\$600	\$101,305	-	-	\$101,305
Vernet, Jean	\$58,676	-	\$750	\$57,926	-	-	\$57,926
Viest, Nicholas	\$28,911	-	-	\$28,911	-	-	\$28,911
Villaverde, Sergio	\$10,715	\$1,250	-	\$11,965	-	-	\$11,965
Vogel, Mark	\$20,148	-	\$25	\$20,123	\$65	-	\$20,188
Wai, Sidique	\$26,115	-	\$2,100	\$24,015	\$62,221	-	\$86,236
Walker, Willie	\$7,307	-	-	\$7,307	-	-	\$7,307
Walsh, Ryan	\$7,925	-	-	\$7,925	-	-	\$7,925
Wasserman, Abraham	\$12,060	-	-	\$12,060	-	-	\$12,060
Wein, Joseph Funicell	\$21,515	-	-	\$21,515	-	-	\$21,515
Weir, Elias	\$1,885	-	-	\$1,885	-	-	\$1,885
Weprin, David	\$127,880	-	\$3,925	\$123,955	\$1,049	-	\$125,004
Williams, Charles	\$11,725	-	\$20	\$11,705	-	-	\$11,705
Williams, Peter	\$63,470	-	-	\$63,470	-	-	\$63,470
Wilson, Jay	\$5,665	-	-	\$5,665	-	-	\$5,665
Wilson, John	\$10,795	-	-	\$10,795	-	-	\$10,795
Wooten, Donald	\$11,548	-	\$700		-	-	\$10,848
Yassky, David	\$86,739	-	\$450		-	-	\$86,289
Zapiti, Mike	\$46,070	-	\$840		-	-	\$45,230



tel. 212.306.7100 fax 212.306.7143
www.cfb.nyc.ny.us info@cfb.nyc.ny.us

APPENDIX D CONTRIBUTIONS AND OTHER RECEIPTS

Candidate	Itemized Contributions	Unitemized Contributions	Refunds	Net Contributions	Misc. Receipts	Funds From Prior Elections	Total
City Council							
Zett, Lori	\$35	-	-	\$35	-	-	\$35
Total	\$11,675,140	\$31,201	\$215,273	\$11,491,068	\$266,605	\$21,307	\$11,778,980
Total	\$56,427,893	\$42,379	\$1,748,632	\$54,721,640	\$4,826,142	\$240,110	\$59,787,892

40 Rector Street, 7th Floor, New York, NY 10008 tel. 212.306.7100 fax 212.306.7143 www.cfb.nyc.ny.us info@cfb.nyc.ny.us

APPENDIX E CONTRIBUTIONS BY TYPE OF CONTRIBUTOR

					Employ		Politic				Othe				Total Itemized
	Individ	luals	Corpora	tions	Organiza	tions	Commit	tees	Partners	ships	Organiza	tions	Unkne	own	Contributions
Candidate	Total \$	%	Total \$	%	Total \$	%	Total \$	%	Total \$	%	Total \$	%	Total \$	%	Total \$
Mayor															
Badillo, Herman	\$539,431	99.22	-	-	-	-	\$1,000	0.18	\$500	0.09	\$2,740	0.50	-	-	\$543,671
Ferrer, Fernando	\$4,633,013	85.62	\$239,000	4.42	\$21,000	0.39	\$133,400	2.47	\$171,857	3.18	\$202,175	3.74	\$10,936	0.20	\$5,411,381
Golding, Kenneth	-	-	-	-	-		-	-	-		-		-	-	-
Green, Mark	\$10,116,141	90.06	-	-	\$191,875	1.71	\$217,325	1.93	\$232,900	2.07	\$474,301	4.22	-	-	\$11,232,542
Hevesi, Alan	\$6,388,185	88.96	\$107,600	1.50	\$21,875	0.30	\$176,365	2.46	\$239,630	3.34	\$247,268	3.44	-	-	\$7,180,923
Kramer, Kenny	\$12,090	72.88	-	-	-	-	\$4,500	27.12	-	-	-	-	-	-	\$16,590
Leighton, Thomas	-	-	-	-	-	-	-	-	-	-	-	-	\$500	00.00	\$500
Spitz, George	-	-	-	-	-	-	-	-	-	-	-	-	\$6,029	00.00	\$6,029
Vallone, Peter	\$4,069,025	85.77	\$5,000	0.11	\$104,855	2.21	\$169,470	3.57	\$271,660	5.73	\$129,285	2.73	(4,990)	(0.1)	\$4,744,305
Willebrand, Julia	\$8,658	100.00	-	-	-	-	-	-	-	-	-	-	-	-	\$8,658
Total	\$25,766,543	88.41	\$351,600	1.21	\$339,605	1.17	\$702,060	2.41	\$916,547	3.14	\$1,055,769	3.62	\$12,475	0.04	\$29,144,599
Public Advocate															
Colon, Willie	-	-	-	-	-		-	-	-		-		-	-	-
DiBrienza, Stephen	\$625,754	85.74	-	-	\$31,540	4.32	\$49,800	6.82	\$16,050	2.20	\$6,670	0.91	-	-	\$729,814
Flaxman, Sheila	\$1,780	98.23	\$1	0.06	-	-	-	-	-	-	\$31	1.71	-	-	\$1,812
Freed, Kathryn	\$477,964	91.22	-	-	\$4,900	0.94	\$9,150	1.75	\$31,550	6.02	\$400	0.08	-	-	\$523,964
Gotbaum, Betsy	\$1,714,442	97.19	-	-	\$1,000	0.06	\$12,250	0.69	\$17,700	1.00	\$18,550	1.05	-	-	\$1,763,942
Siegel, Norman	\$521,311	91.06	-	-	\$6,250	1.09	\$18,350	3.21	\$3,575	0.62	\$23,029	4.02	-	-	\$572,515
Stringer, Scott	\$927,909	80.32	-	-	\$17,450	1.51	\$120,125	10.40	\$77,268	6.69	\$12,457	1.08	-	-	\$1,155,209
Total	\$4,269,160	89.93	\$1	0.00	\$61,140	1.29	\$209,675	4.42	\$146,143	3.08	\$61,137	1.29	-	-	\$4,747,256
Comptroller															
Berman, Herbert	\$1,547,322	85.95	-	-	\$49,700	2.76	\$72,800	4.04	\$49,300	2.74	\$81,230	4.51	-	-	\$1,800,352

APPENDIX E CONTRIBUTIONS BY TYPE OF CONTRIBUTOR

(DATA FOR PARTICIPANTS ONLY)

					Employ	ee	Politic	cal			Othe	er		٦	Total Itemized
	Individ	duals	Corpora	tions	Organiza	tions	Commit	tees	Partners	ships	Organiza	tions	Unkno	wn	Contributions
Candidate	Total \$	%	Total \$	%	Total \$	%	Total \$	%	Total \$	%	Total \$	%	Total \$	%	Total \$
Comptroller															
Thompson, Jr., William	\$1,399,642	74.96	-	-	\$17,600	0.94	\$110,850	5.94	\$104,098	5.58	\$234,995	12.59	-	-	\$1,867,185
Total	\$2,946,964	80.35	-	-	\$67,300	1.84	\$183,650	5.01	\$153,398	4.18	\$316,225	8.62	-	-	\$3,667,537
Borough President															
Carrion, Jr., Adolfo	\$407,955	78.37	-	-	\$1,150	0.22	\$41,790	8.03	\$49,035	9.42	\$20,650	3.97	-	-	\$520,580
Eisland, June	\$217,036	81.54	\$18,868	7.09	\$3,500	1.31	\$16,209	6.09	\$5,350	2.01	\$5,220	1.96	-	-	\$266,183
Espada, Jr., Pedro	\$120,752	97.73	-	-	-	-	\$2,500	2.02	\$300	0.24	-	-	-	-	\$123,552
Fields, C Virginia	\$425,738	76.65	-	-	\$22,550	4.06	\$30,425	5.48	\$4,425	0.80	\$72,280	13.01	-	-	\$555,418
Fields, Jessie	\$66,066	99.85	-	-	-	-	-	-	\$100	0.15	-	-	-	-	\$66,166
Fisher, Kenneth	\$864,342	88.08	\$18,225	1.86	\$6,525	0.66	\$31,350	3.19	\$33,900	3.45	\$27,000	2.75	-	-	\$981,342
Gadson, Jeanette	\$240,081	83.12	-	-	\$13,425	4.65	\$17,700	6.13	\$13,955	4.83	\$3,685	1.28	-	-	\$288,846
Gresser, Carol	\$426,461	95.77	-	-	\$1,650	0.37	\$3,825	0.86	\$6,700	1.50	\$6,650	1.49	-	-	\$445,286
Law, Ronald	\$11,464	100.00	-	-	-	-	-	-	-	-	-	-	-	-	\$11,464
Leffler, Sheldon	\$167,992	89.47	\$7,649	4.07	\$750	0.40	\$4,400	2.34	\$840	0.45	\$5,657	3.01	\$475	0.25	\$187,763
Maio, Danniel	\$9,382	90.37	-	-	-	-	\$1,000	9.63	-	-	-	-	-	-	\$10,382
Markowitz, Marty	\$558,336	94.56	-	-	\$950	0.16	\$10,965	1.86	\$4,415	0.75	\$15,810	2.68	-	-	\$590,476
Marshall, Helen	\$347,322	73.80	\$7,200	1.53	\$16,965	3.60	\$73,260	15.57	\$5,545	1.18	\$20,337	4.32	-	-	\$470,629
Molinaro, James	\$521,990	95.76	-	-	-	-	\$14,697	2.70	\$5,050	0.93	\$3,350	0.61	-	-	\$545,087
Nunes-Ueno, Paulo	\$1,200	100.00	-	-	-	-	-	-	-	-	-	-	-	-	\$1,200
O'Donovan, Jerome	\$278,727	80.24	\$3,689	1.06	\$12,710	3.66	\$45,765	13.18	\$4,245	1.22	\$2,215	0.64	-	-	\$347,351
Stabile, Alfonso	\$83,189	85.14	\$5,850	5.99	\$700	0.72	\$9,545	9.77	\$1,545	1.58	(3,650)	(3.7)	\$530	0.54	\$97,709
Straniere, Robert	\$120,045	86.74	-	-	\$700	0.51	\$14,250	10.30	\$2,750	1.99	\$650	0.47	-	-	\$138,395
Walker, John	\$11,577	100.00	-	-	-	-	-	-	-	-	-	-	-	-	\$11,577
Williams-Pereira, Dorothy	\$596	100.00	-	-	-	-	-	-	-	-	-	-	-	-	\$596
Total	\$4,880,251	86.22	\$61,481	1.09	\$81,575	1.44	\$317,681	5.61	\$138,155	2.44	\$179,854	3.18	\$1,005	0.02	\$5,660,002

40 Rector Street, 7th Floor, New York, NY 10006 tel. 212.306.7100 fax 212.306.7143 www.cfb.nyc.ny.us info@cfb.nyc.ny.us

APPENDIX E CONTRIBUTIONS BY TYPE OF CONTRIBUTOR

(DATA FOR PARTICIPANTS ONLY)

	Individ	luals	Corpora	tions	Employ Organiza		Politic Commit		Partners	hins	Othe Organiza		Unkno		otal Itemized Contributions
Candidate	Total \$	%	Total \$	%	Total \$	%	Total \$	%	Total \$	м %	Total \$	%	Total \$	%	Total \$
City Council															
Aboulafia, Sandy	\$15,670	81.21	_	_	\$1,100	5.70	\$2,500	12.96	-	-	\$25	0.13	-	_	\$19,295
Adams, Jackie	\$21,140	88.03	_	-	\$500	2.08	\$2,050	8.54	-	-	\$325	1.35	-	-	\$24,015
Addabbo, Joseph	\$79,461	66.69	_	-	\$6,500	5.46	\$29,300	24.59	\$3,695	3.10	\$200	0.17	-	-	\$119,156
Alamo, Agustin	\$7,175	100.00	-	-	-	-	-	-	-	-	-	-	-	-	\$7,175
Allen, William	\$26,840	99.63	-	-	-	-	-	-	-	-	\$100	0.37	-	-	\$26,940
Alleyne, Alithia	\$14,520	100.00	-	-	-	-	-	-	-	-	-	-	-	-	\$14,520
Alonso, Miguel	\$9,539	100.00	-	-	-	-	-	-	-	-	-	-	-	-	\$9,539
Andrews, Jr., Anthony	\$39,499	61.93	\$75	0.12	\$500	0.78	\$11,125	17.44	\$300	0.47	\$12,279	19.25	-	-	\$63,778
Ariola, JoAnn	\$36,249	98.64	-	-	-	-	\$500	1.36	-	-	-	-	-	-	\$36,749
Atwood King, Elizabeth	\$7,742	82.96	-	-	-	-	-	-	-	-	-	-	\$1,590 1	7.04	\$9,332
Avella, Tony	\$93,030	66.81	-	-	\$2,350	1.69	\$38,270	27.48	\$5,050	3.63	\$550	0.39	-	-	\$139,250
Bader, Paul	\$60,085	88.51	-	-	-	-	\$7,800	11.49	-	-	-	-	-	-	\$67,885
Baez, Maria	\$38,505	70.98	-	-	-	-	\$15,700	28.94	-	-	\$40	0.07	-	-	\$54,245
Banks, Steven	\$97,218	89.96	-	-	\$8,100	7.50	\$2,750	2.54	-	-	-	-	-	-	\$108,068
Barron, Charles	\$30,324	64.13	-	-	-	-	\$16,500	34.90	-	-	\$460	0.97	-	-	\$47,284
Bastone, Terry	\$14,886	99.33	-	-	-	-	\$100	0.67	-	-	-	-	-	-	\$14,986
Benjamin, Michael	\$38,908	62.92	-	-	\$500	0.81	\$21,700	35.09	\$525	0.85	\$200	0.32	-	-	\$61,833
Bernace, Victor	\$16,963	100.00	-	-	-	-	-	-	-	-	-	-	-	-	\$16,963
Bilal, Aziz	\$13,333	96.39	-	-	-	-	-	-	-	-	\$500	3.61	-	-	\$13,833
Blake, James	\$27,177	85.12	-	-	\$250	0.78	\$2,000	6.26	\$2,500	7.83	-	-	-	-	\$31,927
Bloodsaw, Daryl	\$16,164	98.78	-	-	-	-	-	-	\$200	1.22	-	-	-	-	\$16,364
Bouchard, Michelle	\$37,814	92.65	-	-	-	-	\$2,500	6.13	\$500	1.23	-	-	-	-	\$40,814
Brewer, Gale	\$118,304	84.90	-	-	\$4,900	3.52	\$15,250	10.94	-	-	\$898	0.64	-	-	\$139,352
Brook Krasny, Alec	\$24,789	100.00	-	-	-	-	-	-	-	-	-	-	-	-	\$24,789
Brooks, Curtis	\$430	81.13	-	-	-	-	-	-	-	-	-	-	\$100 1	8.87	\$530

40 Rector Street, 7th Floor, New York, NY 10006 tel. 212.306.7100 fax 212.306.7143 www.cfb.nyc.ny.us info@cfb.nyc.ny.us

APPENDIX E CONTRIBUTIONS BY TYPE OF CONTRIBUTOR

(DATA FOR PARTICIPANTS ONLY)

	Individ	luals	Corpora	tions	Employ Organiza		Politic Commit		Partners	ships	Othe Organiza		Unkno		Total Itemized Contributions
Candidate	Total \$	%	Total \$	%	Total \$	%	Total \$	%	Total \$	%	Total \$	%	Total \$	%	Total \$
City Council															
Brown, Everly	\$21,300	99.07	-	-	-	-	-	-	-	-	-	-	\$200	0.93	\$21,500
Brown, Michael	\$7,690	100.00	-	-	-	-	-	-	-	-	-	-	-	-	\$7,690
Cammarata, Joseph	\$23,011	93.12	=	-	\$200	0.81	\$1,500	6.07	-	-	=	-	-	-	\$24,711
Carroll, John	\$61,876	94.55	\$300	0.46	\$918	1.40	\$2,250	3.44	\$100	0.15	-	-	-	-	\$65,444
Castellanos, Francesca	\$5,635	100.00	-	-	-	-	-	-	-	-	-	-	-	-	\$5,635
Cermeli, Robert	\$17,344	83.21	-	-	\$3,500	16.79	-	-	-	-	-	-	-	-	\$20,844
Chan, Louisa	\$13,930	100.00	-	-	-	-	-	-	-	-	-	-	-	-	\$13,930
Cheliotes, Arthur	\$68,345	46.51	-	-	\$45,000	30.62	\$29,800	20.28	\$785	0.53	\$3,025	2.06	-	-	\$146,955
Chen, Ethel	\$79,420	99.06	-	-	-	-	-	-	-	-	-	-	\$750	0.94	\$80,170
Chin, Margaret	\$98,336	99.44	-	-	\$250	0.25	-	-	-	-	\$300	0.30	-	-	\$98,886
Chin, Rockwell	\$129,876	91.16	-	-	-	-	\$12,600	8.84	-	-	-	-	-	-	\$142,476
Chou, Evergreen	\$3,159	92.67	-	-	-	-	\$250	7.33	-	-	-	-	-	-	\$3,409
Ciafone, John	\$14,615	99.66	-	-	-	-	-	-	-	-	-	-	\$50	0.34	\$14,665
Clarke, Amanda	\$28,926	96.66	-	-	-	-	-	-	-	-	\$1,000	3.34	-	-	\$29,926
Clarke, Yvette	\$52,908	76.75	-	-	-	-	\$10,200	14.80	\$885	1.28	\$4,940	7.17	-	-	\$68,933
Cohn, Steven	\$267,262	84.19	-	-	-	-	\$9,825	3.09	\$18,575	5.85	\$21,797	6.87	-	-	\$317,459
Comrie, Leroy	\$57,653	65.84	-	-	-	-	\$20,670	23.60	\$1,215	1.39	\$7,982	9.11	\$50	0.06	\$87,570
Conley, Jr., Joseph	\$77,191	88.68	-	-	-	-	\$7,350	8.44	\$2,500	2.87	-	-	-	-	\$87,041
Cook, Kenneth	-	-	-	-	-		-	-	-		-		-	-	-
Cooper-Gregory, Helen	\$30,503	91.41	-	-	-	-	\$2,250	6.74	\$75	0.22	\$541	1.62	-	-	\$33,369
Crowley, Elizabeth	\$53,810	46.74	\$2,000	1.74	\$26,100	22.67	\$26,700	23.19	\$5,300	4.60	\$1,215	1.06	-	-	\$115,125
Curran, Robert	-	-	-	-	-		-	-	-		-		-	-	-
Curry, Anthony	\$7,313	96.69	-	-	\$250	3.31	-	-	-	-	-	-	-	-	\$7,563
Davis, James	\$37,480	82.59	-	-	-	-	\$4,500	9.92	\$1,000	2.20	\$2,500	5.51	(100)	(0.2)	\$45,380
DeBlasio, Bill	\$129,293	74.17	-	-	\$12,250	7.03	\$28,600	16.41	\$2,850	1.63	\$1,320	0.76	-	-	\$174,313

APPENDIX E CONTRIBUTIONS BY TYPE OF CONTRIBUTOR

(DATA FOR PARTICIPANTS ONLY)

	Indivi	duals	Corpora	tions	Employ Organiza		Politic Commit		Partners	ships	Othe Organiza		Unkno		otal Itemized Contributions
Candidate	Total \$	%	Total \$	%	Total \$	%	Total \$	%	Total \$	%	Total \$	%	Total \$	%	Total \$
City Council															
Del Giorno, Jon	\$121,974	87.81	-	-	\$2,800	2.02	\$9,950	7.16	\$1,325	0.95	\$2,850	2.05	-	-	\$138,899
Del Villar, Angel	\$27,458	97.86	\$550	1.96	-	-	\$50	0.18	-	-	-	-	-	-	\$28,058
DeMarco Jr., Alexander	\$8,296	92.28	\$194	2.16	\$500	5.56	-	-	-	-	-	-	-	-	\$8,990
Diamondstone, Kenneth	\$48,509	96.52	-	-	-	-	\$1,750	3.48	-	-	-	-	-	-	\$50,259
Dilan, Erik	\$41,617	82.20	-	-	-	-	\$4,550	8.99	\$4,062	8.02	\$400	0.79	-	-	\$50,629
Dotson, Heyward	-	-	-	-	-		-	-	-		-		-	-	-
Doukas, Peter	\$35,300	99.30	-	-	-	-	-	-	\$250	0.70	-	-	-	-	\$35,550
Eagan, Ann	\$3,063	98.39	-	-	-	-	-	-	-	-	\$50	1.61	-	-	\$3,113
Espada, Pedro	\$17,921	91.69	-	-	-	-	\$1,625	8.31	-	-	-	-	-	-	\$19,546
Evans, Jeanette	\$1,495	85.67	-	-	-	-	\$250	14.33	-	-	-	-	-	-	\$1,745
Faison, Barbara	\$6,949	100.00	-	-	-	-	-	-	-	-	-	-	-	-	\$6,949
Falcon-Lopez, Miriam	\$5,575	100.00	-	-	-	-	-	-	-	-	-	-	-	-	\$5,575
Farrell, Matthew	\$53,863	64.77	-	-	\$1,050	1.26	\$21,125	25.40	\$2,575	3.10	\$4,552	5.47	-	-	\$83,165
Felder, Simcha	\$81,185	92.25	-	-	-	-	\$4,725	5.37	\$1,350	1.53	-	-	\$750	0.85	\$88,010
Fidler, Lewis	\$57,606	75.69	\$250	0.33	-	-	\$14,250	18.72	\$1,450	1.91	\$2,550	3.35	-	-	\$76,106
Flores-Vazquez, Martha	\$13,350	90.82	-	-	-	-	\$1,250	8.50	-	-	\$100	0.68	-	-	\$14,700
Foley, Ronald	-	-	-	-	-		-	-	-		-		-	-	-
Foster, Helen	\$91,418	93.65	-	-	\$2,500	2.56	\$3,700	3.79	-	-	-	-	-	-	\$97,618
Frank, John	\$38,396	98.46	-	-	-	-	\$600	1.54	-	-	-	-	-	-	\$38,996
Fratta, John	\$50,260	72.62	-	-	\$7,550	10.91	\$2,500	3.61	\$1,450	2.10	\$7,445	10.76	-	-	\$69,205
Fullard, Henrietta	\$8,594	96.63	-	-	-	-	\$200	2.25	-	-	\$100	1.12	-	-	\$8,894
Gallagher, Dennis	\$69,723	89.86	-	-	-	-	\$6,950	8.96	\$550	0.71	\$190	0.24	\$175	0.23	\$77,588
Gangemi, Ursula	\$15,035	100.00	-	-	-	-	-	-	-	-	-	-	-	-	\$15,035
Gennaro, James	\$89,036	77.19	-	-	\$6,000	5.20	\$10,150	8.80	\$7,530	6.53	\$2,625	2.28	-	-	\$115,341
Gerson, Alan	\$158,912	91.83	-	-	-	-	\$6,500	3.76	\$5,700	3.29	\$1,930	1.12	-	-	\$173,042

APPENDIX E CONTRIBUTIONS BY TYPE OF CONTRIBUTOR

(DATA FOR PARTICIPANTS ONLY)

	Individ	luale	Corpora	atione	Employ Organiza		Politic Commit		Partners	chine	Othe Organiza		Unkno		otal Itemized Contributions
Candidate	Total \$	wais	Total \$	% %	Total \$	11011S %	Total \$.iees %	Total \$	% %	Total \$	110113 %	Total \$	الالال %	Total \$
City Council	10141	,,,		70	Ι Ο ται ψ	,,,	- σται ψ	,,,	Total \$,,,	Ι σται ψ	,,,	- σται ψ		
-	#00.000	75.00			# 500	0.44	COE 450	00.70	ФО 00 Б	0.44	04.750	4 40			# 400 444
Gioia, Eric	\$92,086	75.23	- -	-	\$500	0.41	\$25,450	20.79	\$2,625	2.14	\$1,750	1.43	-	-	\$122,411
Golden, Martin	\$188,232	84.77	\$9,950	4.48	-	-	\$12,000	5.40	\$5,515	2.48	\$6,358	2.86	-	-	\$222,055
Golub, Jay	\$10,031	71.42	\$1,500	10.68	-	-	\$2,500	17.80	\$15	0.11	-	-	-	-	\$14,046
Gonzalez-Jarrin, Aida	\$38,711	98.72	-	-	-	-	\$500	1.28	-	-	-	-	-	-	\$39,211
Graziano, Paul	\$7,576	100.00	-	-	-	-	-	-	-	-	-	-	-	-	\$7,576
Greco, Jr., Rudolph	\$42,824	96.83	-	-	-	-	\$700	1.58	\$700	1.58	-	-	-	-	\$44,224
Greenwood, Doreen	\$37,625	100.00	-	-	-	-	-	-	-	-	-	-	-	-	\$37,625
Grodenchik, Barry	\$77,010	78.61	-	-	\$1,650	1.68	\$12,550	12.81	\$2,750	2.81	\$4,000	4.08	-	-	\$97,960
Gutnik, Oleg	\$58,207	99.79	\$125	0.21	-	-	-	-	-	-	-	-	-	-	\$58,332
Haber, Jason	\$47,674	98.83	-	-	-	-	-	-	-	-	-	-	\$565	1.17	\$48,239
Hammerman, Craig	\$29,240	90.55	-	-	\$575	1.78	\$2,350	7.28	\$125	0.39	-	-	-	-	\$32,290
Hernandez, Louis	\$22,342	98.03	-	-	-	-	-	-	\$450	1.97	-	-	-	-	\$22,792
Herz, David	\$1,700	62.96	-	-	-	-	\$1,000	37.04	-	-	-	-	-	-	\$2,700
Hikind, Libby	\$53,883	82.59	-	-	\$200	0.31	\$9,315	14.28	\$100	0.15	\$1,743	2.67	-	-	\$65,241
Hochhauser, Joseph	\$9,257	72.56	-	-	\$1,000	7.84	\$2,500	19.60	-	-	-	-	-	-	\$12,757
Howell, Carol	\$3,377	100.00	-	-	-	-	-	-	-	-	-	-	-	-	\$3,377
Hoylman, Brad	\$216,860	88.61	-	-	\$2,500	1.02	\$24,125	9.86	-	-	\$1,250	0.51	-	-	\$244,735
Hughes, Michael	\$5,070	93.37	-	-	-	-	-	-	-	-	-	-	\$360	6.63	\$5,430
Hui, Kwong	\$53,567	99.81	-	-	\$100	0.19	-	-	-	-	-	-	-	-	\$53,667
Hunter, Robert	\$11,035	95.75	-	-	-	-	-	-	-	-	\$490	4.25	-	-	\$11,525
Hylton, Christian	\$42,017	80.30	-	-	-	-	\$4,150	7.93	\$4,175	7.98	\$1,983	3.79	-	-	\$52,325
lannece, Jerry	\$34,100	96.06	-	-	-	-	\$1,000	2.82	\$300	0.85	\$100	0.28	-	-	\$35,500
Imprescia, Richard	\$2,375	76.00	-	-	-	-	\$500	16.00	\$250	8.00	-	-	-	-	\$3,125
Jackson, Gregory	\$36,005	87.75	-	-	-	-	-	-	\$950	2.32	\$4,075	9.93	-	-	\$41,030
Jackson, Robert	\$42,498	58.10	-	-	\$2,701	3.69	\$27,950	38.21	-	-	-	-	-	-	\$73,149

APPENDIX E
CONTRIBUTIONS BY TYPE OF CONTRIBUTOR

(DATA FOR PARTICIPANTS ONLY)

	Individ	luale	Corpora	tions	Employ Organiza		Politic Commit		Partners	shine	Othe Organiza		Unkno		Total Itemized Contributions
Candidate	Total \$	% %	Total \$	%	Total \$	%	Total \$	%	Total \$	% %	Total \$	%	Total \$	%	Total \$
City Council															
James, Letitia	\$59,470	60.70	-	-	\$9,600	9.80	\$23,000	23.47	\$3,435	3.51	\$2,475	2.53	-	-	\$97,980
Jannaccio, Richard	\$12,195	99.19	-	-	-	-	-	-	-	-	\$100	0.81	-	-	\$12,295
Jefferson, Charlotte	\$25,005	83.61	-	-	\$925	3.09	\$4,825	16.13	-	-	(1,500)	(5.0)	\$650	2.17	\$29,905
Jeffries-El, Joseph	\$18,295	100.00	-	-	-	-	-	-	-	-	-	-	-	-	\$18,295
Jenkins, Cynthia	\$1,825	100.00	-	-	-	-	-	-	-	-	-	-	-	-	\$1,825
Jenkins, Patrick	\$12,278	56.20	\$600	2.75	-	-	\$5,960	27.28	\$100	0.46	\$2,910	13.32	-	-	\$21,848
Jennings, Jr., Allan	\$18,013	94.24	-	-	-	-	\$1,100	5.76	-	-	-	-	-	-	\$19,113
Jodha, Rameshwar	\$23,554	99.79	-	-	-	-	-	-	-	-	-	-	\$50	0.21	\$23,604
Jorge, Chris	\$23,253	100.00	-	-	-	-	-	-	-	-	-	-	-	-	\$23,253
Kann, Gerald	\$2,338	97.91	-	-	-	-	-	-	-	-	\$50	2.09	-	-	\$2,388
Katz, Melinda	\$122,078	78.07	-	-	-	-	\$24,125	15.43	\$5,225	3.34	\$4,950	3.17	-	-	\$156,378
Kaufman, Jordan	-	-	-	-	-		-	-	-		-		-	-	-
Kearney, Michael	\$56,495	94.32	-	-	-	-	\$2,900	4.84	-	-	\$500	0.83	-	-	\$59,895
Kinard, Stanley	\$1,010	100.00	-	-	-	-	-	-	-	-	-	-	-	-	\$1,010
Koppell, G Oliver	\$68,625	92.39	-	-	\$1,250	1.68	\$3,900	5.25	\$500	0.67	-	-	-	-	\$74,275
Lanza, Andrew	\$37,135	85.99	-	-	\$200	0.46	\$3,000	6.95	\$2,850	6.60	-	-	-	-	\$43,185
Lasher, Susan	\$22,022	55.41	-	-	-	-	\$16,600	41.77	\$300	0.75	\$822	2.07	-	-	\$39,744
Lesczynski, James	\$1,951	100.00	-	-	-	-	-	-	-	-	-	-	-	-	\$1,951
Levine, Mark	\$110,309	98.13	-	-	\$1,000	0.89	\$1,000	0.89	-	-	\$100	0.09	-	-	\$112,409
Levy, Abraham	\$32,233	96.99	\$1,125	3.39	-	-	\$1,000	3.01	-	-	-	-	(1,125)	(3.4)	\$33,233
Lewis, Anna	\$36,583	85.37	-	-	-	-	\$3,500	8.17	\$1,350	3.15	\$1,420	3.31	-	-	\$42,853
Lewis, Edward	\$8,881	100.00	-	-	-	-	-	-	-	-	-	-	-	-	\$8,881
Lewis, Prince	-	-	-	-	-		-	-	-		-		-	-	-
Liu, John	\$200,550	95.21	-	-	\$2,000	0.95	\$8,100	3.85	-	-	-	-	-	-	\$210,650
Lizardo, Roberto	\$55,270	96.51	-	-	-	-	\$2,000	3.49	-	-	-	-	-	-	\$57,270

APPENDIX E CONTRIBUTIONS BY TYPE OF CONTRIBUTOR

(DATA FOR PARTICIPANTS ONLY)

	مامديات المناسات	Composition	Emplo	•	Politic		Dantaan	- la i - a	Othe		l la la a		Total Itemized
	Individuals	Corporation	_		Commi		Partner	•	Organiza		Unkno		Contributions
Candidate	Total \$ %	Total \$	6 Total S	%	Total \$	%	Total \$	%	Total \$	%	Total \$	%	Total \$
City Council													
Lobo, Rene	\$28,789 100.00) -	-		-	-	-	-	-	-	-	-	\$28,789
Lopez, Margarita	\$48,369 77.24	1 -	- \$200	0.32	\$12,400	19.80	-	-	\$1,650	2.63	-	-	\$62,619
Luciano, Felipe	\$49,164 95.10	-	-		\$2,500	4.84	-	-	-	-	-	-	\$51,664
Marchant, Garth	\$39,596 100.00) -	-		-	-	-	-	-	-	-	-	\$39,596
Martin, Yolanda	\$2,220 53.28	-	-		\$1,877	45.04	-	-	\$70	1.68	-	-	\$4,167
Martinez, George	\$25,325 98.25	5 -	-		-	-	-	-	\$450	1.75	-	-	\$25,775
Martinez, Juan	\$81,630 93.4	7 -	-		\$6,150	7.04	\$150	0.17	(450)	(0.5)	(150)	(0.2)	\$87,330
Martinez, Miguel	\$77,305 73.90) -	-		\$13,350	12.76	\$8,850	8.46	\$5,100	4.88	-	-	\$104,605
Mascitti, Michael	\$2,960 100.00) -	-		-	-	-	-	-	-	-	-	\$2,960
Mateo, Heriberto	\$27,892 97.80	-	-		\$90	0.32	\$520	1.82	-	-	-	-	\$28,502
Mattera, Gloria	\$9,729 100.00) -	-		-	-	-	-	-	-	-	-	\$9,729
McCleary, Michelle	-	<u>-</u>	-	-	-	-	-		-		-	-	-
McKay, Ed	\$992 62.3	1 -	- \$400	25.13	-	-	-	-	\$200	12.56	-	-	\$1,592
McMahon, Michael	\$148,810 82.93	-	- \$2,550	1.42	\$17,375	9.68	\$7,160	3.99	\$3,555	1.98	-	-	\$179,450
Miller, Robert	\$66,459 80.50) -	- \$100	0.12	\$14,500	17.56	\$1,500	1.82	-	-	-	-	\$82,559
Miranda, Anthony	\$17,956 58.80	-	-		\$2,800	9.18	\$7,850	25.73	\$1,900	6.23	-	-	\$30,506
Monserrate, Hiram	\$44,051 55.83	-	- \$6,500	8.24	\$25,200	31.94	\$2,650	3.36	\$500	0.63	-	-	\$78,901
Montano, Armando	\$74,425 98.38	-	-		\$1,200	1.59	\$200	0.26	-	-	(175)	(0.2)	\$75,650
Moran, Janey	\$19,435 65.53	-	- \$500	1.69	\$6,125	20.65	\$350	1.18	\$3,250	10.96	-	-	\$29,660
Morgan, Ishmael	\$7,757 100.00) -	-		-	-	-	-	-	-	-	-	\$7,757
Morillo, Pedro	\$8,609 98.8	-	-		-	-	\$100	1.15	-	-	-	-	\$8,709
Morisete-Romero, Victor	\$79,223 93.5°	1 -	- \$3,000	3.54	\$2,500	2.95	-	-	-	-	-	-	\$84,723
Moskowitz, Eva	\$191,587 92.18	-	- \$3,275	1.58	\$10,550	5.08	\$1,100	0.53	\$1,338	0.64	-	-	\$207,850
Nelson, Michael	\$20,337 74.80) -	- \$900	3.31	\$5,800	21.33	\$150	0.55	-	-	-	-	\$27,187
Norman, Edward	\$38,839 36.43	-	-		-	-	\$1,500	1.41	\$282	0.26	\$65,986 6	31.90	\$106,607

APPENDIX E CONTRIBUTIONS BY TYPE OF CONTRIBUTOR

(DATA FOR PARTICIPANTS ONLY)

	Individ	luale	Corpora	tions	Employ Organiza		Politic Commit		Partners	hine	Othe Organiza		Unkno		Total Itemized Contributions
Candidate	Total \$	iuais %	Total \$	11011S %	Total \$	11011S %	Total \$	itees %	Total \$	snips %	Total \$	111011S %	Total \$	wii %	Total \$
	ΙΟιαι ψ	70	ι οιαι ψ	70	Τοιαι ψ	/0	Ισιαι ψ	70	ι Οιαι ψ	/0	ΙΟιαι ψ	70	ι Οιαι ψ	/0	Τοται φ
City Council															
O'Malley, Patrick	\$35,843	82.13	-	-	-	-	\$7,800	17.87	=	-	-	-	-	-	\$43,643
Oddo, James	\$76,555	86.76	-	-	\$3,115	3.53	\$5,690	6.45	-	-	\$2,500	2.83	\$375	0.43	\$88,235
Ortiz, Jr., Edwin	\$14,419	100.00	-	-	-	-	-	-	-	-	-	-	-	-	\$14,419
Palmer, Samuel	\$55,115	89.77	-	-	\$2,500	4.07	\$3,750	6.11	-	-	\$30	0.05	-	-	\$61,395
Park, Terence	\$60,274	97.10	-	-	-	-	\$350	0.56	-	-	\$1,449	2.33	-	-	\$62,073
Parker, Kevin	\$57,785	86.78	-	-	\$3,000	4.51	\$4,750	7.13	\$250	0.38	\$800	1.20	-	-	\$66,585
Perez, Richard	\$24,434	78.61	=	-	-	-	\$6,650	21.39	-	-	-	-	-	-	\$31,084
Perkins, Bill	\$53,060	69.89	\$500	0.66	\$1,600	2.11	\$15,685	20.66	\$50	0.07	\$5,025	6.62	-	-	\$75,920
Pina, Tirso	\$7,425	86.09	\$125	1.45	-	-	-	-	-	-	\$1,075	12.46	-	-	\$8,625
Poisson, Lola	\$19,107	76.86	\$2,200	8.85	-	-	\$1,800	7.24	-	-	\$1,751	7.04	-	-	\$24,858
Puello, Giovanni	\$24,859	99.00	-	-	-	-	\$250	1.00	-	-	-	-	-	-	\$25,109
Pugliese, Anthony	\$39,823	55.10	-	-	\$7,800	10.79	\$18,650	25.80	\$550	0.76	\$5,450	7.54	-	-	\$72,273
Purcell, Frances	\$42,521	89.82	-	-	-	-	\$1,500	3.17	\$885	1.87	\$2,433	5.14	-	-	\$47,339
Quinn, Christine	\$19,960	60.19	-	-	-	-	\$12,450	37.55	\$250	0.75	\$500	1.51	-	-	\$33,160
Recchia, Domenic	\$57,164	93.92	\$1,250	2.05	-	-	\$2,450	4.03	-	-	-	-	-	-	\$60,864
Reed, Philip	\$74,517	74.69	-	-	\$1,500	1.50	\$19,825	19.87	\$3,800	3.81	\$125	0.13	-	-	\$99,767
Reich, David	\$33,777	99.63	-	-	-	-	-	-	-	-	\$125	0.37	-	-	\$33,902
Reiss, David	\$27,936	100.00	-	-	-	-	-	-	-	-	-	-	-	-	\$27,936
Reyna, Diana	\$57,895	81.09	-	-	-	-	\$10,500	14.71	\$3,000	4.20	-	-	-	-	\$71,395
Rivera, Joel	\$26,563	56.59	=	-	\$2,500	5.33	\$17,425	37.12	=	-	\$450	0.96	-	-	\$46,938
Roberts, Edward	\$21,249	100.00	-	-	-	-	-	-	-	-	-	-	-	-	\$21,249
Rodriguez, Angel	\$31,735	74.22	-	-	\$3,500	8.19	\$5,725	13.39	\$100	0.23	\$1,700	3.98	-	-	\$42,760
Rodriguez, Elizabeth	\$9,690	92.33	-	-	-	-	\$805	7.67	-	-	-	-	-	-	\$10,495
Rodriguez, Ydanis	\$62,883	87.37	-	-	\$840	1.17	\$8,250	11.46	-	-	-	-	-	-	\$71,973
Romero, Michelle	\$18,805	88.12	-	-	-	-	-	-	-	-	\$2,535	11.88	-	-	\$21,340

APPENDIX E CONTRIBUTIONS BY TYPE OF CONTRIBUTOR (DATA FOR PARTICIPANTS ONLY)

	Indivi	duale	Corporat	ione	Employ Organiza		Politic Commit		Partners	chine	Othe Organiza		Unknow	Total Itemized
Candidate	Total \$	wais	Total \$.ioiis %	Total \$	" "	Total \$	%	Total \$	% %	Total \$	110113 %		% Total \$
	Total \$	70	Τοται φ		Τοται φ	70	Τοται φ		ισιαι ψ	70	Τοται ψ		Τοται φ	10141 \$
City Council							.				•			
Rose, Deborah	\$55,125	94.70	-	-	\$280	0.48	\$1,440	2.47	\$150	0.26	\$1,215	2.09	-	- \$58,210
Rosero, Luis	\$34,926	95.88	-	-	-	-	\$1,500	4.12	-	-	-	-	-	- \$36,426
Ruiz, Jr., Israel	\$31,163	90.95	-	-	-	-	\$3,000	8.76	-	-	\$100	0.29	-	- \$34,263
Rupnarain, Trevor	\$67,602	100.00	-	-	-	-	-	-	-	-	-	-	-	- \$67,602
Saffran, Dennis	\$56,690	99.65	-	-	=	-	-	-	-	-	\$200	0.35	=	- \$56,890
Sanchez, Cynthia	-	-	-	-	-		-	-	-		-		-	
Sanders, Jr., James	\$28,065	56.49	-	-	-	-	\$21,500	43.27	\$120	0.24	-	-	-	- \$49,685
Sansivieri, Linda	\$24,980	84.74	-	-	-	-	\$4,500	15.26	-	-	-	-	-	- \$29,480
Sauer, Larry	\$21,116	94.41	-	-	-	-	\$1,250	5.59	-	-	-	-	-	- \$22,366
Saunders, Shirley	\$32,127	99.84	-	-	-	-	-	-	-	-	\$50	0.16	-	- \$32,177
Saunders, William	\$18,428	93.29	-	-	-	-	-	-	\$100	0.51	\$1,225	6.20	-	- \$19,753
Schulman, Lynn	\$34,293	98.00	-	-	-	-	-	-	-	-	\$700	2.00	-	- \$34,993
Schultheis, Magdalena	\$15,940	93.00	-	-	-	-	\$1,000	5.83	\$200	1.17	-	-	-	- \$17,140
Scissura, Carlo	\$53,274	91.58	-	-	\$1,000	1.72	\$3,700	6.36	-	-	\$200	0.34	-	- \$58,174
Seabrook, Larry	\$36,241	89.75	=	-	\$1,040	2.58	\$3,600	8.92	-	-	(540)	(1.3)	\$40 0.4	0 \$40,381
Sears, Helen	\$52,510	72.63	-	-	\$1,750	2.42	\$11,650	16.11	-	-	\$6,390	8.84	=	- \$72,300
Seeman, Craig	\$10,212	100.00	=	-	=	-	-	-	-	-	=	-	=	- \$10,212
Sementilli, Egidio	\$28,452	89.64	-	-	-	-	\$3,290	10.36	-	-	-	-	=	- \$31,742
Seminara, Joanne	\$108,888	75.91	=	-	=	-	\$33,100	23.08	\$1,451	1.01	-	-	=	- \$143,439
Seminerio, John	\$53,790	74.15	-	-	\$3,150	4.34	\$12,800	17.65	\$2,100	2.89	\$700	0.96	-	- \$72,540
Serrano, Jose	\$46,495	61.67	-	-	-	-	\$26,850	35.61	-	-	\$2,050	2.72	-	- \$75,395
Sharpe, Wellington	\$21,630	100.00	-	-	-	-	-	-	-	-	-	-	=	- \$21,630
Shepard, Joyce	\$29,810	76.31	-	-	-	-	\$9,000	23.04	\$250	0.64	\$4	0.01	-	- \$39,064
Sica, Philip	\$5,878	96.71	-	-	-	-	\$200	3.29	-	-	-	-	-	- \$6,078
Simon, Lew	\$28,180	91.55	-	-	-	-	\$2,600	8.45	-	-	-	-	-	- \$30,780

APPENDIX E CONTRIBUTIONS BY TYPE OF CONTRIBUTOR

(DATA FOR PARTICIPANTS ONLY)

	Indivi	duals	Corporat	ions	Employ Organiza		Politic Commit		Partner	ships	Othe Organiza		Unkno		otal Itemized Contributions
Candidate	Total \$	%	Total \$	%	Total \$	%	Total \$	%	Total \$	%	Total \$	%	Total \$	%	Total \$
City Council															
Singer, Pat	\$22,218	97.58	-	-	-	-	\$550	2.42	-	-	-	-	-	-	\$22,768
Singh, Inderjit	\$18,875	100.00	=	-	-	-	-	-	=	-	-	-	-	-	\$18,875
Smith, Larry	\$15,760	91.84	-	-	-	-	\$1,400	8.16	-	-	-	-	-	-	\$17,160
Snyder, Gary	\$5,095	100.00	-	-	-	-	-	-	-	-	-	-	-	-	\$5,095
Spalter, Laura	\$43,495	95.08	-	-	-	-	\$2,250	4.92	-	-	-	-	-	-	\$45,745
Spencer, Tony	\$18,264	83.53	-	-	-	-	\$3,600	16.47	-	-	-	-	-	-	\$21,864
Spirgel, Samuel	\$34,896	95.49	-	-	-	-	\$150	0.41	-	-	\$1,500	4.10	-	-	\$36,546
Stavitsky, Inna	\$24,808	100.00	-	-	-	-	-	-	-	-	-	-	-	-	\$24,808
Stewart, Kendall	\$49,730	88.68	-	-	-	-	\$2,100	3.74	\$490	0.87	\$3,755	6.70	-	-	\$56,075
Taitt, Samuel	\$30,414	98.97	-	-	-	-	-	-	-	-	\$315	1.03	-	-	\$30,729
Taliaferro, Phyllis	-	-	-	-	-		-	-	-		-		-	-	-
Taveras, Germania	\$54,140	85.70	-	-	-	-	-	-	-	-	-	-	\$9,036 1	4.30	\$63,176
Thakral, Jairam	\$46,128	100.00	-	-	-	-	-	-	-	-	-	-	-	-	\$46,128
Tiraco, Joseph	\$1,573	100.00	-	-	-	-	-	-	-	-	-	-	-	-	\$1,573
Toney, Vaughan	\$31,220	85.85	-	-	-	-	\$4,500	12.37	-	-	\$645	1.77	-	-	\$36,365
Toppin, Roger	-	-	-	-	-	-	-	-	-	-	-	-	\$200 0	00.00	\$200
Torres, Mario	\$116,226	97.89	-	-	-	-	\$2,500	2.11	-	-	-	-	-	-	\$118,726
Vallone, Jr., Peter	\$90,460	66.94	-	-	\$2,200	1.63	\$19,875	14.71	\$14,950	11.06	\$7,650	5.66	-	-	\$135,135
Van Bramer, James	\$43,472	65.00	-	-	\$6,500	9.72	\$13,900	20.78	\$25	0.04	\$2,982	4.46	-	-	\$66,879
Vann, Albert	\$65,304	76.38	-	-	\$7,350	8.60	\$5,186	6.07	-	-	\$10,686	12.50	(3,025)	(3.5)	\$85,501
Vargas, Ruben	\$10,065	85.99	-	-	-	-	-	-	\$1,600	13.67	\$40	0.34	-	-	\$11,705
Vassos, Sandra	\$33,071	32.64	-	-	-	-	-	-	-	-	\$68,234	67.36	-	-	\$101,305
Vernet, Jean	\$36,821	63.57	-	-	\$6,155	10.63	\$14,500	25.03	-	-	\$450	0.78	-	-	\$57,926
Viest, Nicholas	\$26,111	90.32	-	-	-	-	\$2,750	9.51	\$50	0.17	-	-	-	-	\$28,911
Villaverde, Sergio	\$10,715	100.00	-	-	-	-	-	-	-	-	-	-	-	-	\$10,715

40 Rector Street, 7th Floor, New York, NY 10006 tel. 212.306.7100 fax 212.306.7143 www.cfb.nyc.ny.us info@cfb.nyc.ny.us

APPENDIX E CONTRIBUTIONS BY TYPE OF CONTRIBUTOR

					Emplo	yee	Politic	cal			Othe	r		7	Total Itemized
	Individ	duals	Corpora	tions	Organiza	tions	Commit	tees	Partners	ships	Organiza	tions	Unkn	own	Contributions
Candidate	Total \$	%	Total \$	%	Total \$	%	Total \$	%	Total \$	%	Total \$	%	Total \$	%	Total \$
City Council															
Vogel, Mark	\$19,623	97.52	-	-	-	-	-	-	-	-	\$500	2.48	-	-	\$20,123
Wai, Sidique	\$23,813	99.16	-	-	-	-	-	-	-	-	\$202	0.84	-	-	\$24,015
Walker, Willie	\$6,307	86.31	-	-	-	-	\$1,000	13.69	-	-	-	-	-	-	\$7,307
Walsh, Ryan	\$7,925	100.00	-	-	-	-	-	-	-	-	-	-	-	-	\$7,925
Wasserman, Abraham	\$12,060	100.00	-	-	-	-	-	-	-	-	-	-	-	-	\$12,060
Wein, Joseph Funicell	\$17,259	80.22	-	-	-	-	\$4,256	19.78	-	-	-	-	-	-	\$21,515
Weir, Elias	\$1,885	100.00	-	-	-	-	-	-	-	-	-	-	-	-	\$1,885
Weprin, David	\$95,513	77.05	\$100	0.08	-	-	\$16,200	13.07	\$8,855	7.14	\$3,437	2.77	(150)	(0.1)	\$123,955
Williams, Charles	\$11,705	100.00	-	-	-	-	-	-	-	-	-	-	-	-	\$11,705
Williams, Peter	\$63,270	99.68	-	-	-	-	\$200	0.32	-	-	-	-	-	-	\$63,470
Wilson, Jay	\$5,665	100.00	-	-	-	-	-	-	-	-	-	-	-	-	\$5,665
Wilson, John	\$10,795	100.00	-	-	-	-	-	-	-	-	-	-	-	-	\$10,795
Wooten, Donald	\$7,795	71.86	-	-	\$1,800	16.59	\$850	7.84	-	-	\$401	3.70	\$2	0.02	\$10,848
Yassky, David	\$83,789	97.10	-	-	-	-	\$2,000	2.32	\$500	0.58	-	-	-	-	\$86,289
Zapiti, Mike	\$45,230	100.00	-	-	-	-	-	-	-	-	-	-	-	-	\$45,230
Zett, Lori	\$35	100.00	-	-	-	-	-	-	-	-	-	-	-	-	\$35
Total	\$9,533,044	83.19	\$20,844	0.18	\$232,774	2.03	\$1,147,734	10.02	\$175,818	1.53	\$273,449	2.39	\$76,204	0.66	\$11,459,867
 Total	\$47,395,962	86.68	\$433,926	0.79	\$782,394	1.43	\$2,560,800	4.68	\$1,530,061	2.80	\$1,886,434	3.45	\$89,684	0.16	\$54,679,261



40 Rector Street, 7th Floor, New York, NY 10006 tel. 212.306.7100 fax 212.306.7143 www.cfb.nyc.ny.us info@cfb.nyc.ny.us

Click here to return to main menu

APPENDIX F LOANS

Candidate	Number of Lenders	Total Loans	Aggregate Amount Outstanding
Mayor			
Badillo, Herman	4	\$120,000	\$120,000
Ferrer, Fernando	-	-	-
Golding, Kenneth	-	-	-
Green, Mark	1	\$1,000,000	(\$1,458)
Hevesi, Alan	1	\$469	-
Kramer, Kenny	1	\$100	-
Leighton, Thomas	1	\$420	\$420
Spitz, George	-	-	-
Vallone, Peter	-	-	-
Willebrand, Julia	-	=	-
Total	8	\$1,120,989	\$118,962
Public Advocate			
Colon, Willie	-	-	-
DiBrienza, Stephen	3	\$150,000	\$49,554
Flaxman, Sheila	-	-	-
Freed, Kathryn	-	-	-
Gotbaum, Betsy	1	\$150,000	-
Siegel, Norman	-	-	-
Stringer, Scott	2	\$90,000	(\$215)
Total	6	\$390,000	\$49,339
Comptroller			
Berman, Herbert	-	-	-
Thompson, Jr., William	2	\$330,000	-
Total	2	\$330,000	_
Borough President			
Carrion, Jr., Adolfo	1	\$200,000	\$75,000
Eisland, June	-	-	-
Espada, Jr., Pedro	1	\$192,018	\$192,018
Fields, C Virginia	-	-	-
Fields, Jessie	4	\$40,000	(\$116)
Fisher, Kenneth	-	-	-
Gadson, Jeanette	-	-	-
Gresser, Carol	1	\$250,000	\$70,000
Law, Ronald	-	-	-
Leffler, Sheldon	1	\$15,000	\$5,000
Maio, Danniel	1	\$5,600	-
Markowitz, Marty	-	-	-
Marshall, Helen	-	-	-
Molinaro, James	1	\$182	-
Nunes-Ueno, Paulo	-	=	-



40 Rector Street, 7th Floor, New York, NY 10006 tel. 212.306.7100 fax 212.306.7143 www.cfb.nyc.ny.us info@cfb.nyc.ny.us

Click here to return to main menu

APPENDIX F LOANS

Comdidate	Number of Lenders	Total	Aggregate Amount
Candidate	Lenders	Loans	Outstanding
Borough President			
O'Donovan, Jerome	-	-	-
Stabile, Alfonso	-	-	-
Straniere, Robert	-	-	-
Walker, John	-	-	-
Williams-Pereira, Dorothy	-	-	
Total	10	\$702,800	\$341,902
City Council			
Aboulafia, Sandy	-	_	-
Adams, Jackie	-	-	-
Addabbo, Joseph	1	\$5,000	-
Alamo, Agustin	-	-	-
Allen, William	2	\$17,000	-
Alleyne, Alithia	-	-	-
Alonso, Miguel	-	-	-
Andrews, Jr., Anthony	-	-	-
Ariola, JoAnn	1	\$20,000	-
Atwood King, Elizabeth	-	-	-
Avella, Tony	-	-	-
Bader, Paul	2	\$41,000	-
Baez, Maria	-	-	-
Banks, Steven	-	-	-
Barron, Charles	1	\$3,500	-
Bastone, Terry	-	-	-
Benjamin, Michael	-	-	-
Bernace, Victor	-	-	-
Bilal, Aziz	-	-	-
Blake, James	5	\$19,233	\$1,408
Bloodsaw, Daryl	2	\$17,501	\$7,501
Bouchard, Michelle	2	\$15,200	-
Brewer, Gale	-	-	-
Brook Krasny, Alec	3	\$10,000	\$3,000
Brooks, Curtis	-	-	-
Brown, Everly	1	\$1,000	-
Brown, Michael	1	\$24,000	\$14,500
Cammarata, Joseph	1	\$4,700	-
Carroll, John	2	\$9,000	\$2,553
Castellanos, Francesca	2	\$7,000	-
Cermeli, Robert	-	-	-
Chan, Louisa	1	\$1,480	-
Cheliotes, Arthur	-	-	-
Chen, Ethel	3	\$32,700	\$25,445
Chin, Margaret	1	\$3,000	-



40 Rector Street, 7th Floor, New York, NY 10006 tel. 212.306.7100 fax 212.306.7143 www.cfb.nyc.ny.us info@cfb.nyc.ny.us

Click here to return to main menu

APPENDIX F LOANS

Candidate	Number of Lenders	Total Loans	Aggregate Amount Outstanding
City Council			
Chin, Rockwell	-	-	-
Chou, Evergreen	1	\$1,600	=
Ciafone, John	-	-	=
Clarke, Amanda	3	\$9,000	\$3,350
Clarke, Yvette	-	-	=
Cohn, Steven	-	-	=
Comrie, Leroy	-	-	-
Conley, Jr., Joseph	-	-	-
Cook, Kenneth	-	-	=
Cooper-Gregory, Helen	-	-	-
Crowley, Elizabeth	-	-	-
Curran, Robert	-	-	=
Curry, Anthony	-	-	=
Davis, James	-	-	-
DeBlasio, Bill	-	-	-
Del Giorno, Jon	-	-	-
Del Villar, Angel	-	-	-
DeMarco Jr., Alexander	-	-	-
Diamondstone, Kenneth	-	-	=
Dilan, Erik	-	-	=
Dotson, Heyward	-	-	=
Doukas, Peter	1	\$4,705	=
Eagan, Ann	-	-	=
Espada, Pedro	-	-	-
Evans, Jeanette	-	-	=
Faison, Barbara	-	-	=
Falcon-Lopez, Miriam	-	-	=
Farrell, Matthew	-	-	=
Felder, Simcha	-	-	=
Fidler, Lewis	-	-	=
Flores-Vazquez, Martha	-	-	-
Foley, Ronald	-	-	-
Foster, Helen	1	\$40,000	-
Frank, John	5	\$25,000	-
Fratta, John	1	\$2,000	-
Fullard, Henrietta	-	-	-
Gallagher, Dennis	-	-	-
Gangemi, Ursula	-	-	-
Gennaro, James	-	-	-
Gerson, Alan	3	\$3,400	-
Gioia, Eric	1	\$4,000	-
Golden, Martin	-	-	-
Golub, Jay	2	\$23,500	-



40 Rector Street, 7th Floor, New York, NY 10006 tel. 212.306.7100 fax 212.306.7143 www.cfb.nyc.ny.us info@cfb.nyc.ny.us

Click here to return to main menu

APPENDIX F LOANS

(DATA FOR PARTICIPANTS ONLY)

Candidate	Number of Lenders	Total Loans	Aggregate Amount Outstanding
City Council			
Gonzalez-Jarrin, Aida	1	\$2,000	_
Graziano, Paul	ı	\$2,000	-
Greco, Jr., Rudolph	_	_	_
Greenwood, Doreen	1	\$50,670	\$6,915
Grodenchik, Barry	' -	ψ50,070	φο,σ1σ
Gutnik, Oleg	4	\$47,701	\$32,701
Haber, Jason	1	\$2,500	ΨΟΣ,7 Ο 1
Hammerman, Craig	-	ψ <u>2</u> ,000	-
Hernandez, Louis	3	\$32,610	\$32,610
Herz, David	-	-	-
Hikind, Libby	1	\$2,500	-
Hochhauser, Joseph	- -	-	-
Howell, Carol	-	_	-
Hoylman, Brad	-	-	-
Hughes, Michael	1	\$2,000	-
Hui, Kwong	-	-	-
Hunter, Robert	-	-	-
Hylton, Christian	1	\$500	-
lannece, Jerry	-	-	-
Imprescia, Richard	-	-	-
Jackson, Gregory	-	-	-
Jackson, Robert	-	-	-
James, Letitia	-	-	-
Jannaccio, Richard	-	-	-
Jefferson, Charlotte	-	-	-
Jeffries-El, Joseph	1	\$28,224	\$28,224
Jenkins, Cynthia	-	-	-
Jenkins, Patrick	=	-	-
Jennings, Jr., Allan	2	\$10,500	\$10,500
Jodha, Rameshwar	2	\$10,579	\$10,579
Jorge, Chris	-	-	-
Kann, Gerald	-	-	-
Katz, Melinda	-	-	-
Kaufman, Jordan	-	-	-
Kearney, Michael	-	-	-
Kinard, Stanley	-	-	-
Koppell, G Oliver	-	-	-
Lanza, Andrew	-	-	-
Lasher, Susan	1	\$15,000	\$7,000
Lesczynski, James	-	-	-
Levine, Mark	-	-	-
Levy, Abraham	2	\$25,000	\$25,000
Lewis, Anna	1	\$53,300	\$53,300

Data as of April 30, 2002



40 Rector Street, 7th Floor, New York, NY 10006 tel. 212.306.7100 fax 212.306.7143 www.cfb.nyc.ny.us info@cfb.nyc.ny.us

Click here to return to main menu

APPENDIX F LOANS

0	Number of	Total	Aggregate Amount
Candidate	Lenders	Loans	Outstanding
City Council			
Lewis, Edward	-	-	-
Lewis, Prince	=	-	-
Liu, John	-	-	-
Lizardo, Roberto	2	\$13,000	\$5,000
Lobo, Rene	-	-	-
Lopez, Margarita	1	\$5,000	-
Luciano, Felipe	-	-	-
Marchant, Garth	-	-	-
Martin, Yolanda	-	-	-
Martinez, George	2	\$12,000	\$12,000
Martinez, Juan	1	\$11,639	-
Martinez, Miguel	-	-	-
Mascitti, Michael	-	-	-
Mateo, Heriberto	-	-	-
Mattera, Gloria	1	\$2,000	-
McCleary, Michelle	-	-	-
McKay, Ed	-	-	-
McMahon, Michael	-	-	-
Miller, Robert	-	-	-
Miranda, Anthony	-	-	-
Monserrate, Hiram	-	-	-
Montano, Armando	4	\$62,500	-
Moran, Janey	-	-	-
Morgan, Ishmael	1	\$1,340	-
Morillo, Pedro	1	\$4,000	\$3,700
Morisete-Romero, Victor	-	-	-
Moskowitz, Eva	1	\$500	\$500
Nelson, Michael	=	-	-
Norman, Edward	-	-	-
O'Malley, Patrick	=	-	-
Oddo, James	-	-	-
Ortiz, Jr., Edwin	=	-	-
Palmer, Samuel	-	-	-
Park, Terence	=	-	-
Parker, Kevin	-	-	-
Perez, Richard	=	-	-
Perkins, Bill	-	-	-
Pina, Tirso	1	\$800	\$800
Poisson, Lola	4	\$15,200	\$15,200
Puello, Giovanni	-	-	-
Pugliese, Anthony	-	- #47.000	-
Purcell, Frances	3	\$17,900	-
Quinn, Christine	-	-	-



40 Rector Street, 7th Floor, New York, NY 10006 tel. 212.306.7100 fax 212.306.7143 www.cfb.nyc.ny.us info@cfb.nyc.ny.us

Click here to return to main menu

APPENDIX F LOANS

(DATA FOR PARTICIPANTS ONLY)

Candidate	Number of Lenders	Total Loans	Aggregate Amount Outstanding
City Council			
Recchia, Domenic	1	\$11,299	
Reed, Philip		\$11,299	_
Reich, David	-	_	_
Reiss, David	_	_	_
Reyna, Diana	_	_	_
Rivera, Joel	_	_	_
Roberts, Edward	2	\$22,360	\$22,360
Rodriguez, Angel	1	\$15,000	ΨΖΖ,300
Rodriguez, Elizabeth	· -	ψ10,000 -	_
Rodriguez, Ydanis	_	_	_
Romero, Michelle	_	_	_
Rose, Deborah	_	_	_
Rosero, Luis	_	_	_
Ruiz, Jr., Israel	1	\$6,700	_
Rupnarain, Trevor	2	\$20,000	(\$252)
Saffran, Dennis	-	Ψ20,000 -	(ΨΞΟΞ)
Sanchez, Cynthia	-	_	-
Sanders, Jr., James	-	_	-
Sansivieri, Linda	-	_	_
Sauer, Larry	1	\$45,000	\$5,000
Saunders, Shirley	-	-	-
Saunders, William	2	\$11,400	-
Schulman, Lynn	-	· ,	-
Schultheis, Magdalena	2	\$15,000	-
Scissura, Carlo	1	\$6,000	-
Seabrook, Larry	-	-	-
Sears, Helen	-	-	-
Seeman, Craig	1	\$1,200	\$1,200
Sementilli, Egidio	2	\$1,900	\$1,900
Seminara, Joanne	2	\$36,000	-
Seminerio, John	1	\$25,000	-
Serrano, Jose	-	-	-
Sharpe, Wellington	4	\$12,000	\$12,000
Shepard, Joyce	1	\$10,000	-
Sica, Philip	1	\$4,000	-
Simon, Lew	-	-	-
Singer, Pat	-	-	-
Singh, Inderjit	1	\$5,307	\$5,307
Smith, Larry	1	\$28,000	\$20,000
Snyder, Gary	-	-	-
Spalter, Laura	1	\$1,000	-
Spencer, Tony	-	-	-
Spirgel, Samuel	1	\$5,000	-

Data as of April 30, 2002



40 Rector Street, 7th Floor, New York, NY 10006 tel. 212.306.7100 fax 212.306.7143 www.cfb.nyc.ny.us info@cfb.nyc.ny.us

Click here to return to main menu

APPENDIX F LOANS

	Number of	Total	Aggregate Amount
Candidate	Lenders	Loans	Outstanding
City Council			
Stavitsky, Inna	1	\$7,500	-
Stewart, Kendall	1	\$20,000	-
Taitt, Samuel	4	\$4,000	-
Taliaferro, Phyllis	-	-	-
Taveras, Germania	2	\$4,500	\$4,500
Thakral, Jairam	1	\$25,000	\$4,250
Tiraco, Joseph	1	\$500	\$500
Toney, Vaughan	-	-	-
Toppin, Roger	-	-	-
Torres, Mario	-	-	-
Vallone, Jr., Peter	-	-	-
Van Bramer, James	-	-	-
Vann, Albert	1	\$5,000	\$5,000
Vargas, Ruben	2	\$5,600	\$5,600
Vassos, Sandra	-	-	-
Vernet, Jean	1	\$2,500	\$2,500
Viest, Nicholas	1	\$13,800	-
Villaverde, Sergio	-	-	-
Vogel, Mark	-	_	_
Wai, Sidique	5	\$6,100	_
Walker, Willie	2	\$501	\$1
Walsh, Ryan	-	-	-
Wasserman, Abraham	_	_	-
Wein, Joseph Funicell	1	\$2,500	\$2,500
Weir, Elias	-	-	-
Weprin, David	-	-	_
Williams, Charles	1	\$7,000	_
Williams, Peter	-	-	_
Wilson, Jay	_	_	_
Wilson, John	1	\$2,679	\$2,679
Wooten, Donald	-	,0.0	-
Yassky, David	_	_	_
Zapiti, Mike	2	\$24,450	\$24,450
Zett, Lori	-	-	-
Total	149	\$1,187,278	\$421,281
Total	175	\$3,731,067	\$931,484

Data as of April 30, 2002



Candidate	Total Primary Payment	Total Runoff/Rerun Payment	Total General Payment	Total Payment
Office: Mayor			·	
Badillo, Herman	356,723			356,723
Ferrer, Fernando	2,297,546	574,387		2,871,933
Golding, Kenneth				
Green, Mark	2,846,148	711,537	976,545	4,534,230
Hevesi, Alan	2,641,247			2,641,247
Kramer, Kenny				
Leighton, Thomas				
Spitz, George				
Vallone, Peter	2,458,534			2,458,534
Willebrand, Julia				
Number of Candidates paid in Primary for this office: 5 Number of Candidates paid in General for this office: 1 Number of Candidates paid in Runoff for this office: 2 Number of Candidates for this office: 10	10,600,198	1,285,924	976,545	12,862,667
Office: Public Advocate				
Colon, Willie				
DiBrienza, Stephen	1,069,324	267,331		1,336,655
Flaxman, Sheila				
Freed, Kathryn	626,484			626,484
Gotbaum, Betsy	1,213,080	303,270	89,928	1,606,278
Siegel, Norman	508,893	114,407		623,300
Stringer, Scott	950,692	237,673	35,356	1,223,721
Number of Candidates paid in Primary for this office: 5 Number of Candidates paid in General for this office: 2 Number of Candidates paid in Runoff for this office: 4 Number of Candidates for this office: 7	4,368,473	922,681	125,284	5,416,438
Office: Comptroller				
Berman, Herbert	1,487,732		75,432	1,563,164
Thompson, Jr., William	895,228		115,720	1,010,948
Number of Candidates paid in Primary for this office: 2 Number of Candidates paid in General for this office: 2 Number of Candidates paid in Runoff for this office: 0 Number of Candidates for this office: 2	2,382,960		191,152	2,574,112
Office: Borough President				
Carrion, Jr., Adolfo Borough: Bronx	346,954		61,782	408,736
Eisland, June Borough: Bronx Espada, Jr., Pedro Borough: Bronx	316,548			316,548



Candidate		Total Primary	Total Runoff/Rerun	Total General	Total Payment
		Payment	Payment	Payment	1 dyment
Office: Borough President	Paraugh: Manhattan			444.452	444 450
Fields, C Virginia	Borough: Manhattan			444,452	444,452
Fields, Jessie	Borough: Manhattan	647.250		135,904	135,904
Fisher, Kenneth	Borough: Brooklyn	647,350			647,350
Gadson, Jeanette	Borough: Brooklyn	491,966			491,966
Gresser, Carol	Borough: Queens	535,504			535,504
Law, Ronald	Borough: Bronx	206.094			206.094
Leffler, Sheldon	Borough: Queens	296,084			296,084
Maio, Danniel	Borough: Manhattan	0.47.050		540.044	4 400 004
Markowitz, Marty	Borough: Brooklyn	647,350		518,944	1,166,294
Marshall, Helen	Borough: Queens	581,444		48,540	629,984
Molinaro, James	Borough: Staten Island	605,615		264,418	870,033
Nunes-Ueno, Paulo	Borough: Brooklyn			0.47.050	0.47.050
O'Donovan, Jerome	Borough: Staten Island			647,350	647,350
Stabile, Alfonso	Borough: Queens			5 4.000	
Straniere, Robert	Borough: Staten Island	233,756		54,632	288,388
Walker, John	Borough: Staten Island			44,748	44,748
Williams-Pereira, Dorothy	Borough: Queens	·			
Number of Candidates paid in Prin Number of Candidates paid in Gen Number of Candidates paid in Ru Number of Candida	eral for this office: 9	4,702,571		2,220,770	6,923,341
Office: City Council					
Aboulafia, Sandy	District: 44	41,080			41,080
Adams, Jackie	District: 7				
Addabbo, Joseph	District: 32	75,350		71,059	146,409
Alamo, Agustin	District: 14	25,000		2,440	27,440
Allen, William	District: 9	62,990		•	62,990
Alleyne, Alithia	District: 40	·			,
Alonso, Miguel	District: 37	36,121		680	36,801
Andrews, Jr., Anthony	District: 28	68,580		20,156	88,736
Ariola, JoAnn	District: 32	,		69,816	69,816
Atwood King, Elizabeth	District: 46			,	,
Avella, Tony	District: 19	75,350		75,170	150,520
Bader, Paul	District: 39	75,350		-,	75,350
		. 5,555			. 5,550
Baez, Maria	District: 14	75,350		14,912	90,262



40 Rector Street, 7th Floor, New York, NY 10006 tel. 212.306.7100 fax 212.306.7143 www.cfb.nyc.ny.us info@cfb.nyc.ny.us

Candidate		Total Primary Payment	Total Runoff/Rerun Payment	Total General Payment	Total Payment
		rayın c ıll	гаушеш	гаушеш	
Office: City Council Barron, Charles	District: 42	75,350		12,660	88,010
Bastone, Terry	District: 42	47,292		12,000	47,292
Benjamin, Michael	District: 16	75,280		32,946	108,226
-	District: 7			32,940	19,520
Bernace, Victor Bilal, Aziz		19,520			19,520
	District: 28	E4 676			E4 676
Blake, James	District: 31	51,676			51,676
Bloodsaw, Daryl	District: 7	37,312		05.704	37,312
Bouchard, Michelle	District: 3	75.050		65,704	65,704
Brewer, Gale	District: 6	75,350		75,350	150,700
Brook Krasny, Alec	District: 47	54,328			54,328
Brooks, Curtis	District: 12				
Brown, Everly	District: 31				
Brown, Michael	District: 6				
Cammarata, Joseph	District: 49			73,868	73,868
Carroll, John	District: 39	75,350			75,350
Castellanos, Francesca	District: 10	21,292			21,292
Cermeli, Robert	District: 30	49,572			49,572
Chan, Louisa	District: 25	29,444			29,444
Cheliotes, Arthur	District: 19	75,350			75,350
Chen, Ethel	District: 20	75,350			75,350
Chin, Margaret	District: 1	90,053		74,070	164,123
Chin, Rockwell	District: 1	91,333		75,350	166,683
Chou, Evergreen	District: 20				
Ciafone, John	District: 22				
Clarke, Amanda	District: 31				
Clarke, Yvette	District: 40			74,460	74,460
Cohn, Steven	District: 33	73,850		73,310	147,160
Comrie, Leroy	District: 27	71,388			71,388
Conley, Jr., Joseph	District: 26	75,350			75,350
Cook, Kenneth	District: 40				
Cooper-Gregory, Helen	District: 27	75,350			75,350
Crowley, Elizabeth	District: 30	74,825		70,271	145,096
Curran, Robert	District: 32	•			
Curry, Anthony	District: 16				
Davis, James	District: 35	75,350		9,532	84,882
DeBlasio, Bill	District: 39	75,350		50,980	126,330
				<u>Data as o</u>	f April 30, 2002



Candidate		Total Primary Payment	Total Runoff/Rerun Payment	Total General Payment	Total Payment
Office: City Council		1 ayınıent	1 ayınıcını	1 dyment	,
Del Giorno, Jon	District: 49	75,350			75,350
Del Villar, Angel	District: 21	. 0,000			. 0,000
DeMarco Jr., Alexander	District: 51				
Diamondstone, Kenneth	District: 33	75,350		19,596	94,946
Dilan, Erik	District: 37	73,180		7,724	80,904
Dotson, Heyward	District: 7	,		,	,
Doukas, Peter	District: 4	65,048			65,048
Eagan, Ann	District: 26	,			,
Espada, Pedro	District: 17	55,900			55,900
Evans, Jeanette	District: 29				
Faison, Barbara	District: 42				
Falcon-Lopez, Miriam	District: 8				
Farrell, Matthew	District: 26	75,350			75,350
Felder, Simcha	District: 44	75,350		75,350	150,700
Fidler, Lewis	District: 46	75,350		64,580	139,930
Flores-Vazquez, Martha	District: 20			39,476	39,476
Foley, Ronald	District: 6				
Foster, Helen	District: 16	75,350		56,448	131,798
Frank, John	District: 19	52,968			52,968
Fratta, John	District: 1	91,333			91,333
Fullard, Henrietta	District: 31				
Gallagher, Dennis	District: 30			75,350	75,350
Gangemi, Ursula	District: 43	48,480			48,480
Gennaro, James	District: 24	75,350		58,264	133,614
Gerson, Alan	District: 1	91,333		74,450	165,783
Gioia, Eric	District: 26	75,350		41,596	116,946
Golden, Martin	District: 43			75,350	75,350
Golub, Jay	District: 2			19,900	19,900
Gonzalez-Jarrin, Aida	District: 21	71,940			71,940
Graziano, Paul	District: 20	26,384		936	27,320
Greco, Jr., Rudolph	District: 25	75,350			75,350
Greenwood, Doreen	District: 46	62,340		16,592	78,932
Grodenchik, Barry	District: 24	75,350		72,276	147,626
Gutnik, Oleg	District: 47	70,648		20,260	90,908
Haber, Jason	District: 6				
Hammerman, Craig	District: 39	75,350			75,350

Data as of April 30, 2002



40 Rector Street, 7th Floor, New York, NY 10006 tel. 212.306.7100 fax 212.306.7143 www.cfb.nyc.ny.us info@cfb.nyc.ny.us

Candidate		Total Primary Payment	Total Runoff/Rerun Payment	Total General Payment	Total Payment
Office: City Council		J			<u> </u>
Hernandez, Louis	District: 37				
Herz, David	District: 6				
Hikind, Libby	District: 50	75,350		36,888	112,238
Hochhauser, Joseph	District: 47	21,956		3,064	25,020
Howell, Carol	District: 31				
Hoylman, Brad	District: 1	91,333			91,333
Hughes, Michael	District: 7				
Hui, Kwong	District: 1	91,333		51,640	142,973
Hunter, Robert	District: 35				
Hylton, Christian	District: 45	51,732			51,732
lannece, Jerry	District: 19	75,350		29,252	104,602
Imprescia, Richard	District: 11				
Jackson, Gregory	District: 42				
Jackson, Robert	District: 7	75,350		18,400	93,750
James, Letitia	District: 35	75,350			75,350
Jannaccio, Richard	District: 20	28,736			28,736
Jefferson, Charlotte	District: 31	43,024			43,024
Jeffries-El, Joseph	District: 42				
Jenkins, Cynthia	District: 27				
Jenkins, Patrick	District: 28				
Jennings, Jr., Allan	District: 28	40,280		1,064	41,344
Jodha, Rameshwar	District: 28				
Jorge, Chris	District: 32	45,580			45,580
Kann, Gerald	District: 22				
Katz, Melinda	District: 29	75,350		75,350	150,700
Kaufman, Jordan	District: 1				
Kearney, Michael	District: 26	75,350			75,350
Kinard, Stanley	District: 36				
Koppell, G Oliver	District: 11	75,350		72,740	148,090
Lanza, Andrew	District: 51	68,184		29,168	97,352
Lasher, Susan	District: 47	48,956			48,956
Lesczynski, James	District: 5				
Levine, Mark	District: 7	73,320			73,320
Levy, Abraham	District: 46	55,412			55,412
Lewis, Anna	District: 6	73,928		3,184	77,112
Lewis, Edward	District: 31	30,720			30,720




APPENDIX G CANDIDATE PAYMENTS SUMMARY (DATA FOR PARTICIPANTS ONLY)

Candidate		Total Primary	Total Runoff/Rerun	Total General	Total Payment
		Payment	Payment	Payment	Payment
Office: City Council	District 40				
Lewis, Prince	District: 42	75.050		75 470	450 500
Liu, John	District: 20	75,350		75,170	150,520
Lizardo, Roberto	District: 10	75,350		F2 672	75,350
Lobo, Rene	District: 29 District: 2	75 250		52,672	52,672
Luciana Falina		75,350		68,332	143,682
Luciano, Felipe	District: 8	41,648		75.050	41,648
Marchant, Garth	District: 28	34,736		75,350	110,086
Martin, Yolanda	District: 37				
Martinez, George	District: 38	75.050			75.050
Martinez, Juan	District: 34	75,350		50.000	75,350
Martinez, Miguel	District: 10	74,850		53,936	128,786
Mascitti, Michael	District: 22	00.440			00.440
Mateo, Heriberto	District: 37	62,116		04.704	62,116
Mattera, Gloria	District: 39			31,704	31,704
McCleary, Michelle	District: 9				
McKay, Ed	District: 27	75.050		== 0=0	450 500
McMahon, Michael	District: 49	75,350		75,350	150,700
Miller, Robert	District: 44	75,350		59,768	135,118
Miranda, Anthony	District: 34				
Monserrate, Hiram	District: 21	74,430			74,430
Montano, Armando	District: 18	90,883			90,883
Moran, Janey	District: 51			56,284	56,284
Morgan, Ishmael	District: 27			21,800	21,800
Morillo, Pedro	District: 7				
Morisete-Romero, Victor	District: 10	75,350			75,350
Moskowitz, Eva	District: 4	75,350		75,150	150,500
Nelson, Michael	District: 48			63,168	63,168
Norman, Edward	District: 34	65,496			65,496
Oddo, James	District: 50			75,350	75,350
O'Malley, Patrick	District: 26	68,724			68,724
Ortiz, Jr., Edwin	District: 15	31,308		15,444	46,752
Palmer, Samuel	District: 45	75,350			75,350
Park, Terence	District: 20	64,860			64,860
Parker, Kevin	District: 45	75,350			75,350
Perez, Richard	District: 37	63,756			63,756
Perkins, Bill	District: 9	75,350		46,300	121,650

Data as of April 30, 2002

Data as of April 30, 2002



40 Rector Street, 7th Floor, New York, NY 10006 tel. 212.306.7100 fax 212.306.7143 www.cfb.nyc.ny.us info@cfb.nyc.ny.us

On dideta		Total Primary	Total Runoff/Rerun	Total General	Total
Candidate		Payment	Payment	Payment	Payment
Office: City Council					
Pina, Tirso	District: 10				
Poisson, Lola	District: 40				
Puello, Giovanni	District: 10	37,084		13,768	50,852
Pugliese, Anthony	District: 39	75,350			75,350
Purcell, Frances	District: 40	67,932			67,932
Quinn, Christine	District: 3				
Recchia, Domenic	District: 47	75,350		44,028	119,378
Reed, Philip	District: 8	75,350		75,350	150,700
Reich, David	District: 24	75,350			75,350
Reiss, David	District: 33	46,048			46,048
Reyna, Diana	District: 34	75,350		74,952	150,302
Rivera, Joel	District: 15	50,340		20,104	70,444
Roberts, Edward	District: 40	37,780			37,780
Rodriguez, Angel	District: 38			75,350	75,350
Rodriguez, Elizabeth	District: 18	31,685			31,685
Rodriguez, Ydanis	District: 10	69,780		45,838	115,618
Romero, Michelle	District: 37	22,172			22,172
Rose, Deborah	District: 49	75,350		57,116	132,466
Rosero, Luis	District: 21	45,288			45,288
Ruiz, Jr., Israel	District: 14				
Rupnarain, Trevor	District: 28	75,350			75,350
Saffran, Dennis	District: 19			75,350	75,350
Sanchez, Cynthia	District: 47				
Sanders, Jr., James	District: 31	60,152			60,152
Sansivieri, Linda	District: 30	67,336			67,336
Sauer, Larry	District: 6	62,436			62,436
Saunders, Shirley	District: 12	75,350			75,350
Saunders, William	District: 35	42,075			42,075
Schulman, Lynn	District: 29	74,920			74,920
Schultheis, Magdalena	District: 25	38,088			38,088
Scissura, Carlo	District: 43	75,350			75,350
Seabrook, Larry	District: 12	75,350		7,836	83,186
Sears, Helen	District: 25	74,850		42,544	117,394
Seeman, Craig	District: 33	, ,		31,632	31,632
Sementilli, Egidio	District: 13	83,805		•	83,805
Seminara, Joanne	District: 43	75,350		75,350	150,700
· · · · · · · · · · · · · · · · · ·		. 5,553		,000	



Candidate		Total Primary Payment	Total Runoff/Rerun Payment	Total General Payment	Total Payment
Office: City Council					
Seminerio, John	District: 32	74,350			74,350
Serrano, Jose	District: 17	58,348		16,812	75,160
Sharpe, Wellington	District: 40				
Shepard, Joyce	District: 19	55,100			55,100
Sica, Philip	District: 23			14,632	14,632
Simon, Lew	District: 32	74,750			74,750
Singer, Pat	District: 47	59,380		1,944	61,324
Singh, Inderjit	District: 28				
Smith, Larry	District: 27				
Snyder, Gary	District: 6			19,124	19,124
Spalter, Laura	District: 11	75,350			75,350
Spencer, Tony	District: 7	50,782			50,782
Spirgel, Samuel	District: 44	75,350		22,104	97,454
Stavitsky, Inna	District: 47	53,384			53,384
Stewart, Kendall	District: 45			75,350	75,350
Taitt, Samuel	District: 45	57,694			57,694
Taliaferro, Phyllis	District: 46				
Taveras, Germania	District: 37				
Thakral, Jairam	District: 23	75,064			75,064
Tiraco, Joseph	District: 29				
Toney, Vaughan	District: 45	75,350			75,350
Toppin, Roger	District: 12				
Torres, Mario	District: 7			75,350	75,350
Vallone, Jr., Peter	District: 22	75,150		39,760	114,910
Van Bramer, James	District: 25	75,350		57,796	133,146
Vann, Albert	District: 36			75,200	75,200
Vargas, Ruben	District: 10				
Vassos, Sandra	District: 22			68,234	68,234
Vernet, Jean	District: 40	64,932		5,732	70,664
Viest, Nicholas	District: 4			58,488	58,488
Villaverde, Sergio	District: 14				
Vogel, Mark	District: 11	50,112			50,112
Wai, Sidique	District: 35			62,184	62,184
Walker, Willie	District: 9				
Walsh, Ryan	District: 20				
Wasserman, Abraham	District: 35	41,656			41,656



40 Rector Street, 7th Floor, New York, NY 10006 tel. 212.306.7100 fax 212.306.7143 www.cfb.nyc.ny.us info@cfb.nyc.ny.us

APPENDIX G CANDIDATE PAYMENTS SUMMARY (DATA FOR PARTICIPANTS ONLY)

Candidate		Total Primary Payment	Total Runoff/Rerun Payment	Total General Payment	Total Payment
Office: City Council					
Wein, Joseph Funicell	District: 50	61,260			61,260
Weir, Elias	District: 46				
Weprin, David	District: 23	75,350		70,500	145,850
Williams, Charles	District: 14	35,808			35,808
Williams, Peter	District: 35	75,350			75,350
Wilson, Jay	District: 2				
Wilson, John	District: 13				
Wooten, Donald	District: 42				
Yassky, David	District: 33	75,350		75,350	150,700
Zapiti, Mike	District: 22				
Zett, Lori	District: 24				
Number of Candidates paid in I	Primary for this office: 148	9,563,682		4,205,188	13,768,870
Number of Candidates paid in (
Number of Candidates paid in	Runoff for this office: 0				
Number of Can	didates for this office: 241				
Total Number of Candid	ates paid in Primary: 170	31,617,884	2,208,605	7,718,939	41,545,428
	lates poid in Constal, 102				

Total Number of Candidates paid in General: 103 Total Number of Candidates paid in Runoff: 6

Total Number of Candidates: 280

40 Rector Street, 7th Floor, New York, NY 1000 tel. 212.306.7100 fax 212.306.7143 www.cfb.nyc.ny.us info@cfb.nyc.ny.us

APPENDIX H

CANDIDATES' FINANCIAL SUMMARY

(DATA FOR PARTICIPANTS ONLY)

Condidata	Net Contributions	Number of Contributors	Misc. Receipts	Public Funds Payments	Public Funds Returned	Loans Received	Loans Paid\ Forgiven	Net Expenditures	Outstanding Liabilities
Candidate				- uyoo					
Mayor Badillo, Herman	\$543,671	1,997	_	\$356,723	_	\$120,000	_	\$659,919	\$241,163
Ferrer, Fernando	\$5,411,381	6,571	\$689,517	\$2,871,933		Ψ120,000	_	\$8,693,527	. ,
Golding, Kenneth B	ψο, τι, σοι	0,57 1	φοσσ,στ	Ψ2,07 1,000	_	_	_	\$13,536	
Green, Mark	\$11,232,542	9,597	\$675,148	\$4,534,230	_	\$1,000,000	\$1,001,458	\$16,240,742	
Hevesi, Alan G	\$7,181,254	9,535	\$445,870	\$2,641,247	\$2,641,247	\$469	\$469	\$6,269,713	
Kramer, Kenny	\$16,590	109	ψo,o. o	-	-	\$100	\$100	\$12,025	
Leighton, Thomas K	\$500	4	\$2	_	-	\$420	-	\$836	
Spitz, George N	\$6,029	20	Ψ <u>-</u>	-	_	-	_	\$4,925	
Vallone, Peter F	\$4,744,305	5,507	\$213,613	\$2,458,534	\$908,325	_	_	\$6,300,709	
Willebrand, Julia A	\$8,658	169	-	-	-	-	-	\$7,396	
Total	\$29,144,930	33,509	\$2,024,150	\$12,862,667	\$3,549,572	\$1,120,989	\$1,002,027	\$38,203,328	\$295,848
Public Advocate									
Colon, Willie	-	-	-	-	-	-	-	-	-
DiBrienza, Stephen	\$729,814	3,015	\$50,000	\$1,336,655	\$72,046	\$150,000	\$100,446	\$1,903,075	-
Flaxman, Sheila S	\$1,812	22	\$152	-	-	-	-	\$1,812	\$586
Freed, Kathryn E	\$523,964	1,535	\$3,557	\$626,484	-	-	-	\$1,136,148	\$36,729
Gotbaum, Betsy	\$1,763,942	2,131	\$1,099,233	\$1,606,278	\$316	\$150,000	\$150,000	\$3,400,974	-
Siegel, Norman H	\$572,515	1,744	\$578,842	\$623,300	-	-	-	\$1,146,735	\$56,226
Stringer, Scott M	\$1,155,209	2,515	\$11,620	\$1,223,721	\$188,735	\$90,000	\$90,215	\$2,189,463	\$3,450
Total	\$4,747,256	10,962	\$1,743,404	\$5,416,438	\$261,097	\$390,000	\$340,661	\$9,778,207	\$96,991
Comptroller									
Berman, Herbert E	\$1,800,352	2,832	\$29,063	\$1,563,164	-	-	-	\$3,392,913	\$29,579
Thompson, Jr., William C	\$1,870,172	3,342	\$401,601	\$1,010,948	-	\$330,000	\$330,000	\$2,873,409	\$90,055
Total	\$3,670,524	6,174	\$430,664	\$2,574,112	-	\$330,000	\$330,000	\$6,266,322	\$119,634
Borough President									
Carrion, Jr., Adolfo	\$521,880	1,330	\$4,397	\$408,736	-	\$200,000	\$125,000	\$1,008,437	\$400
Eisland, June M	\$266,183	774	\$185,923	\$316,548	-	-	-	\$657,095	\$1,800

Data as of April 30, 2002

www.cfb.nyc.ny.us info@cfb.nyc.ny.us

APPENDIX H

CANDIDATES' FINANCIAL SUMMARY

0 - 11 1-4	Net Contributions	Number of Contributors	Misc. Receipts	Public Funds Payments	Public Funds Returned	Loans Received	Loans Paid\ Forgiven	Net Expenditures	Outstanding Liabilities
Candidate Borough President	Contributions	Contributors	Receipts	1 dyments	Hotarnoa	Received	rorgiven	Experientares	Liabilities
Espada, Jr., Pedro	\$123,552	425	_	_	_	\$192,018	_	\$318,020	\$286,807
Fields, C Virginia	\$555,418	1,328	\$283	\$444,452		ψ192,010	_	\$962,209	. ,
Fields, Jessie	\$66,166	415	Ψ205	\$135,904	-	\$40,000	\$40,116	\$203,051	
Fisher, Kenneth K	\$981,342	2,675	\$868	\$647,350	\$1,750	φ+0,000	φ+0,110	\$1,310,970	• •
Gadson, Jeanette	\$288,846	1,615	φοσο -	\$491,966	ψ1,700 -	_	_	\$776,187	
Gresser, Carol A	\$445,286	1,471	_	\$535,504	_	\$250,000	\$180,000	\$1,067,728	
Law, Ronald	\$11,464	75	_	φοσο,σσ-	_	Ψ200,000	Ψ100,000	\$9,940	
Leffler, Sheldon S	\$188,079	1,132	\$133	\$296,084	_	\$15,000	\$10,000	\$525,641	
Maio, Danniel S	\$10,382	21	ψ.00 -	Ψ200,001	_	\$5,600		\$9,270	
Markowitz, Marty	\$590,476	3,217	\$5,000	\$1,166,294	\$157,159	φο,σσσ -	ψο,σσσ -	\$1,591,968	
Marshall, Helen M	\$470,997	1,900	-	\$629,984	ψ.σ.,.σσ -	-	_	\$1,099,422	
Molinaro, James P	\$545,087	1,513	\$500	\$870,033	-	\$182	\$182	\$1,437,355	
Nunes-Ueno, Paulo	\$3,185	1	-	-	-	-	-	\$1,172	
O'Donovan, Jerome X	\$351,242	1,940	\$1,639	\$647,350	\$789	_	-	\$999,778	
Stabile, Alfonso C	\$97,709	416	\$20	-	-	-	-	\$93,429	
Straniere, Robert A	\$138,395	661	\$162,556	\$288,388	\$1,550	-	-	\$427,701	
Walker, John P	\$11,577	154	-	\$44,748	\$38	-	-	\$56,293	-
Williams-Pereira, Dorothy	\$596	16	-	-	-	-	-	\$465	
Total	\$5,667,862	21,079	\$361,319	\$6,923,341	\$161,286	\$702,800	\$360,898	\$12,556,131	\$462,828
City Council									
Aboulafia, Sandy	\$19,295	157	-	\$41,080	-	-	-	\$60,506	\$4,370
Adams, Jackie R	\$24,015	273	\$25	-	-	-	-	\$24,988	\$11,300
Addabbo, Joseph P	\$119,156	561	-	\$146,409	-	\$5,000	\$5,000	\$264,940	\$10,000
Alamo, Agustin	\$7,175	95	\$13	\$27,440	-	-	-	\$32,195	\$3,500
Allen, William A	\$26,940	274	-	\$62,990	-	\$17,000	\$17,000	\$80,444	\$20,639
Alleyne, Alithia	\$14,520	118	-	-	-	-	-	\$20,259	\$4,657
Alonso, Miguel	\$9,539	100	\$54	\$36,801	-	-	-	\$46,323	-
Andrews, Jr., Anthony D	\$64,850	383	-	\$88,736	-	-	-	\$150,439	-



tel. 212.306.7100 fax 212.306.7143 www.cfb.nyc.ny.us info@cfb.nyc.ny.us

Candidate	Net Contributions	Number of Contributors	Misc. Receipts	Public Funds Payments	Public Funds Returned	Loans Received	Loans Paid\ Forgiven	Net Expenditures	Outstanding Liabilities
City Council									
Ariola, JoAnn	\$36,749	163	-	\$69,816	-	\$20,000	\$20,000	\$151,174	\$18,043
Atwood King, Elizabeth	\$9,332	136	-	-	-	-	-	\$9,557	-
Avella, Tony	\$139,250	535	\$2,780	\$150,520	-	-	-	\$288,485	-
Bader, Paul	\$67,885	318	-	\$75,350	-	\$41,000	\$41,000	\$152,809	-
Baez, Maria	\$54,245	376	-	\$90,262	-	-	-	\$128,128	\$13,745
Banks, Steven R	\$108,068	684	-	\$75,350	\$10,518	-	-	\$172,451	\$105
Barron, Charles	\$47,284	397	\$447	\$88,010	-	\$3,500	\$3,500	\$135,511	\$9,368
Bastone, Terry A	\$14,986	228	-	\$47,292	-	-	-	\$62,059	\$12,097
Benjamin, Michael A	\$61,878	475	\$500	\$108,226	\$13,509	-	-	\$157,407	-
Bernace, Victor A	\$16,963	186	-	\$19,520	\$2,000	-	-	\$34,561	-
Bilal, Aziz	\$13,833	156	-	-	-	-	-	\$16,136	\$419
Blake, James	\$31,927	389	-	\$51,676	-	\$19,233	\$17,825	\$81,416	\$18,539
Bloodsaw, Daryl G	\$16,364	180	\$103	\$37,312	-	\$17,501	\$10,000	\$60,194	\$11,126
Bouchard, Michelle	\$40,814	278	\$53	\$65,704	-	\$15,200	\$15,200	\$107,584	\$3,605
Brewer, Gale A	\$139,352	909	-	\$150,700	\$90,000	-	-	\$189,078	-
Brook Krasny, Alec	\$24,789	153	-	\$54,328	-	\$10,000	\$7,000	\$80,919	\$9,982
Brooks, Curtis	\$530	7	-	-	-	-	-	\$216	-
Brown, Everly D	\$21,500	160	-	-	-	\$1,000	\$1,000	\$20,454	-
Brown, Michael E	\$7,690	96	-	-	-	\$24,000	\$9,500	\$8,941	\$317,999
Cammarata, Joseph F	\$24,711	254	\$628	\$73,868	\$5,350	\$4,700	\$4,700	\$93,856	\$1
Carroll, John W	\$65,444	303	-	\$75,350	-	\$9,000	\$6,447	\$143,268	-
Castellanos, Francesca M	\$5,635	116	-	\$21,292	-	\$7,000	\$7,000	\$26,868	-
Cermeli, Robert	\$20,844	202	-	\$49,572	\$3,428	-	-	\$67,298	-
Chan, Louisa M	\$13,930	130	-	\$29,444	-	\$1,480	\$1,480	\$48,419	\$4,750
Cheliotes, Arthur	\$146,955	444	-	\$75,350	-	-	-	\$279,937	\$13,659
Chen, Ethel T	\$80,170	344	-	\$75,350	-	\$32,700	\$7,255	\$172,815	-
Chin, Margaret S	\$98,886	692	\$10	\$164,123	-	\$3,000	\$3,000	\$262,255	\$579
Chin, Rockwell J	\$142,476	985	-	\$166,683	\$3,074	-	-	\$365,061	\$424

Candidate	Net Contributions	Number of Contributors	Misc. Receipts	Public Funds Payments	Public Funds Returned	Loans Received	Loans Paid\ Forgiven	Net Expenditures	Outstanding Liabilities
City Council									
Chou, Evergreen C	\$3,409	75	-	-	-	\$1,600	\$1,600	\$3,151	-
Ciafone, John J	\$14,665	149	-	-	-	-	-	\$17,936	\$38,500
Clarke, Amanda L	\$29,926	223	-	-	-	\$9,000	\$5,650	\$34,685	-
Clarke, Yvette D	\$68,933	407	\$403	\$74,460	-	-	-	\$145,159	\$5,794
Cohn, Steven D	\$317,459	936	-	\$147,160	\$147,160	-	-	\$159,838	-
Comrie, Leroy	\$87,570	437	-	\$71,388	-	-	-	\$145,286	\$17,855
Conley, Jr., Joseph T	\$87,041	288	-	\$75,350	\$8,449	-	-	\$153,942	-
Cook, Kenneth E	-	-	-	-	-	-	-	-	-
Cooper-Gregory, Helen A	\$33,369	338	\$173	\$75,350	\$1,706	-	-	\$107,186	-
Crowley, Elizabeth S	\$115,125	620	-	\$145,096	-	-	-	\$163,518	\$12,500
Curran, Robert E	-	-	-	-	-	-	-	-	-
Curry, Anthony	\$13,502	132	-	-	-	-	-	\$9,265	\$29,412
Davis, James E	\$45,380	258	\$18	\$84,882	-	-	-	\$129,543	\$57,425
DeBlasio, Bill	\$174,313	562	\$466	\$126,330	-	-	-	\$295,310	\$31,113
Del Giorno, Jon R	\$138,899	706	-	\$75,350	\$61,875	-	-	\$152,374	-
Del Villar, Angel	\$28,058	268	-	-	-	-	-	\$21,507	\$4,919
DeMarco Jr., Alexander A	\$8,990	103	-	-	-	-	-	\$8,006	\$755
Diamondstone, Kenneth A	\$50,259	337	-	\$94,946	\$2,900	-	-	\$141,544	-
Dilan, Erik M	\$50,629	340	-	\$80,904	-	-	-	\$131,470	\$2,140
Dotson, Heyward H	-	-	-	-	-	-	-	-	-
Doukas, Peter G	\$35,550	168	\$2,500	\$65,048	-	\$4,705	\$4,705	\$101,754	\$1,596
Eagan, Ann	\$3,113	70	-	-	-	-	-	\$3,007	-
Espada, Pedro G	\$19,546	153	-	\$55,900	\$497	-	-	\$74,702	\$685
Evans, Jeanette	\$1,745	29	-	-	-	-	-	\$1,732	-
Faison, Barbara	\$6,949	27	-	-	-	-	-	-	-
Falcon-Lopez, Miriam T	\$5,575	77	-	-	-	-	-	\$2,650	-
Farrell, Matthew J	\$83,440	464	-	\$75,350	-	-	-	\$155,949	\$3,000
Felder, Simcha	\$88,010	341	\$76,007	\$150,700	-	-	-	\$234,769	\$4,708



Candidate	Net Contributions	Number of Contributors	Misc. Receipts	Public Funds Payments	Public Funds Returned	Loans Received	Loans Paid\ Forgiven	Net Expenditures	Outstanding Liabilities
City Council									
Fidler, Lewis A	\$76,106	405	\$3	\$139,930	-	-	-	\$215,375	\$3,500
Flores-Vazquez, Martha	\$14,700	212	-	\$39,476	-	-	-	\$55,670	\$211
Foley, Ronald G	-	-	-	-	-	-	-	-	-
Foster, Helen D	\$97,618	522	-	\$131,798	\$33,668	\$40,000	\$40,000	\$196,604	-
Frank, John D	\$38,996	249	-	\$52,968	-	\$25,000	\$25,000	\$73,272	\$23,553
Fratta, John A	\$69,225	415	-	\$91,333	-	\$2,000	\$2,000	\$144,372	\$150
Fullard, Henrietta	\$8,894	273	-	-	-	-	-	\$5,007	\$165
Gallagher, Dennis P	\$77,588	452	-	\$75,350	-	-	-	\$153,652	\$315
Gangemi, Ursula A	\$15,035	122	-	\$48,480	-	-	-	\$44,806	\$51,004
Gennaro, James F	\$115,341	460	\$50	\$133,614	-	-	-	\$250,711	\$25,585
Gerson, Alan J	\$173,042	631	-	\$165,783	-	\$3,400	\$3,400	\$324,861	\$23,147
Gioia, Eric N	\$122,411	528	-	\$116,946	-	\$4,000	\$4,000	\$238,965	\$58,630
Golden, Martin J	\$222,055	578	\$192	\$75,350	-	-	-	\$295,119	\$6,120
Golub, Jay S	\$14,046	195	-	\$19,900	-	\$23,500	\$23,500	\$29,040	\$7,395
Gonzalez-Jarrin, Aida A	\$39,211	319	\$2,949	\$71,940	-	\$2,000	\$2,000	\$114,841	\$1,360
Graziano, Paul D	\$7,576	104	-	\$27,320	-	-	-	\$34,869	\$1,349
Greco, Jr., Rudolph E	\$44,224	326	-	\$75,350	\$14,047	-	-	\$105,499	-
Greenwood, Doreen A	\$37,625	216	-	\$78,932	-	\$50,670	\$43,755	\$123,286	\$18,041
Grodenchik, Barry	\$97,960	386	-	\$147,626	\$65,217	-	-	\$180,463	-
Gutnik, Oleg	\$58,332	250	\$2,500	\$90,908	-	\$47,701	\$15,000	\$185,406	\$125
Haber, Jason S	\$48,404	118	-	-	-	\$2,500	\$2,500	\$48,337	-
Hammerman, Craig R	\$32,291	333	-	\$75,350	\$19,198	-	-	\$88,431	-
Hernandez, Louis R	\$22,792	313	-	-	-	\$32,610	-	\$66,263	\$14,398
Herz, David R	\$2,700	26	-	-	-	-	-	\$2,351	-
Hikind, Libby N	\$65,241	323	\$256	\$112,238	-	\$2,500	\$2,500	\$167,502	\$21,234
Hochhauser, Joseph K	\$12,767	132	-	\$25,020	-	-	-	\$37,686	-
Howell, Carol B	\$3,377	96	-	-	-	-	-	\$3,154	-
Hoylman, Brad M	\$244,735	809	-	\$91,333	-	-	-	\$322,621	\$28,138

Candidate	Net Contributions	Number of Contributors	Misc. Receipts	Public Funds Payments	Public Funds Returned	Loans Received	Loans Paid\ Forgiven	Net Expenditures	Outstanding Liabilities
City Council									
Hughes, Michael B	\$5,430	85	-	-	-	\$2,000	\$2,000	\$4,797	\$7,800
Hui, Kwong T	\$53,767	441	\$498	\$142,973	-	-	-	\$193,131	-
Hunter, Robert	\$11,525	144	-	-	-	-	-	\$1,193	\$6,415
Hylton, Christian B	\$52,325	230	-	\$51,732	\$9,539	\$500	\$500	\$92,262	\$3,175
lannece, Jerry M	\$35,500	185	-	\$104,602	\$10,000	-	-	\$129,503	-
Imprescia, Richard V	\$3,125	52	-	-	-	-	-	\$1,448	-
Jackson, Gregory	\$41,030	182	-	-	-	-	-	\$34,981	\$54,088
Jackson, Robert	\$73,149	488	-	\$93,750	-	-	-	\$159,033	\$32,177
James, Letitia A	\$97,980	524	\$1,190	\$75,350	-	-	-	\$177,261	\$91,277
Jannaccio, Richard	\$12,295	99	\$24	\$28,736	\$13,687	-	-	\$26,525	\$160
Jefferson, Charlotte R	\$29,905	243	-	\$43,024	-	-	-	\$100,781	\$17,986
Jeffries-El, Joseph	\$18,295	130	-	-	-	\$28,224	-	\$56,505	\$18,039
Jenkins, Cynthia	\$1,825	45	-	-	-	-	-	\$575	-
Jenkins, Patrick B	\$21,848	107	-	-	-	-	-	\$5,762	-
Jennings, Jr., Allan W	\$19,113	212	-	\$41,344	-	\$10,500	-	\$31,155	\$23,891
Jodha, Rameshwar	\$23,604	146	\$653	-	-	\$10,579	-	\$36,374	\$653
Jorge, Chris	\$23,253	146	\$31	\$45,580	\$45,580	-	-	\$20,174	-
Kann, Gerald F	\$2,388	82	-	-	-	-	-	\$2,148	-
Katz, Melinda R	\$156,378	493	-	\$150,700	\$94,356	-	-	\$212,040	-
Kaufman, Jordan	-	-	-	-	-	-	-	-	-
Kearney, Michael G	\$59,895	212	-	\$75,350	\$532	-	-	\$134,711	-
Kinard, Stanley	\$1,010	9	-	-	-	-	-	\$555	-
Koppell, G Oliver	\$74,275	333	\$400	\$148,090	\$15,874	-	-	\$206,891	-
Lanza, Andrew J	\$43,185	237	-	\$97,352	-	-	-	\$139,725	\$14,351
Lasher, Susan	\$39,744	186	-	\$48,956	-	\$15,000	\$8,000	\$94,737	\$12,410
Lesczynski, James L	\$1,951	12	-	-	-	-	-	\$1,951	-
Levine, Mark D	\$112,409	434	-	\$73,320	-	-	-	\$189,551	\$553
Levy, Abraham	\$34,154	171	\$743	\$55,412	-	\$25,000	-	\$113,613	-

40 Rector Street, 7th Floor, New York, N' tel. 212.306.7100 fax 212.306.7143 www.cfb.nyc.ny.us info@cfb.nyc.ny.us

Candidate	Net Contributions	Number of Contributors	Misc. Receipts	Public Funds Payments	Public Funds Returned	Loans Received	Loans Paid\ Forgiven	Net Expenditures	Outstanding Liabilities
City Council									
Lewis, Anna R	\$42,853	251	\$180	\$77,112	-	\$53,300	-	\$136,880	\$790
Lewis, Edward J	\$8,881	149	-	\$30,720	\$585	-	-	\$38,840	-
Lewis, Prince D	-	-	-	-	-	-	-	-	-
Liu, John C	\$210,650	717	-	\$150,520	\$2,101	-	-	\$359,064	-
Lizardo, Roberto	\$57,270	316	\$320	\$75,350	-	\$13,000	\$8,000	\$140,449	-
Lobo, Rene	\$28,789	221	-	\$52,672	-	-	-	\$78,500	-
Lopez, Margarita	\$62,619	533	-	\$143,682	\$4,720	\$5,000	\$5,000	\$201,395	-
Luciano, Felipe J	\$51,664	241	-	\$41,648	-	-	-	\$94,890	\$8,221
Marchant, Garth I	\$39,596	391	-	\$110,086	-	-	-	\$150,009	\$67,278
Martin, Yolanda J	\$4,167	37	-	-	-	-	-	\$1,260	-
Martinez, George	\$25,775	352	-	-	-	\$12,000	-	\$31,415	\$17,488
Martinez, Juan D	\$87,330	456	-	\$75,350	-	\$11,639	\$11,639	\$174,622	\$4,685
Martinez, Miguel	\$104,605	478	-	\$128,786	-	-	-	\$231,295	-
Mascitti, Michael A	\$2,960	41	-	-	-	-	-	\$2,978	-
Mateo, Heriberto	\$28,502	161	-	\$62,116	-	-	-	\$87,972	\$20,295
Mattera, Gloria	\$9,729	223	\$311	\$31,704	\$1,251	\$2,000	\$2,000	\$40,357	-
McCleary, Michelle L	-	-	-	-	-	-	-	-	-
McKay, Ed	\$1,592	22	\$245	-	-	-	-	\$2,326	-
McMahon, Michael E	\$179,450	1,002	-	\$150,700	-	-	-	\$329,527	-
Miller, Robert J	\$82,559	441	-	\$135,118	\$481	-	-	\$217,876	-
Miranda, Anthony	\$30,506	195	\$4,000	-	-	-	-	\$29,620	\$6,563
Monserrate, Hiram	\$87,656	520	-	\$74,430	-	-	-	\$154,871	\$7,354
Montano, Armando	\$75,900	323	-	\$90,883	-	\$62,500	\$62,500	\$166,758	\$8,584
Moran, Janey	\$29,660	262	-	\$56,284	\$6,914	-	-	\$79,030	-
Morgan, Ishmael J	\$7,757	143	-	\$21,800	-	\$1,340	\$1,340	\$29,417	\$62
Morillo, Pedro	\$8,709	185	-	-	-	\$4,000	\$300	\$12,349	\$28,935
Morisete-Romero, Victor	\$84,723	397	\$6,156	\$75,350	-	-	-	\$166,050	-
Moskowitz, Eva S	\$207,850	621	\$245	\$150,500	-	\$500	-	\$352,213	\$4,872

40 Rector Street, 7th Floor, New York, N tel. 212.306.7100 fax 212.306.7143 www.cfb.nyc.ny.us info@cfb.nyc.ny.us

Candidate	Net Contributions	Number of Contributors	Misc. Receipts	Public Funds Payments	Public Funds Returned	Loans Received	Loans Paid\ Forgiven	Net Expenditures	Outstanding Liabilities
City Council									
Nelson, Michael C	\$27,187	142	\$150	\$63,168	\$2,590	-	-	\$90,481	-
Norman, Edward J	\$107,417	328	-	\$65,496	-	-	-	\$95,201	-
O'Malley, Patrick	\$43,643	300	-	\$68,724	-	-	-	\$110,618	\$10,756
Oddo, James S	\$88,235	378	-	\$75,350	\$827	-	-	\$163,077	-
Ortiz, Jr., Edwin O	\$14,419	184	-	\$46,752	-	-	-	\$5,888	\$55,970
Palmer, Samuel E	\$61,395	502	-	\$75,350	\$1,143	-	-	\$135,600	-
Park, Terence Y	\$62,073	235	-	\$64,860	-	-	-	\$131,089	\$3,212
Parker, Kevin	\$66,585	510	-	\$75,350	-	-	-	\$140,946	\$563
Perez, Richard	\$31,084	212	-	\$63,756	-	-	-	\$24,788	-
Perkins, Bill	\$75,920	386	-	\$121,650	\$24,888	-	-	\$172,652	-
Pina, Tirso S	\$8,625	97	-	-	-	\$800	-	\$12,758	\$32,520
Poisson, Lola	\$31,905	236	-	-	-	\$15,200	-	\$49,812	\$32,401
Puello, Giovanni	\$25,109	326	-	\$50,852	-	-	-	\$80,575	\$15,540
Pugliese, Anthony J	\$72,273	374	\$148	\$75,350	\$21,419	-	-	\$114,634	-
Purcell, Frances G	\$50,921	274	\$1,795	\$67,932	-	\$17,900	\$17,900	\$116,307	-
Quinn, Christine C	\$33,160	115	-	-	-	-	-	\$30,465	\$9,600
Recchia, Domenic M	\$60,864	363	-	\$119,378	-	\$11,299	\$11,299	\$176,387	\$20,000
Reed, Philip	\$99,852	474	\$21	\$150,700	\$45,292	-	-	\$201,737	-
Reich, David	\$33,903	184	\$68,336	\$75,350	\$3,134	-	-	\$109,669	-
Reiss, David J	\$27,936	203	\$1,000	\$46,048	\$3,688	-	-	\$71,787	-
Reyna, Diana	\$71,395	481	-	\$150,302	-	-	-	\$216,887	-
Rivera, Joel	\$47,288	278	\$3,097	\$70,444	-	-	-	\$112,666	\$3,979
Roberts, Edward A	\$21,249	178	-	\$37,780	-	\$22,360	-	\$75,728	\$49,125
Rodriguez, Angel	\$42,760	199	-	\$75,350	-	\$15,000	\$15,000	\$116,640	\$3,961
Rodriguez, Elizabeth	\$10,495	164	-	\$31,685	\$7,068	-	-	\$35,112	-
Rodriguez, Ydanis	\$71,973	544	\$2,085	\$115,618	-	-	-	\$189,390	\$968
Romero, Michelle	\$21,340	189	\$2,424	\$22,172	-	-	-	\$52,430	\$9,131
Rose, Deborah L	\$58,210	443	-	\$132,466	\$34,626	-	-	\$156,385	-

tel. 212.306.7100 fax 212.306.7143 www.cfb.nyc.ny.us info@cfb.nyc.ny.us

Candidate	Net Contributions	Number of Contributors	Misc. Receipts	Public Funds Payments	Public Funds Returned	Loans Received	Loans Paid\ Forgiven	Net Expenditures	Outstanding Liabilities
City Council									
Rosero, Luis	\$36,426	213	\$1,742	\$45,288	-	-	-	\$80,851	\$39,291
Ruiz, Jr., Israel	\$34,263	187	-	-	-	\$6,700	\$6,700	\$31,219	\$47,617
Rupnarain, Trevor K	\$67,602	279	-	\$75,350	-	\$20,000	\$20,252	\$137,865	\$5,724
Saffran, Dennis J	\$56,890	358	\$111	\$75,350	-	-	-	\$133,182	-
Sanchez, Cynthia M	-	-	-	-	-	-	-	-	-
Sanders, Jr., James J	\$49,685	424	-	\$60,152	-	-	-	\$109,242	\$5,208
Sansivieri, Linda	\$29,480	202	-	\$67,336	-	-	-	\$96,739	\$7,783
Sauer, Larry M	\$22,366	232	-	\$62,436	-	\$45,000	\$40,000	\$87,848	\$9,592
Saunders, Shirley	\$32,527	411	-	\$75,350	-	-	-	\$110,042	\$1,743
Saunders, William J	\$19,753	241	-	\$42,075	\$476	\$11,400	\$11,400	\$62,672	-
Schulman, Lynn C	\$34,993	220	-	\$74,920	\$6,850	-	-	\$101,495	-
Schultheis, Magdalena U	\$17,140	171	-	\$38,088	\$504	\$15,000	\$15,000	\$53,582	\$5,500
Scissura, Carlo A	\$58,174	506	-	\$75,350	-	\$6,000	\$6,000	\$133,250	-
Seabrook, Larry B	\$40,381	213	-	\$83,186	-	-	-	\$124,003	\$41,374
Sears, Helen	\$72,300	401	\$447	\$117,394	-	-	-	\$187,516	\$2,867
Seeman, Craig A	\$10,212	187	\$86	\$31,632	-	\$1,200	-	\$43,332	-
Sementilli, Egidio J	\$31,742	185	-	\$83,805	-	\$1,900	-	\$114,016	\$21,530
Seminara, Joanne	\$143,439	713	\$1,958	\$150,700	-	\$36,000	\$36,000	\$296,434	\$1,058
Seminerio, John	\$72,540	312	\$1,599	\$74,350	-	\$25,000	\$25,000	\$148,287	\$9,951
Serrano, Jose	\$75,415	288	-	\$75,160	-	-	-	\$138,477	-
Sharpe, Wellington	\$21,630	186	\$1,105	-	-	\$12,000	-	\$33,732	\$1,554
Shepard, Joyce P	\$39,064	203	\$288	\$55,100	\$3,198	\$10,000	\$10,000	\$92,388	\$36
Sica, Philip T	\$6,078	72	\$289	\$14,632	-	\$4,000	\$4,000	\$20,996	-
Simon, Lew M	\$30,780	215	\$2,000	\$74,750	-	-	-	\$96,417	\$15,020
Singer, Pat	\$22,768	194	-	\$61,324	-	-	-	\$78,115	\$825
Singh, Inderjit	\$18,875	118	-	-	-	\$5,307	-	\$29,159	\$20,259
Smith, Larry	\$17,160	178	-	-	-	\$28,000	\$8,000	\$27,722	\$33,075
Snyder, Gary D	\$5,095	67	-	\$19,124	-	-	-	\$1,322	-

Candidate	Net Contributions	Number of Contributors	Misc. Receipts	Public Funds Payments	Public Funds Returned	Loans Received	Loans Paid\ Forgiven	Net Expenditures	Outstanding Liabilities
City Council									
Spalter, Laura	\$45,745	343	-	\$75,350	-	\$1,000	\$1,000	\$120,038	-
Spencer, Tony	\$22,014	180	-	\$50,782	-	-	-	\$20,872	\$11,082
Spirgel, Samuel C	\$36,546	313	-	\$97,454	\$584	\$5,000	\$5,000	\$133,101	\$25
Stavitsky, Inna	\$24,808	441	\$60	\$53,384	-	\$7,500	\$7,500	\$71,730	\$6,759
Stewart, Kendall B	\$56,075	450	-	\$75,350	-	\$20,000	\$20,000	\$132,036	\$46,071
Taitt, Samuel A	\$30,729	447	-	\$57,694	-	\$4,000	\$4,000	\$84,394	\$7,785
Taliaferro, Phyllis	-	-	-	-	-	-	-	-	-
Taveras, Germania	\$63,176	1,004	-	-	-	\$4,500	-	\$87,553	\$21,249
Thakral, Jairam D	\$46,128	282	\$1,749	\$75,064	-	\$25,000	\$20,750	\$129,172	\$340
Tiraco, Joseph E	\$1,573	9	-	-	-	\$500	-	\$1,760	\$699
Toney, Vaughan	\$36,365	569	-	\$75,350	-	-	-	\$113,563	\$7,043
Toppin, Roger N	\$200	1	\$20	-	-	-	-	-	-
Torres, Mario A	\$118,726	422	\$3,563	\$75,350	-	-	-	\$194,860	\$20,839
Vallone, Jr., Peter F	\$135,135	405	\$699	\$114,910	-	-	-	\$256,280	\$773
Van Bramer, James G	\$66,879	469	-	\$133,146	\$32,888	-	-	\$167,137	-
Vann, Albert	\$85,504	469	\$3,372	\$75,200	\$10,000	\$5,000	-	\$153,495	\$421
Vargas, Ruben D	\$11,705	127	-	-	-	\$5,600	-	\$17,201	\$4,650
Vassos, Sandra	\$101,305	208	-	\$68,234	-	-	-	\$99,275	\$1,316
Vernet, Jean D	\$57,926	423	-	\$70,664	-	\$2,500	-	\$125,634	\$2,459
Viest, Nicholas D	\$28,911	197	-	\$58,488	-	\$13,800	\$13,800	\$79,160	-
Villaverde, Sergio	\$11,965	104	-	-	-	-	-	\$7,888	-
Vogel, Mark H	\$20,123	221	\$65	\$50,112	\$1,173	-	-	\$69,193	-
Wai, Sidique A	\$24,015	261	\$62,221	\$62,184	-	\$6,100	\$6,100	\$86,795	\$22,275
Walker, Willie	\$7,307	110	-	-	-	\$501	\$500	\$8,510	\$15,830
Walsh, Ryan J	\$7,925	101	-	-	-	-	-	\$7,666	\$22,527
Wasserman, Abraham E	\$12,060	178	-	\$41,656	-	-	-	\$53,310	\$7,660
Wein, Joseph Funicell	\$21,515	160	-	\$61,260	\$1,752	\$2,500	-	\$47,119	\$669
Weir, Elias J	\$1,885	10	-	-	-	-	-	\$1,755	-



Candidate	Net Contributions	Number of Contributors	Misc. Receipts	Public Funds Payments	Public Funds Returned	Loans Received	Loans Paid\ Forgiven	Net Expenditures	Outstanding Liabilities
City Council									
Weprin, David I	\$123,955	524	\$1,049	\$145,850	-	-	-	\$271,858	-
Williams, Charles	\$11,705	178	-	\$35,808	-	\$7,000	\$7,000	\$43,541	\$255
Williams, Peter M	\$63,470	241	-	\$75,350	-	-	-	\$100,749	-
Wilson, Jay R	\$5,665	59	-	-	-	-	-	\$4,580	-
Wilson, John H	\$10,795	122	-	-	-	\$2,679	-	\$11,406	\$10,380
Wooten, Donald T	\$10,848	156	-	-	-	-	-	\$15,898	-
Yassky, David A	\$86,289	397	-	\$150,700	-	-	-	\$224,857	\$779
Zapiti, Mike	\$45,230	909	-	-	-	\$24,450	-	\$69,933	\$40
Zett, Lori M	\$35	2	-	-	-	-	-	-	-
Total	\$11,491,068	67,631	\$266,605	\$13,768,870	\$890,316	\$1,187,278	\$765,997	\$23,948,673	\$2,171,490
Total	\$54,721,640	139,355	\$4,826,142	\$41,545,428	\$4,862,271	\$3,731,067	\$2,799,583	\$90,752,661	\$3,146,791



40 Rector Street, 7th Floor, New York, NY 10006 tel. 212.306.7100 fax 212.306.7143 www.cfb.nyc.ny.us info@cfb.nyc.ny.us

Click here to return to main menu

An Election Transformed The New York City Campaign Finance Board 2001 Post Election Report

Notes to Appendices and Data

All appendices cover only candidates for the 2001 citywide elections. Data in both the report and appendices are cumulative for all committees for a given campaign. All data for Campaign Finance Program participants in the report and in all appendices are from the New York City Campaign Finance Board's Campaign Finance Information System ("CFIS"), as of April 30, 2002. Prior to that date, the CFB made efforts to have campaigns provide missing submissions and correct apparent reporting errors that were not corrected during the election cycle. Notwithstanding those efforts, CFIS is subject to change as a result of ongoing audits and additional amendments to filings received from campaigns. Figures are based on information as it is reported to the CFB by the campaigns and may not reflect conclusions about the data reached during the audit and enforcement process. Current data, as well as the CFB's searchable database, can be viewed on the CFB's home page, which is located at http://www.cfb.nyc.ny.us. Clicking on the above link or clicking on the CFB logo at the top of each appendix page will access the CFB home page.

Data for non-participants are based upon State Board of Elections (State BOE) financial disclosure statements required under state law to be submitted to the Board of Elections in the City of New York (City BOE) and obtained by the CFB as of April 30, 2002. Non-participant filings are not audited by the CFB, and the CFB has no capacity to verify the accuracy or completeness of these filings. Data for non-participants are included only for the purposes of making general comparisons. Data for non-participants may not be comparable to participants' data for the following reasons:

- The CFB was unable to obtain all non-participants' disclosure statements and/or was unable to verify the completeness of filings that were obtained. In some cases, non-participants may have failed to file with the City BOE. In other instances, the filings may contain information relating to a previous election.
- The manner in which non-participants submit amended disclosure statements to the City BOE is different from CFB protocols for amendment and resubmission of data.
- Non-participants filing with the City BOE may have used various versions of disclosure forms issued by the State BOE.

Vote totals and party information for all candidates are as provided by the City BOE.

Where noted in the report, data for previous election cycles may be adjusted for inflation.

Appendix A: Campaign Finance Program Participants in the 2001 Elections

Appendix A presents an alphabetical list of participants by office sought for the 2001 election. An asterisk (*) indicates that the participant was on the ballot in either the primary or general elections. A plus (+) sign indicates the candidate was an incumbent in the office sought.

Appendix B: Totals for Candidates Appearing on the Primary Election Ballot

This appendix includes data for both participants and non-participants through the first post-primary filing. Because of the rescheduled primary, the 10-day-post primary disclosure statement was due to both the City BOE and the CFB on October 5, 2001, covering financial activity through October 1, 2001. In many cases, this statement includes primary day expenditures originally incurred on September 11th that were recreated by the candidates on September 25th, the date of the rescheduled primary. The report does not necessarily reflect expenditures attributable only to the primary election. In the case of some of the mayoral and public advocate candidates, it includes expenditures for the runoff elections. The appendix shows the candidate's name, Program participation status, net contributions, net expenditures, net public funds received for the primary (including returned funds) for participants, and votes received in the primary election. Candidates are grouped by the party for which they appeared on the primary ballot. Candidates participating in more than one primary appear accordingly, although contribution, expenditure, and public funds data are cumulative for all primary activity. Incumbents are noted with an asterisk (*), and candidates who qualified to receive public funds at a bonus matching rate are noted with a pound sign (#). A plus sign (+) indicates that the campaign filed its disclosure statements for the primary period as a small campaign, certifying minimal activity. N/A denotes no filing from the candidate or that the column does not apply. Specific information about the data is indicated by "Notes," listed at the bottom of the appendix.

For participants:

Net contributions includes itemized and unitemized monetary contributions, in-kind contributions, transfers received from a party or constituted committee ("Type 1"), and outstanding advances, less refunds and forgiven loans through the last primary disclosure statement submitted. Net contributions does not include any surplus funds from previous elections; transfers from non-covered committees which are reported as lump sum amounts ("Type 2"); any loans that are deemed contributions because they are outstanding after the last election, taken out after the election, or paid back by a third party; or any bills that are deemed contributions because they are outstanding for more than 90 days, paid back by a third party, or forgiven.

Net expenditures includes itemized and unitemized expenditure payments, in-kind contributions, transfers to a party or constituted committee, advances, and outstanding bills as of the last primary disclosure statement submitted, less expenditure refunds.

CFB payments consists of funds disbursed for the primary election, less returned funds.

For non-participants:

Totals represent cumulative contributions and spending through the last primary disclosure statement obtained from the City BOE.

A non-participant carries note 2 only when the CFB was unable to obtain any City BOE filings for that candidate.

Appendix C: Totals for Candidates Appearing on the General Election Ballot

This appendix includes data for both participants and non-participants through the January 15, 2002 periodic disclosure statement, which is the last for the 2001 election cycle. It shows the candidate's name, party line(s), participation status, cumulative net contributions, cumulative net expenditures, cumulative public funds payments (for participants), and votes received in the general election. Incumbents are noted with an asterisk (*), and candidates who qualified to receive public funds at a bonus matching rate in the general election are noted with a pound sign (#). A plus sign (+) indic ates the campaign filed all its disclosure statements as a small campaign, certifying minimal activity. N/A denotes no filing from the candidate or that the column does not apply. Specific information about the data is indicated by "Notes," which are listed at the bottom of the appendix.

For participants:

Net contributions includes itemized and unitemized monetary contributions, in-kind contributions, transfers received from a party or constituted committee ("Type 1"), and outstanding advances, less refunds and forgiven loans for the entire election cycle. Net contributions does not include any surplus funds from previous elections; transfers from non-covered committees which are reported as lump sum amounts ("Type 2"); any loans that are deemed contributions because they are outstanding after the last election, taken out after the election, or paid back by a third party; or any bills that are deemed contributions because they are outstanding for more than 90 days, paid back by a third party, or forgiven.

Net expenditures includes itemized and unitemized expenditure payments, in-kind contributions, transfers to a party or constituted committee, advances, and outstanding bills as of the last disclosure statement submitted, less expenditure refunds.

CFB payments consists of public funds disbursed for the primary, runoff, and general elections.

For non-participants:

Totals represent cumulative contributions and spending through the last disclosure statement obtained from the City BOE.

A non-participant carries note 2 only when the CFB was unable to obtain any City BOE filings for that candidate.

Appendix D: Contributions and Other Receipts (participants only)

This appendix gives a detailed breakdown of participants' contributions and other receipts and totals by office.

Itemized contributions includes itemized monetary and in-kind contributions, transfers received from a party or constituted committee, and outstanding advances, less forgiven loans.

Unitemized contributions includes contributions of \$99 or less that campaigns are not required to report by contributor.

Refunds represents contributions refunded by the campaign.

Total contributions is the sum of itemized and unitemized contributions, less refunds.

Other receipts shows total income derived from sources other than contributions or loans, such as interest and proceeds from sales or leases, but does not include public funds payments.

Funds from prior elections shows each campaign's reported opening balance on its first disclosure statement filed for the 2001 election cycle.

Total represents the sum of total contributions, other receipts, and funds from past elections.

Appendix E: Contributions by Type of Contributor (participants only)

Appendix E shows itemized monetary and in-kind contributions and outstanding advances, less refunds and forgiven loans by type of contributor as reported by campaigns. Contributor types are *individuals*, including the candidate and the candidate's family; *corporations*, whose contributions Program participants were prohibited from accepting after December 31, 1998; *employee organizations*, including unions and guilds; *political committees*, including party committees, political action committees, and candidate committees; *partnerships; other organizations*, denoting entities that campaigns did not assign to one of the preceding categories; and *unknown*, denoting contributions reported without any classification (by manual filers). The data as reported

may not reflect audit findings of misreporting by campaigns. This appendix does not include surplus funds from previous elections; transfers from non-covered committees; loans that are deemed contributions because they are outstanding after the last election or paid back by a third party; or bills that are deemed contributions because they are outstanding for more than 90 days, paid back by a third party, or forgiven.

Appendix F: Loans (participants only)

This appendix shows total loans made and the number of lenders to a participating campaign. Advances to a campaign are reported separately from loans and are not accounted for in this appendix.

Number of lenders identifies the number of individuals or other entities that made loans to the campaign.

Total loans represents the total dollar amount of loans received.

Aggregate amount outstanding is the total loans, less any principal and interest repayments and loans forgiven by the lender. Negative aggregate outstanding amounts can result from the extent to which accrual of interest causes loan repayments to exceed the original loan amounts.

Appendix G: Candidate Payments Summary (participants only)

This appendix lists public funds disbursed to participating candidates in the primary, runoff, and general elections, and totals by candidate, office, and election type. It does not include funds returned to the CFB. Amounts may reflect withholdings from public funds in lieu of penalty payments made by a campaign.

Appendix H: Candidates' Financial Summary (participants only)

This appendix summarizes contributions, expenditures, public funds payments, and other campaign activity. It provides totals by office for all participants who appeared on the primary or general election ballot.

Net contributions includes itemized and unitemized monetary contributions, in-kind contributions, transfers received from a party or constituted committee ("Type 1"), and outstanding advances, less refunds and forgiven loans. Net contributions do not include any surplus funds from previous elections; transfers from non-covered committees which are reported as lump sum amounts ("Type 2"); any loans that are deemed contributions because they are outstanding after the last election, taken out after the election, or paid back by a third party; or any bills that are deemed contributions because they are outstanding for more than 90 days, paid back by a third party, or forgiven.

Number of contributors is the number of distinct individuals and other entities that have made itemized contributions to the campaign.

Other receipts is the total income derived from sources other than contributions, loans, or public funds payments, such as interest and proceeds from sales or leases. It also includes any transfer from a committee solely supporting the same candidate that is not taking part in this election.

Public funds payments lists funds disbursed to candidates for the primary, runoff, and general elections.

Public funds returned is the total amount of public funds returned, not including penalty payments.

Loans received is the total dollar amount of loans received.

Loans paid includes all payments of loan principal and interest and any loans forgiven.

Net expenditures (except outstanding) is the total itemized and unitemized expenditure payments, in-kind contributions, transfers to a party or constituted committee, and advances, less expenditure refunds.

Outstanding bills consists of the outstanding bills reported on the last disclosure statement filed.